

## **REPUBLIC OF KENYA**

## STATISTICAL ANNEX

## to the

# **BUDGET SPEECH**

for

# THE FISCAL YEAR

# 2011/2012

PRINTED BY THE GOVERNMENT PRINTER, NAIROBI

Published by the Office of the Deputy Prime Minister and Ministry of Finance.

#### PREFACE

The **Statistical Annex to the Budget Speech** published by the Office of the Deputy Prime Minister and Ministry of Finance contains data covering long historical series of years on main economic indicators and Government Budget and Debt structure. The publication is designed to serve as a convenient reference for statistical information related to the budget.

The **Statistical Annex** includes a selection of data from various publications collated into a single budget document to enable one get a complete time series of data for the budget. The main data source is Economic Survey, complemented, where necessary, by other appropriate sources. The 2011/12 edition of the Statistical Annex therefore contains tabulated set of information that is useful for analytic work.

#### **Suggestions and Comments**

Users of the **Statistical Annex** are urged to make their data needs known for consideration in planning future editions. Also suggestions and comments at improving the coverage and presentation of data should be sent to the Permanent Secretary, Office of the Deputy Prime Minister and Ministry of Finance, P.O Box 30007–00100, GPO, Nairobi, or email to: psfinance@treasury.go.ke

Justus Nyamunga Director, Economic Affairs <u>Office of the Deputy Prime Minister & Ministry of Finance</u>

### TABLE OF CONTENTS

PREFACE	3
Table 1: Summary of Key Macro-Economic indicators	5
Table 2: Selected Economic Indicators, 2007-2011	6
Table 3A: Government Budget and Debt Structure	7
Table 3B: Government Budget and Debt Structure	8
Table 3C: Public and Publicly Guaranteed Debt Stock and Debt Service	9
Table 4A: Balance of Trade	10
Table 4B: Composition of Merchandise Trade (Ksh. million)	10
Chart 1: Treasury Bill Rates	11
Chart 2: Growth in Money Supply and Overall Month on Month Inflation	11
Chart 3A: Composition of Government Revenue	12
Chart 3B: Composition of Ordinary Revenue for 2010/2011	12
Chart 4A: Government Expenditure (2005/06-2010/11)	13
Chart 4B: Composition of Government Expenditure in fiscal year 2010/2011	13
Chart 5: Gross Fixed Capital Formation and GDP Growth	14
Chart 6: Government Domestic Debt	14
Chart 7: External Disbursed Outstanding Debt	15
Chart 8: Debt Service as a Percentage of Revenue	15
Chart 9: NSE 20 Share Index	16
Chart 10: Foreign Exchange Reserves	16
Chart 11: Composition of Imports 2010 by Broad Economic Activity	17
Chart 12: Composition of Exports 2010 by Broad Economic Activity	17

Table 1: Summary of Key Macro-Economic indicators	
---	--

1,131,783 1,055,658 2.9 34,090 114,636 10.1	1,274,328 1,109,541 5.1 37,284 155,139	1,415,724 1,175,133 5.9 40,292	1,622,434 1,249,470 6.3 44,894	1,833,511 1,336,848 7.0	2,111,173	2,365,453 1,393,174	2,551,167
1,055,658 2.9 34,090 114,636	1,109,541 5.1 37,284 155,139	1,175,133 5.9 40,292	1,249,470 6.3	1,336,848	1,357,277		
2.9 34,090 114,636	5.1 37,284 155,139	5.9 40,292	6.3			1,393,174	
34,090 114,636	37,284 155,139	40,292		7.0			1,470,517
114,636	155,139			40.400	1.5	2.6	5.6
		189,993	239,720	49,128 255,436	55,255 337,584	60,223 313,732	63,184 310,059
	12.2	13.4	14.8	13.9	16.0	13.3	12.2
179,254 15.8	207,196 16.3	264,728 18.7	309,592 19.1	355,090 19.4	409,597 19.4	452,549 19.1	508,453 19.9
33.2	34.2	35.1	36.1	37.2	38.3	38.6	39.8
3.1							3.1
6.7	6.1	5.9	5.1	7.1	6.3	6.2	6.3
0.0	11.9	0.0	6.4	13	16.3	9.4	4.0
							(1.4
				8.8	8.5	6.8	2.6
13.7	12.7	13.7	13.9	13.0	14.4	14.1	13.7
							1,271,638
							21.61
							1,188,400
269,992	340,269	372,000	429,803	518,690	660,204	750,748	910,622
270,905	304,707	331,321	388,524	457,669	521,685	579,264	717,018
282,187	303,373	382,818	419,570	534,842	595,719	725,201	917,459
-11,282 -1.0	1,334 0.1	-51,497 -3.6	-31,046 -1.9	-77,173 -4.2	-74,035 -3.5	-145,937 -6.2	-200,44 -7.9
004.044	204 557	142.002	501 482	005 110	770.054	700.007	047.000
							947,382 385,666
							300,172
11,100	-10,433	-19,064	-36,803	-69,476	-136,598	-129,239	-199,23
1.0	-0.8	-1.3	-2.3	-3.8	-6.5	-5.5	-7.
31,384	3,076	21,161	44,446	63,250	-33,161	75,180	12,22
							1,229,406 44.5
							569.138
36.8	32.3	28.4	25.0	20.5	19.8	22.0	20.6
252,315	251,084	277,701	277,701	333,302	338,753	448,637	613,085
21.0	18.7	18.3	16.1	16.9	15.1	18.2	22.2
1.000	1.50	1.00/	1.00/	1.00/	1.000	1.00(	
							1.19 4.29
							4.27
15.9%	13.2%	11.9%	12.8%	13.1%	12.8%	12.1%	16.4%
	33.2 3.1 6.7 9.8 (8.4) 1.5 13.7 453,350 11.66 403,667 133,675 269,992 270,905 282,187 -11,282 -1.0 281,844 136,709 97,865 11,100 1.0 31,384 695,208 57.8 442,893 36,8 252,315 21.0 1.9% 4.8% 9.1% 15.9%	33.2 34.2 3.1 3.0 6.7 6.1 9.8 11.8 (8.4) (3.5) 1.5 8.3 13.7 12.7 453,350 513,160 11.66 13.19 403,667 471,305 269,992 340,269 270,905 304,707 282,187 303,373 -11,282 1,334 -1.0 0.1 281,844 364,557 136,709 159,048 97,865 118,196 11,100 -10,433 1.0 -0.8 31,384 3,076 11,84 3,076 11,00 -10,433 1.0 -0.8 31,384 3,076 695,208 749,838 57.8 55.7 442,893 434,453 36.8 32.3 252,315 251,084 21.0 18.7 1.9% 1.5% 4.8% 3.6% 9.1% 8.1% 1.9% 1.5%	33.2         34.2         35.1           3.1         3.0         2.6           6.7         6.1         5.9           9.8         11.8         9.9           (8.4)         (3.5)         (1.7)           1.5         8.3         8.1           13.7         12.7         13.7           453,350         513,160         560,010           11.66         13.19         9.13           403,667         471,305         494,161           133,675         131,036         122,161           289,992         340,269         372,000           270,905         304,707         331,321           282,187         303,373         382,818           -11,282         1,334         -51,497           -1.0         0.1         -3.6           281,844         364,557         443,093           136,709         159,048         209,918           97,865         118,196         142,539           11,100         -10,433         -19,064           1.0         -0.8         -1.3           31,384         3,076         21,161           695,208         749,838         789,076 <td>33.2         34.2         35.1         36.1           3.1         3.0         2.6         2.8           6.7         6.1         5.9         5.1           9.8         11.8         9.9         6.4           (8.4)         (3.5)         (1.7)         (0.6)           1.5         8.3         8.1         5.8           13.7         12.7         13.7         13.9           453,350         513,160         560,010         659,590           11.66         13.19         9.13         17.78           403,667         471,305         494,161         567,617           133,675         131,036         122,161         137,815           269,992         340,269         372,000         429,803           270,905         304,707         331,321         388,524           282,187         303,373         382,818         419,570           -11,282         1,334         -51,497         -31,046           -1.0         0.1         -3.6         -1.9           281,844         364,557         443,093         521,483           136,709         159,048         209,918         228,181</td> <td>33.2         34.2         35.1         36.1         37.2           3.1         3.0         2.6         2.8         3.0           6.7         6.1         5.9         5.1         7.1           9.8         11.8         9.9         6.4         4.3           (8.4)         (3.5)         (1.7)         (0.6)         4.5           1.5         8.3         8.1         5.8         8.8           13.7         12.7         13.7         13.9         13.0           453,350         513,160         560,010         659,590         797,540           11.66         13.19         9.13         17.78         20.91           403,667         471,305         494,161         567,617         656.133           133,675         131,036         122,161         137,443         269,992           240,269         372,000         429,803         518,690           270,905         304,707         331,321         388,524         457,669           282,187         303,373         382,818         419,570         534,842           -11,282         1,334         -51,497         -31,046         -77,173           -1.0</td> <td>33.2         34.2         35.1         36.1         37.2         38.3           3.1         3.0         2.6         2.8         3.0         3.0           6.7         6.1         5.9         5.1         7.1         6.3           9.8         11.8         9.9         6.4         4.3         16.3           9.8         11.8         9.9         6.4         4.3         16.3           1.5         8.3         8.1         5.8         8.8         8.5           1.3.7         12.7         13.7         13.9         13.0         14.4           453,350         513,160         560,010         659,590         797,540         901,050           11.66         13.19         9.13         17.78         20.91         12.98           403,667         471,305         122,161         137,815         137,443         155,320           269,992         340,269         372,000         429,803         518,690         660,204           270,905         304,707         331,321         388,524         457,669         521,685           282,187         303,373         382,818         419,670         534,842         595,719</td> <td><math display="block">\begin{array}{ c c c c c c c c c c c c c c c c c c c</math></td>	33.2         34.2         35.1         36.1           3.1         3.0         2.6         2.8           6.7         6.1         5.9         5.1           9.8         11.8         9.9         6.4           (8.4)         (3.5)         (1.7)         (0.6)           1.5         8.3         8.1         5.8           13.7         12.7         13.7         13.9           453,350         513,160         560,010         659,590           11.66         13.19         9.13         17.78           403,667         471,305         494,161         567,617           133,675         131,036         122,161         137,815           269,992         340,269         372,000         429,803           270,905         304,707         331,321         388,524           282,187         303,373         382,818         419,570           -11,282         1,334         -51,497         -31,046           -1.0         0.1         -3.6         -1.9           281,844         364,557         443,093         521,483           136,709         159,048         209,918         228,181	33.2         34.2         35.1         36.1         37.2           3.1         3.0         2.6         2.8         3.0           6.7         6.1         5.9         5.1         7.1           9.8         11.8         9.9         6.4         4.3           (8.4)         (3.5)         (1.7)         (0.6)         4.5           1.5         8.3         8.1         5.8         8.8           13.7         12.7         13.7         13.9         13.0           453,350         513,160         560,010         659,590         797,540           11.66         13.19         9.13         17.78         20.91           403,667         471,305         494,161         567,617         656.133           133,675         131,036         122,161         137,443         269,992           240,269         372,000         429,803         518,690           270,905         304,707         331,321         388,524         457,669           282,187         303,373         382,818         419,570         534,842           -11,282         1,334         -51,497         -31,046         -77,173           -1.0	33.2         34.2         35.1         36.1         37.2         38.3           3.1         3.0         2.6         2.8         3.0         3.0           6.7         6.1         5.9         5.1         7.1         6.3           9.8         11.8         9.9         6.4         4.3         16.3           9.8         11.8         9.9         6.4         4.3         16.3           1.5         8.3         8.1         5.8         8.8         8.5           1.3.7         12.7         13.7         13.9         13.0         14.4           453,350         513,160         560,010         659,590         797,540         901,050           11.66         13.19         9.13         17.78         20.91         12.98           403,667         471,305         122,161         137,815         137,443         155,320           269,992         340,269         372,000         429,803         518,690         660,204           270,905         304,707         331,321         388,524         457,669         521,685           282,187         303,373         382,818         419,670         534,842         595,719	$\begin{array}{ c c c c c c c c c c c c c c c c c c c$

Mon.         Share         No.           Index         of           1966-100         Delas           2007         Jan         5,774         114,853           Feb         5,387         83,863           Mar         5,133         64,249           Mar         5,133         64,249           Mar         5,133         64,249           Mar         5,133         64,249           Mar         5,147         10,602           Jun         5,147         70,606           Jul         5,340         73,760           QCt         4,971         86,422           Nov         5,225         73,760           Dec         5,445         53,106           Mar         4,4713         69,754           Feb         5,072         74,615           Mar         4,843         60,050           Apr         5,356         75,256           Mar         4,843         60,050           Apr         5,361         143,942           Jul         4,843         36,052           May         5,176         71,959           Jun         5,186 <td< th=""><th></th><th></th><th>NAIRO</th><th>BI STOCK</th><th></th><th></th><th></th><th>MONEI</th><th>SUPPLY</th><th></th><th></th><th>91-DAY TREASURY</th><th></th><th></th><th></th><th>MEAN</th><th></th><th>EXCHANGE RVES</th><th></th></td<>			NAIRO	BI STOCK				MONEI	SUPPLY			91-DAY TREASURY				MEAN		EXCHANGE RVES	
Indexof1966-100Delai1966-100Delai2007Jan5.774114.853Feb5.38783.863Apr5.13364.249Apr5.14770.606Jun5.14770.606Jun5.14770.606Jun5.14770.606Jun5.14770.606Sep5.147140.762Cet4.97166.422Nov5.23573.780Cet4.97166.422Nov5.23573.780Pore5.07274.615Mar4.84360.038Apr5.33657.526May5.17671.959Jun5.16613.942Jun5.16613.942Jun5.18613.942Jun3.18166.060Cet3.38744.905Aug3.61937.310Feb2.47530.977Mar2.80535.232May2.80535.232May2.80535.232May2.80535.232May3.10331.697Sep3.00629.690Cet3.08426.430Nov3.19028.660Mar4.07348.742Aug4.63536.742Mar4.0334.694Mar4.2334.2918May3.56536.544Feb3.62930.687M			- HAIN	EXCHANG	E		M2			МЗ		BILL YIELD		INFLATION R	ATES	MARKET	THE OL		
Indexof1966-100Delai1966-100Delai2007Jan5.774114.853Feb5.38783.863Apr5.13364.249Apr5.14770.606Jun5.14770.606Jun5.14770.606Jun5.14770.606Jun5.14770.606Sep5.147140.762Cet4.97166.422Nov5.23573.780Cet4.97166.422Nov5.23573.780Pore5.07274.615Mar4.84360.038Apr5.33657.526May5.17671.959Jun5.16613.942Jun5.16613.942Jun5.18613.942Jun3.18166.060Cet3.38744.905Aug3.61937.310Feb2.47530.977Mar2.80535.232May2.80535.232May2.80535.232May2.80535.232May3.10331.697Sep3.00629.690Cet3.08426.430Nov3.19028.660Mar4.07348.742Aug4.63536.742Mar4.0334.694Mar4.2334.2918May3.56536.544Feb3.62930.687M												RATES				FOREIGN			
1966-100 Della           2007         Jan         5,774         114,853           2007         Jan         5,774         114,853           Mar         5,133         64,249           Mar         5,133         64,249           Mar         5,147         70,606           Jun         5,147         70,606           Jun         5,340         74,162           Aug         5,372         98,045           Sep         5,147         140,762           Oct         4,971         86,422           Nov         5,235         73,780           Oct         4,971         86,422           Nov         5,235         73,780           Quet         5,176         71,959           Jun         5,168         132,942           Jun         5,168         132,942           Jun         5,168         132,942           Jun         5,161         143,942           Jun         4,843         60,003           Oct         3,341         48,277           Jun         3,516         35,232           Mar         2,805         3,517           Nov <th>r. 1</th> <th>Non.</th> <th>Share</th> <th>No.</th> <th>Value of</th> <th></th> <th>Monthly</th> <th>Change</th> <th></th> <th>Monthly</th> <th>Change</th> <th>Nominal</th> <th>Real</th> <th>Month -on-</th> <th>Weighted</th> <th>EXCHANGE</th> <th>CBK Official</th> <th>Commercial</th> <th>Total</th>	r. 1	Non.	Share	No.	Value of		Monthly	Change		Monthly	Change	Nominal	Real	Month -on-	Weighted	EXCHANGE	CBK Official	Commercial	Total
1966-100 Della           2007         Jan         5,774         114,853           2007         Jan         5,774         114,853           Mar         5,133         64,249           Mar         5,133         64,249           Mar         5,147         70,606           Jun         5,147         70,606           Jun         5,340         74,162           Aug         5,372         98,045           Sep         5,147         140,762           Oct         4,971         86,422           Nov         5,235         73,780           Oct         4,971         86,422           Nov         5,235         73,780           Quet         5,176         71,959           Jun         5,168         132,942           Jun         5,168         132,942           Jun         5,168         132,942           Jun         5,161         143,942           Jun         4,843         60,003           Oct         3,341         48,277           Jun         3,516         35,232           Mar         2,805         3,517           Nov <th></th> <th></th> <th>Index</th> <th>of</th> <th>Shares</th> <th>M2</th> <th>Change</th> <th></th> <th>мз</th> <th>Change</th> <th>Yearly</th> <th>Interest</th> <th>Interest</th> <th>Month Overall Inflation</th> <th>CPI Index*</th> <th>RATES</th> <th>Official</th> <th>Banks</th> <th></th>			Index	of	Shares	M2	Change		мз	Change	Yearly	Interest	Interest	Month Overall Inflation	CPI Index*	RATES	Official	Banks	
2007         Jan         5,774         114,853           Feb         5,387         83,863           Mar         5,133         64,249           Apr         5,148         62,102           May         5,002         53,598           Jun         5,147         70,606           Jul         5,347         73,602           Jul         5,340         74,162           Aug         5,372         98,045           Sep         5,147         140,762           Oct         4,971         86,422           Nov         5,235         73,760           Dec         5,445         53,106           Z008         Jan         4,713         69,754           Feb         5,072         74,615           Mar         4,843         60,030           Apr         5,366         75,262           May         5,176         71,959           Jun         5,186         143,942           Jul         4,888         132,507           Aug         4,649         83,372           Sep         4,180         60,600           Oct         3,387         44,1907					(Shs. Mn.)	(Shs. Bn)		(%)	(Shs. Bn)		(%)	(%)	(%)	(%)	or rindox	(SHS/US\$)		(US\$ million)	
Feb         5.387         33.863           Mar         5.133         64.245           Apr         5.148         62.102           May         5.002         53.598           Jun         5.147         70,606           Jul         5.340         74,162           Aug         5.372         98,045           Sep         5.147         140,762           Oct         4.971         86,422           Nov         5.235         73,780           Dec         5.445         53,106           Mar         4.843         60,038           Apr         5.356         67,526           May         5.176         71,959           Jun         5,186         132,972           Aug         4,649         83,372           Aug         4,180         66,060           Oct         3,387         44,190           Nov         3,341         48,277           Dec         3,521         29,302           May         2,475         30,977           Mar         2,803         35,328           Apr         2,803         3,5232           Jun <t3< td=""><td></td><td></td><td></td><td></td><td>(,</td><td>(,</td><td>()</td><td>(14)</td><td>(</td><td>()</td><td>(10)</td><td>(14)</td><td>(10)</td><td>(</td><td></td><td>(0</td><td></td><td>(</td><td></td></t3<>					(,	(,	()	(14)	(	()	(10)	(14)	(10)	(		(0		(	
Feb         5.387         33.863           Mar         5.133         64.245           Apr         5.148         62.102           May         5.002         53.598           Jun         5.147         70,606           Jul         5.340         74,162           Aug         5.372         98,045           Sep         5.147         140,762           Oct         4.971         86,422           Nov         5.235         73,780           Dec         5.445         53,106           Mar         4.843         60,038           Apr         5.356         67,526           May         5.176         71,959           Jun         5,186         132,972           Aug         4,649         83,372           Aug         4,180         66,060           Oct         3,387         44,190           Nov         3,341         48,277           Dec         3,521         29,302           May         2,475         30,977           Mar         2,803         35,328           Apr         2,803         3,5232           Jun <t3< td=""><td>2007</td><td>lan</td><td>5 774</td><td>11/ 853</td><td>10,483</td><td>557.01</td><td>0.6</td><td>16.6</td><td>662.24</td><td>0.4</td><td>17.8</td><td>6.0</td><td>-3.7</td><td>9.7</td><td>220.7</td><td>69.9</td><td>2,498</td><td>829</td><td>3,3</td></t3<>	2007	lan	5 774	11/ 853	10,483	557.01	0.6	16.6	662.24	0.4	17.8	6.0	-3.7	9.7	220.7	69.9	2,498	829	3,3
Mar         5,133         64,249           Apr         5,148         62,102           May         5,002         53,598           Jun         5,147         70,606           Jul         5,340         74,162           Aug         5,372         98,045           Sep         5,147         140,762           Oct         4,971         86,322           Dec         5,335         73,760           Dec         5,354         53,106           Mar         4,843         60,038           Apr         5,356         67,526           May         5,176         71,959           Jun         5,186         143,942           Jul         4,868         132,507           Aug         4,610         66,060           Oct         3,387         44,190           Nov         3,341         48,277           Dec         3,521         29,302           Sep         4,180         66,060           Oct         3,387         44,190           Nov         3,341         48,277           Dec         3,521         29,302           May <t< td=""><td></td><td></td><td>-</td><td></td><td></td><td></td><td></td><td></td><td></td><td></td><td></td><td></td><td></td><td></td><td></td><td></td><td></td><td></td><td></td></t<>			-																
Apr         5,148         62,102           May         5,002         53,598           Jun         5,147         70,606           Jul         5,340         74,162           Aug         5,372         98,045           Sep         5,147         140,762           Oct         4,971         86,322           Nov         5,235         73,780           Dec         5,445         53,106           Mar         4,843         60,038           Apr         5,336         67,526           May         5,176         71,959           Jun         5,186         143,942           Jul         4,868         132,507           Apr         5,336         67,526           May         5,176         71,959           Jun         5,186         143,942           Jul         4,868         132,507           Age         3,341         48,277           Dec         3,521         29,302           Qug         4,180         66,060           Oct         3,387         44,907           May         2,285         3,523           May         <			-		7,764	560.63		15.8	665.98			6.2	-0.6	6.8		69.6	2,501	880	3,3
May         5.002         53,598           Jun         5,147         70,606           Jul         5,340         74,162           Aug         5,372         98,045           Sep         5,147         140,762           Oct         4,971         86,422           Nov         5,235         73,780           Oct         4,971         86,422           Nov         5,235         73,780           Oct         4,4713         69,754           Feb         5,072         74,615           Mar         4,843         60,038           Apr         5,336         67,526           May         5,176         71,959           Jun         5,186         143,942           Jul         4,868         132,507           Aug         4,180         66,060           Oct         3,341         48,277           Dec         3,521         29,302           May         2,480         37,3730           Gott         3,814         48,277           Dec         3,521         29,302           May         2,863         32,343           Jun	M	/lar	5,133	64,249	6,985	576.28	2.8	17.0	684.97	2.9	17.8	6.3	0.4	5.9	225.3	69.3	2,590	980	3,
Jun         5,147         70,606           Jui         5,340         74,162           Aug         5,372         98,045           Sep         5,147         140,762           Oct         4,971         86,422           Nov         5,235         73,780           Cott         4,971         86,422           Nov         5,235         73,780           Cott         4,4713         69,754           Feb         5,072         74,615           Mar         4,843         60,038           Apr         5,336         57,526           May         5,176         71,959           Jun         5,186         143,942           Jui         4,868         132,507           Aug         4,649         83,372           Sep         4,180         66,060           Oct         3,871         44,192           Nov         3,341         48,277           Dec         3,521         29,302           Way         2,805         35,232           Aug         3,103         31,697           Mar         2,805         35,232           Aug	1	Apr	5,148	62,102	4,342	581.90	1.0	14.3	690.44	0.8	15.0	6.7	1.0	5.7	222.6	68.6	2,684	1,033	3,
Jul         5.340         74,162           Aug         5.372         98,045           Sep         5,147         140,762           Oct         4,971         86,422           Nov         5.255         73,760           Dec         5,445         53,100           2008         Jan         4,713         69,754           Feb         5,072         74,615           Mar         4,843         60,038           Apr         5,336         57,526           May         5,176         71,959           Jun         5,186         143,942           Jul         4,868         132,507           Aug         4,649         83,372           Sep         4,180         66,060           Oct         3,387         44,190           Nov         3,341         48,27           Dec         3,521         29,302           2009         Jan         3,199         37,310           Feb         2,475         30,977           Mar         2,805         32,343           Jun         3,295         41,676           Jul         3,293         31,103 <td>P</td> <td>/lay</td> <td>5,002</td> <td>53,598</td> <td>6,225</td> <td>586.14</td> <td>0.7</td> <td>14.7</td> <td>701.52</td> <td>1.6</td> <td>17.3</td> <td>6.8</td> <td>0.5</td> <td>6.3</td> <td>221.8</td> <td>67.2</td> <td>2,683</td> <td>1,037</td> <td>3,</td>	P	/lay	5,002	53,598	6,225	586.14	0.7	14.7	701.52	1.6	17.3	6.8	0.5	6.3	221.8	67.2	2,683	1,037	3,
Jul         5.340         74,162           Aug         5.372         98,045           Sep         5,147         140,762           Oct         4,971         86,422           Nov         5.255         73,760           Dec         5,445         53,100           2008         Jan         4,713         69,754           Feb         5,072         74,615           Mar         4,843         60,038           Apr         5,336         57,526           May         5,176         71,959           Jun         5,186         143,942           Jul         4,868         132,507           Aug         4,649         83,372           Sep         4,180         66,060           Oct         3,387         44,190           Nov         3,341         48,27           Dec         3,521         29,302           2009         Jan         3,199         37,310           Feb         2,475         30,977           Mar         2,805         32,343           Jun         3,295         41,676           Jul         3,293         31,103 <td></td> <td>Jun</td> <td>5.147</td> <td>70,606</td> <td>6,079</td> <td>605.55</td> <td>3.3</td> <td>16.0</td> <td>719.81</td> <td>2.6</td> <td>18.9</td> <td>6.5</td> <td>-4.6</td> <td>11.1</td> <td>224.9</td> <td>66.6</td> <td>2,723</td> <td>1,044</td> <td>3,</td>		Jun	5.147	70,606	6,079	605.55	3.3	16.0	719.81	2.6	18.9	6.5	-4.6	11.1	224.9	66.6	2,723	1,044	3,
Aug         5.372         98.045           Sep         5.147         140.762           Oct         4.971         86.422           Nov         5.235         73.760           Dec         5.445         53.106           Jan         4.713         69.754           Feb         5.072         74.615           Mar         4.843         60.038           Apr         5.336         67.526           May         5.176         71.959           Jun         5.186         143.942           Jul         4.868         132.507           Aug         4.649         83.372           Sep         4.180         66.060           Oct         3.341         48.277           Dec         3.521         29.302           2009         Jan         3.199         37.310           Feb         2.475         30.977           Mar         2.805         35.328           Apr         2.800         37.732           Jul         3.233         31.99           Jun         3.295         41.676           Jun         3.295         32.343 <t< td=""><td></td><td>lul.</td><td></td><td></td><td>6,442</td><td>612.68</td><td></td><td>15.1</td><td>723.32</td><td></td><td></td><td>6.5</td><td>-7.1</td><td>13.6</td><td></td><td>67.1</td><td>2,805</td><td>1,065</td><td>3,</td></t<>		lul.			6,442	612.68		15.1	723.32			6.5	-7.1	13.6		67.1	2,805	1,065	3,
Sep         5.147         140,762           Oct         4,971         86,422           Nov         5,235         73,780           Dec         5,445         53,106           2008         Jan         4,713         69,754           Mar         4,843         60,038         Apr           Apr         5,336         67,526           May         5,176         71,959           Jun         5,186         143,942           Juli         4,868         132,507           Aug         4,649         83,372           Sep         4,100         60,060           Oct         3,387         44,190           Nov         3,341         48,277           Dec         3,521         29,302           2009         Jan         3,199         37,310           Feb         2,475         30,977           Mar         2,805         35,328           Apr         2,805         32,343           Juli         3,293         41,676           Juli         3,293         31,697           May         2,825         32,343           Juli         3,273     <			-																
Oct         4.971         96,422           Nov         5,235         73,780           Dec         5,445         53,106           2008         Jan         4,713         69,754           Feb         5,072         74,615           Mar         4,843         60,038           Apr         5,336         67,526           May         5,176         71,959           Jun         5,186         143,942           Jul         4,868         132,507           Aug         4,649         83,372           Sep         4,180         66,060           Oct         3,387         44,190           Nev         3,341         48,277           Oct         3,341         48,277           May         2,805         35,328           Apr         2,805         32,343           Jun         3,295         41,679           May         2,853         32,433           Jun         3,295         41,926           Aug         3,103         31,697           Gec         3,247         28,168           Dec         3,247         28,168 <t< td=""><td></td><td></td><td>-,</td><td></td><td>9,251</td><td>629.05</td><td></td><td>18.4</td><td>741.10</td><td></td><td></td><td>7.3</td><td>-5.1</td><td>12.4</td><td></td><td>67.0</td><td>2,779</td><td>1,092</td><td>3,</td></t<>			-,		9,251	629.05		18.4	741.10			7.3	-5.1	12.4		67.0	2,779	1,092	3,
Nov         5.235         73,780           Dec         5.445         53,106           2008         Jan         4,713         69,754           Feb         5.072         74,615           Mar         4,843         60,038           Apr         5,366         67,526           May         5,176         71,959           Jun         5,186         132,507           Aug         4,649         83,372           Sep         4,180         66,060           Oct         3,387         44,190           Nov         3,341         48,277           Dec         3,521         29,302           2009         Jan         3,199         37,310           Feb         2,475         30,977           Mar         2,860         37,722           Jul         3,295         41,676           Jul         3,295         41,676           Jul         3,295         41,679           Jul         3,295         41,679           Jul         3,295         41,679           Jul         3,295         41,679           Jul         3,295         3,247	5	Bep	5,147	140,762	9,902	631.14	0.3	17.4	743.99	0.4	17.7	7.4	-4.3	11.7	228.2	67.0	2,820	1,050	3,8
Dec         5,445         53,106           2008         Jan         4,713         69,754           Feb         5,072         74,615           Mar         4,843         60,038           Apr         5,336         57,526           May         5,176         71,959           Jun         5,186         143,942           Jul         4,868         132,607           Aug         4,649         83,372           Sep         4,180         66,060           Oct         3,387         44,190           Nov         3,341         48,277           Dec         3,521         29,302           2009         Jan         3,199         37,310           Feb         2,475         30,977           Mar         2,803         32,343           Jun         3,295         41,675           Jul         3,273         41,929           Aug         2,813         32,343           Jun         3,295         41,675           Jul         3,273         41,929           Aug         2,813         32,437           Jun         3,265         85,644 <td>C</td> <td>Oct</td> <td>4,971</td> <td>86,422</td> <td>7,214</td> <td>637.64</td> <td>1.0</td> <td>16.8</td> <td>750.14</td> <td>0.8</td> <td>16.7</td> <td>7.6</td> <td>-3.0</td> <td>10.6</td> <td>230.0</td> <td>66.9</td> <td>2,853</td> <td>1,138</td> <td>3,9</td>	C	Oct	4,971	86,422	7,214	637.64	1.0	16.8	750.14	0.8	16.7	7.6	-3.0	10.6	230.0	66.9	2,853	1,138	3,9
Image         Image         Image           2008         Jan         4,713         69,754           Feb         5,072         74,615           Mar         4,843         60,038           Apr         5,336         57,526           May         5,176         71,959           Jun         5,186         143,942           Jul         4,868         132,507           Aug         4,464         83,372           Sep         4,180         66,060           Oct         3,387         44,907           Dec         3,521         29,302           May         2,815         35,328           Apr         2,805         35,328           Apr         2,805         35,328           Apr         2,805         32,343           Jun         3,225         41,676           Jul         3,234         49,928           Jun         3,225         41,676           Jul         3,2373         41,929           Aug         3,103         31,697           Sep         3,006         29,800           Oct         3,084         26,430	1	vol	5,235	73,780	7,915	643.05	0.8	16.2	760.41	1.4	16.7	7.5	-4.3	11.8	233.3	65.5	2,971	1,098	4,0
Feb         5.072         74,615           Mar         4,843         60,038           Apr         5,336         57,526           May         5,176         71,959           Jun         5,186         143,942           Jul         4,868         132,507           Aug         4,649         83,372           Sep         4,180         66,060           Oct         3,387         44,190           Nov         3,341         48,277           Dec         3,521         29,302           Mar         2,805         35,328           Apr         2,805         35,328           May         3,285         41,676           Jul         3,295         41,676           Jul         3,295         41,676           Mar         2,805         35,328           Apr         2,803         32,433           Jul         3,295         41,676           Jul         3,273         41,926           Aug         3,103         31,697           Sep         3,006         29,800           Oct         3,084         26,430           Jul <t,< td=""><td>0</td><td>Dec</td><td>5,445</td><td>53,106</td><td>6,018</td><td>666.87</td><td>3.7</td><td>20.4</td><td>797.54</td><td>4.9</td><td>20.9</td><td>6.9</td><td>-5.1</td><td>12.0</td><td>239.8</td><td>63.3</td><td>3,355</td><td>1,202</td><td>4,</td></t,<>	0	Dec	5,445	53,106	6,018	666.87	3.7	20.4	797.54	4.9	20.9	6.9	-5.1	12.0	239.8	63.3	3,355	1,202	4,
Mar         4,843         60,038           Apr         5,336         57,526           May         5,176         71,959           Jun         5,186         143,942           Jul         4,868         132,507           Aug         4,649         83,372           Sep         4,180         66,060           Oct         3,387         44,190           Nov         3,341         48,277           Dec         3,521         29,302           2009         Jan         3,199         37,310           Feb         2,475         30,977           Mar         2,805         35,328           Apr         2,800         37,732           May         2,853         32,343           Jun         3,295         41,676           Jul         3,295         36,644           Feb         3,629         36,776           Mar         4,073         48,784 <tr tr=""></tr>	2008	lan	4,713	69,754	7,046	682.26	2.3	22.5	801.25	0.5	21.0	7.0	-2.3	9.3	119.6	68.1	3,522	1,055	4,5
Mar         4,843         60,038           Apr         5,336         57,526           May         5,176         71,959           Jun         5,186         143,942           Jul         4,868         132,507           Aug         4,649         83,372           Sep         4,180         66,060           Nov         3,387         44,190           Nov         3,341         48,277           Dec         3,521         29,302           2009         Jan         3,199         37,310           Feb         2,475         30,977           Mar         2,805         35,328           Apr         2,800         37,732           May         2,853         32,343           Jun         3,295         41,676           Jul         3,293         41,927           Aug         3,103         31,697           Sep         3,006         29,690           Oct         3,084         26,430           Nov         3,190         2,868           Dec         3,247         28,188           Que         4,339         46,700 <td< td=""><td>F</td><td>eb</td><td>5,072</td><td>74,615</td><td>8,011</td><td>692.36</td><td>1.5</td><td>23.5</td><td>810.21</td><td>1.1</td><td>21.7</td><td>7.3</td><td>-3.3</td><td>10.6</td><td>121.3</td><td>70.5</td><td>3,460</td><td>1,092</td><td>4,</td></td<>	F	eb	5,072	74,615	8,011	692.36	1.5	23.5	810.21	1.1	21.7	7.3	-3.3	10.6	121.3	70.5	3,460	1,092	4,
Apr         5,336         57,526           May         5,176         71,959           Jun         5,186         143,942           Jul         4,868         132,507           Aug         4,649         83,372           Sep         4,180         66,060           Oct         3,387         44,190           Nov         3,341         48,277           Dec         3,521         29,302           2009         Jan         3,199         37,310           Feb         2,475         30,977           Mar         2,805         35,328           Apr         2,800         37,732           Juli         3,273         41,979           Juli         3,273         41,929           Juli         3,273         41,979           Sep         3,006         29,680           Oct         3,084         26,430           Nov         3,190         28,866           Dec         3,247         28,188           4         4         4,339         46,790           Juni         4,339         46,790           Juni         4,333         46,790 <td></td> <td></td> <td></td> <td></td> <td>7,321</td> <td>697.14</td> <td></td> <td>21.0</td> <td>811.21</td> <td>0.1</td> <td>18.4</td> <td>6.9</td> <td>-4.9</td> <td>11.8</td> <td></td> <td>64.9</td> <td>3,422</td> <td>1,321</td> <td>4,</td>					7,321	697.14		21.0	811.21	0.1	18.4	6.9	-4.9	11.8		64.9	3,422	1,321	4,
May         5,176         71,959           Jun         5,186         143,942           Jul         4,868         132,507           Aug         4,649         83,372           Sep         4,180         66,060           Oct         3,387         44,190           Nov         3,341         48,277           Dec         3,521         29,002           2009         Jan         3,199         37,310           Feb         2,475         30,977           Mar         2,805         35,328           Apr         2,800         37,732           Jun         3,295         41,679           Jul         3,273         41,926           Aug         3,103         31,697           Sep         3,006         29,690           Oct         3,084         26,430           Nov         3,190         28,866           Dec         3,247         28,188           May         4,242         47,320           Jun         3,565         38,544           Apr         4,233         46,790           Jun         4,359         46,700 <t< td=""><td></td><td></td><td></td><td></td><td>5,636</td><td>752.01</td><td>7.9</td><td>29.2</td><td>864.11</td><td>6.5</td><td></td><td>7.4</td><td>-8.5</td><td>15.9</td><td></td><td>62.3</td><td>3,390</td><td>1,521</td><td>4,</td></t<>					5,636	752.01	7.9	29.2	864.11	6.5		7.4	-8.5	15.9		62.3	3,390	1,521	4,
Jun         5,186         143,942           Jul         4,868         132,507           Aug         4,649         83,372           Sep         4,180         66,060           Oct         3,387         44,190           Nov         3,341         48,277           Dec         3,521         29,302           2009         Jan         3,199         37,310           Feb         2,475         30,977           Mar         2,805         55,328           Apr         2,800         37,732           Jun         3,295         41,679           Jul         3,273         41,926           Aug         3,103         31,697           Sep         3,006         29,690           Oct         3,084         26,430           Nov         3,190         28,866           Dec         3,247         28,188           May         4,242         47,320           Jun         3,565         38,544           Apr         4,233         42,918           May         4,242         47,320           Jun         3,364         29,368 <t< td=""><td></td><td></td><td></td><td></td><td></td><td></td><td></td><td></td><td></td><td></td><td></td><td></td><td></td><td></td><td></td><td></td><td></td><td></td><td></td></t<>																			
Jui         4,888         132,507           Aug         4,649         83,372           Sep         4,180         66,060           Oct         3,387         44,190           Nov         3,341         48,277           Dec         3,521         29,302           2009         Jan         3,199         37,310           Feb         2,475         30,977           May         2,853         32,343           Jun         3,295         41,679           Juil         3,273         41,926           Aug         3,103         31,697           Sep         3,006         29,690           Oct         3,084         26,430           Nov         3,190         28,866           Dec         3,247         28,186           May         4,242         47,320           Juin         3,565         38,544           Feb         3,629         3,6776           Mar         4,073         48,784           Apr         4,233         42,918           May         4,242         47,320           Jun         3,565         38,544           <			-		6,837	711.23		21.3	839.24			7.8	-10.8	18.6		62.0	3,266	1,809	5,
Aug         4,649         83,372           Sep         4,180         66,060           Oct         3,387         44,190           Nov         3,341         48,277           Dec         3,521         29,302           2009         Jan         3,199         37,310           Feb         2,475         30,977           Mar         2,805         35,328           Apr         2,800         37,72           Jun         3,295         41,675           Jul         3,273         41,929           Aug         3,103         31,697           Sep         3,006         29,690           Oct         3,084         26,430           Nov         3,190         28,866           Dec         3,629         36,776           Mar         4,073         48,784           Apr         4,233         42,918           May         2,423         42,918           May         4,242         47,320           Jun         3,565         38,544           Pot         4,233         42,918           May         4,242         47,320           J	-	Jun	5,186	143,942	22,130	719.31	1.1	18.8	840.68	0.2	16.8	7.7	-10.1	17.8	129.1	63.8	3,300	2,342	5,
Sep         4,180         66,060           Oct         3,387         44,190           Nov         3,341         48,277           Dec         3,521         29,302           2009         Jan         3,199         37,310           Feb         2,475         30,977           Mar         2,805         35,328           Apr         2,800         37,732           May         2,853         32,343           Jun         3,295         41,676           Jul         3,273         41,925           Aug         3,103         31,697           Sep         3,006         29,890           Oct         3,247         28,866           Dec         3,247         28,866           Dec         3,247         28,186           Aug         4,163         4,670           Jun         3,565         38,544           Feb         3,629         36,776           Mar         4,073         48,784           Apr         4,233         42,918           May         2,422         4,329           Jun         3,565         38,544           Ap	-	Jul	4,868	132,507	14,282	720.16	0.1	17.5	850.41	1.2	17.6	8.0	-9.0	17.0	128.9	66.7	3,439	2,177	5,
Oct         3,387         44,190           Nov         3,341         48,277           Dec         3,521         29,302           2009         Jan         3,199         37,310           Feb         2,475         30,977           Mar         2,805         35,328           Apr         2,800         37,732           May         2,853         32,343           Jun         3,295         41,676           Jul         3,273         41,926           Aug         3,103         31,697           Sep         3,006         29,690           Oct         3,844         26,430           Nov         3,190         28,866           Dec         3,247         28,186           May         4,243         42,430           Feb         3,629         36,776           Mar         4,073         48,784           Apr         4,233         42,918           May         4,242         47,320           Jul         3,565         38,544           Apr         4,233         42,918           May         4,242         47,320	1	Aug	4,649	83,372	7,490	724.36	0.6	15.2	854.95	0.5	15.4	8.0	-10.3	18.3	130.4	67.7	3,263	2,023	5,
Nov         3,341         48,277           Dec         3,521         29,302           2009         Jan         3,199         37,310           Feb         2,475         30,977           Mar         2,805         35,328           Apr         2,800         37,732           Jun         3,253         32,343           Jun         3,253         41,676           Jul         3,273         41,926           Aug         3,103         31,697           Sep         3,006         29,690           Oct         3,084         26,430           Nov         3,190         28,866           Dec         3,247         28,168           2010         Jan         3,665         36,544           Feb         3,629         36,776           Mar         4,073         48,784           Apr         4,233         42,918           May         4,242         47,320           Jun         4,339         46,700           Jun         4,339         46,700           Jun         4,339         46,700           Jun         4,435         99,388	5	Бөр	4,180	66,060	6,788	736.46	1.7	16.7	859.33	0.5	15.5	7.7	-10.9	18.6	131.7	71.4	3,151	1,861	5,
Nov         3,341         48,277           Dec         3,521         29,302           2009         Jan         3,199         37,310           Feb         2,475         30,977           Mar         2,805         35,328           Apr         2,800         37,732           Jun         3,253         32,343           Jun         3,253         41,676           Jul         3,273         41,926           Aug         3,103         31,697           Sep         3,006         29,690           Oct         3,084         26,430           Nov         3,190         28,866           Dec         3,247         28,168           2010         Jan         3,665         36,544           Feb         3,629         36,776           Mar         4,073         48,784           Apr         4,233         42,918           May         4,242         47,320           Jun         4,339         46,700           Jun         4,339         46,700           Jun         4,339         46,700           Jun         4,435         99,388		Dot	3.387	44,190	3,642	753.88	2.4	18.2	883.50	2.8	17.8	7.8	-10.9	18.6	132.5	76.5	2,928	1,806	4,
Dec         3,521         29,302           2009         Jan         3,199         37,310           Feb         2,475         30,977           Mar         2,805         35,328           Apr         2,800         37,732           May         2,853         32,343           Jun         3,295         41,676           Jul         3,273         41,926           Jul         3,273         41,926           Jul         3,273         41,926           Aug         3,103         31,697           Sep         3,006         29,690           Oct         3,084         26,430           Nov         3,190         28,866           Dec         3,247         28,188           Mar         4,073         48,784           Apr         4,233         42,918           Mar         4,073         48,784           Apr         4,233         42,918           May         4,242         47,320           Jun         4,339         46,700           Jun         4,339         46,700           Jun         4,339         4,630           N			-		3,724	751.18		16.8	890.23			8.4	-11.1	19.5		78.2	2,869	1,654	4,
Feb         2,475         30,977           Mar         2,805         35,328           Apr         2,800         37,732           May         2,853         32,343           Jun         3,295         41,676           Jul         3,273         41,926           Aug         3,103         31,697           Sep         3,006         29,690           Oct         3,084         26,430           Nov         3,190         28,866           Dec         3,247         28,188           Apr         4,233         42,918           May         4,233         42,918           May         4,242         47,320           Jul         4,339         46,700           Jul         4,339         46,700           Jul         4,439         92,226           Aug         4,455         99,368           Sep         4,630         4,472           Oct         4,680         4,433           Dec         4,433         36,955           2011         Jan         4,465         45,5131           Feb         4,240         39,124			-,	29,302	4,620	766.47		14.9	901.05			8.6	-9.2	17.8		78.2	2,875	1,765	4,
Feb         2.475         30.977           Mar         2.805         35.328           Apr         2.800         37.732           May         2.853         32.343           Jun         3.295         41.676           Jul         3.273         41.926           Aug         3.103         31.697           Sep         3.006         29.690           Oct         3.084         26.430           Nov         3.190         28.866           Dec         3.247         28.188           Mar         4.073         48.784           Apr         4.233         42.918           May         4.233         42.918           May         4.455         99.368           Sep         4.630         94.472           Oct         4.864         4.630           Jul         4.455         99.368           Sep         4.630         4.452           Jul         4.453         36.955           Z010         Jan         4.465         4.5131           Dec         4.465         4.5131           Feb         3.687         39.531	2000	lan	2 100	27 210	2,624	763.88	-0.3	12.0	895.40	-0.6	11.8	8.5	-4.8	13.3	135.6	79.0	2,769	1,679	4,4
Mar         2.805         35,328           Apr         2.800         37,732           May         2.853         32,343           Jun         3,295         41,679           Juli         3,273         41,926           Aug         3,103         31,697           Sep         3,006         29,690           Oct         3,084         26,430           Nov         3,190         28,868           Oct         3,629         36,776           Mar         4,073         48,784           Apr         4,233         42,918           May         4,242         47,320           Juli         4,339         46,700           Juli         4,459         99,368           Sug         4,650         4,472           Oct         4,680         94,472           Oct         4,680         4,433           Juli         4,455         99,368           Sug         4,455         99,368           Oct         4,680         4,472           Oct         4,680         4,5151           Feb         4,240         39,124           Jan																			
Apr         2,800         37,732           May         2,853         32,343           Jun         3,295         41,679           Jul         3,273         41,929           Aug         3,103         31,697           Sep         3,006         29,690           Oct         3,084         26,430           Nov         3,190         28,866           Dec         3,247         28,186           Mar         3,655         38,544           Feb         3,629         36,776           Mar         4,073         48,784           Apr         4,232         47,320           Jun         3,365         38,544           Apr         4,233         42,918           May         4,242         47,320           Jun         4,339         4,670           Jul         4,439         92,256           Aug         4,455         99,368           Sep         4,630         94,472           Oct         4,660         4,830           Nov         4,354         4,5131           Feb         4,240         39,124           Jan         4,4		-eb	2,475		1,625	768.33	0.6	11.0	900.03			7.6	-7.1	14.6	100.0	79.5	2,745	1,610	4,
May         2,853         32,343           Jun         3,295         41,675           Jul         3,273         41,929           Aug         3,103         31,697           Sep         3,006         29,690           Oct         3,084         26,430           Nov         3,190         28,866           Dec         3,247         28,186           Oct         3,665         38,544           Feb         3,629         36,776           Mar         4,073         48,784           Apr         4,233         42,918           May         4,242         47,320           Jun         4,339         46,700           Jul         4,339         42,722           Aug         4,459         99,368           Sep         4,630         4,472           Oct         4,680         4,529           Nov         4,395         45,240           Dec         4,433         36,965           2011         Jan         4,465         45,131           Feb         4,240         39,531           Jan         4,465         45,131           Fe	M	/lar	2,805	35,328	2,414	780.66	1.6	12.0	906.07	0.7	11.7	7.3	-7.3	14.6	101.0	80.3	2,714	1,607	4,
Jun         3,295         41,676           Jul         3,273         41,929           Aug         3,103         31,697           Sep         3,006         29,690           Oct         3,084         26,430           Nov         3,190         28,866           Dec         3,247         28,186           Dec         3,247         28,185           2010         Jan         3,565         38,544           Feb         3,629         36,776           Mar         4,073         48,784           Apr         4,233         42,918           May         4,242         47,320           Jun         4,339         46,700           Jul         4,439         92,226           Aug         4,455         99,368           Nov         4,350         43,524           Dec         4,433         36,965           2011         Jan         4,466         46,800           Nov         4,395         45,131           Feb         4,240         39,531           Mar         3,887         39,531	1	٨pr	2,800	37,732	2,554	793.58	1.7	5.5	928.84	2.5	7.5	7.3	-5.1	12.4	101.8	78.6	2,888	1,733	4,
Jui         3,273         41,925           Aug         3,103         31,697           Sep         3,006         29,690           Oct         3,084         26,430           Nov         3,190         28,866           Dec         3,247         28,188           2010         Jan         3,656         38,544           Feb         3,629         36,776           Mar         4,073         48,784           Apr         4,233         42,918           May         4,242         47,320           Jui         4,339         46,700           Jui         4,439         92,226           Aug         4,455         99,388           Sep         4,630         46,700           Nov         4,395         43,524           Dec         4,433         36,965           2011         Jan         4,465         45,131           Feb         4,240         39,131           Feb         4,240         39,531	P.	/lay	2,853	32,343	2,692	795.72	0.3	11.9	928.60	0.0	10.6	7.5	-2.2	9.6	101.8	79.6	2,929	1,441	4,
Aug         3,103         31,697           Sep         3,006         29,690           Oct         3,084         26,430           Nov         3,190         28,866           Dec         3,247         28,188           2010         Jan         3,565         38,544           Feb         3,629         36,776           Mar         4,073         48,784           Apr         4,233         42,918           May         4,242         47,320           Jun         4,339         46,700           Jun         4,439         92,226           Aug         4,455         99,388           Sep         4,630         44,520           Dec         4,433         36,665           2011         Jan         4,465         45,131           Feb         4,240         39,131		lun	3,295	41,679	2,759	812.06	2.1	12.9	950.24	2.3	13.0	7.3	-1.3	8.6	102.1	77.9	3,220	1,602	4,
Aug         3,103         31,697           Sep         3,006         29,690           Oct         3,084         26,430           Nov         3,190         28,866           Dec         3,247         28,188           2010         Jan         3,565         38,544           Feb         3,629         36,776           Mar         4,073         48,784           Apr         4,233         42,918           May         4,242         47,320           Jun         4,339         46,700           Jun         4,439         92,226           Aug         4,455         99,388           Sep         4,630         44,520           Dec         4,433         36,665           2011         Jan         4,465         45,131           Feb         4,240         39,131		Jul	3.273	41.929	3,262	828.52	2.0	15.0	973.62	2.5	14.5	7.2	-1.2	8.4	102.3	76.8	3,216	1,614	4,
Sep         3,006         29,690           Oct         3,084         26,430           Nov         3,190         28,866           Dec         3,247         28,186           2010         Jan         3,565         38,544           Feb         3,629         36,776           Mar         4,073         48,784           Apr         4,233         42,918           May         4,242         47,320           Juin         4,339         92,256           Sep         4,630         94,472           Oct         4,660         46,890           Nov         4,395         43,524           Dec         4,433         36,965           2011         Jan         4,465         45,131           Feb         4,240         39,531           Jan         4,465         45,131           Feb         4,240         39,531			3 103		3,149	831.90	0.4	14.8	982.85			7.3	0.0	7.3		76.4	3,576	1,534	5,
Oct         3,084         26,430           Nov         3,190         28,866           Dec         3,247         28,186           2010         Jan         3,565         38,544           Feb         3,629         36,776           Mar         4,073         48,784           Apr         4,233         42,918           May         4,242         47,320           Juin         4,339         92,268           Sep         4,630         94,472           Oct         4,680         94,269           Dec         4,433         36,965           2011         Jan         4,465         45,511           Jan         4,465         45,131           Feb         4,240         39,531			-,																
Nov         3,190         28,866           Dec         3,247         28,188           2010         Jan         3,565         38,544           Feb         3,629         36,776           Mar         4,073         48,784           Apr         4,233         42,918           May         4,242         47,320           Jun         4,339         92,226           Aug         4,459         99,368           Sep         4,850         94,472           Oct         4,680         94,580           Dec         4,433         6,965           Jan         4,465         45,5131           Feb         4,240         39,124           Mar         3,87         39,531					3,548	849.21	2.1	15.3	986.90			7.3	0.6	6.7		75.6	3,708	1,527	5,
Dec         3,247         28,188           2010         Jan         3,565         38,544           Feb         3,629         36,776           Mar         4,073         48,784           Apr         4,233         42,918           May         4,242         47,320           Jun         4,339         92,268           Sep         4,630         94,472           Oct         4,630         94,472           Oct         4,630         94,55           Dec         4,333         6,965           Jan         4,465         45,5131           Feb         4,243         39,531	C	Dct	3,084	26,430	4,521	871.62	2.6	15.6	1,006.01	1.9	13.9	7.3	0.7	6.6	103.7	75.2	3,810	1,536	5
Jan         3,565         38,544           Feb         3,629         36,776           Mar         4,073         48,784           Apr         4,233         42,918           May         4,242         47,320           Jun         4,339         46,790           Jul         4,439         92,226           Aug         4,459         99,368           Sep         4,630         94,472           Oct         4,660         46,800           Nov         4,354         43,524           Dec         4,433         36,965           Jan         4,465         45,131           Feb         4,240         39,124	1	lov	3,190	28,866	4,647	879.61	0.9	17.1	1,022.34	1.6	14.8	7.2	2.2	5.0	103.9	74.7	3,934	1,386	5,
Feb         3,629         36,776           Mar         4,073         48,784           Apr         4,233         42,918           May         4,242         47,320           Jun         4,339         46,700           Jul         4,439         92,226           Aug         4,455         99,368           Sep         4,630         94,472           Oct         4,660         46,800           Nov         4,354         36,565           Dec         4,433         36,965           Jan         4,465         45,131           Feb         4,240         39,134	0	Dec	3,247	28,188	2,954	898.10	2.1	17.2	1,045.66	2.3	16.0	6.8	1.5	5.3	104.7	75.4	3,847	1,215	5
Mar         4,073         48,784           Apr         4,233         42,918           May         4,242         47,320           Jun         4,339         46,790           Jul         4,439         92,226           Aug         4,455         99,368           Sep         4,630         94,472           Oct         4,660         46,800           Nov         4,355         43,524           Dec         4,433         36,965           2011         Jan         4,465         45,131           Feb         4,240         39,531	2010	lan	3,565	38,544	6,358	916.87	2.1	20.0	1,067.27	2.1	19.2	6.6	0.6	6.0	104.9	75.8	3,810	1,470	5,
Mar         4,073         48,784           Apr         4,233         42,918           May         4,242         47,320           Jun         4,339         46,790           Jul         4,439         92,226           Aug         4,455         99,368           Sep         4,630         94,472           Oct         4,660         46,800           Nov         4,355         43,524           Dec         4,433         36,965           2011         Jan         4,465         45,131           Feb         4,240         39,531	F	eb	3,629	36,776	4,215	938.14	2.3	22.1	1,084.35	1.6	20.5	6.2	1.0	5.2	105.2	76.7	3,723	1,532	5
Apr         4,233         42,918           May         4,242         47,320           Jun         4,339         6,700           Jui         4,439         92,226           Aug         4,455         99,388           Sep         4,630         94,472           Oct         4,680         44,55           Dec         4,385         43,524           Dec         4,433         36,965           Jan         4,465         45,131           Feb         4,240         39,531			-		8,326	959.00			1,107.90			6.0	1.5	4.5		76.9	3,725	1,451	5
May         4,242         47,320           Jun         4,339         46,700           Jul         4,439         92,226           Aug         4,439         92,226           Aug         4,630         94,472           Oct         4,660         46,800           Nov         4,395         43,524           Dec         4,433         36,965           Jan         4,466         45,131           Feb         4,240         39,531           Mar         3,887         39,531					6,755	968.33			1,122.79			5.2	1.5	3.7		77.3	3,801	1,326	5
Jun         4,339         46,700           Jul         4,439         92,226           Aug         4,455         99,368           Sep         4,630         94,472           Oct         4,680         46,800           Nov         4,395         43,524           Dec         4,435         36,965           2011	_				10,342	999.14			1,122.78			4.2	0.3	3.9		79.7	2,348	1,326	3
Jul         4.439         92.226           Aug         4.455         99.368           Sep         4.630         94.472           Oct         4.680         46.300           Nov         4.395         43.524           Dec         4.433         36,965           Jan         4.465         45.131           Feb         4.240         39.531					13,608	1033.70			1,198.93			3.0		3.5		81.9	3,796	1,219	5
Sep         4,630         94,472           Oct         4,660         46,890           Nov         4,395         43,524           Dec         4,433         36,965           Jan         4,465         45,131           Feb         4,240         39,124           Mar         3,887         39,531		Jul	4,439	92,226	11,383	1044.02	1.0	26.0	1,213.21	1.2	23.4	1.6	-2.0	3.6	106.0	80.2	3,911	1,287	5
Oct         4,660         46,890           Nov         4,395         43,524           Dec         4,433         36,965           Jan         4,465         45,131           Feb         4,240         39,124           Mar         3,887         39,531					16,174 7,740	1044.18 1078.28			1,216.83 1,243.61			1.8	-1.4	3.2		81.1 80.7	3,940 4,059	1,104 1,079	5
Nov         4,395         43,524           Dec         4,433         36,965           Jan         4,465         45,131           Feb         4,240         39,124           Mar         3,887         39,531	0	Dct	4,660	46,890	10,230	1086.47	0.8	24.6	1,254.49	0.9	22.7	2.1	-1.1	3.2	107.0	80.8	4,061	1,216	5
011 Jan 4,465 45,131 Feb 4,240 39,124 Mar 3,887 39,531	1	Vov	4,395	43,524	9,300	1088.67	0.2	23.8	1,258.81	0.3	20.4	2.2	-1.6	3.8	107.9	81.0	4,027	1,149	5
Jan 4,465 45,131 Feb 4,240 39,124 Mar 3,887 39,531		Jec	4,433	36,965	5,880	1099.23	1.0	22.4	1,271.64	1.0	19.1	2.3	-2.2	4.5	109.4	80.8	3,977	1,121	5
Feb 4,240 39,124 Mar 3,887 39,531		lan	4,465		9,460	1113.90	1.3		1,285.45			2.4	-3.0	5.4		81.3	3,956	1,071	5
Mar 3,887 39,531 Apr 4,029 31,590	F	eb	4,240	39,124	6,216	1129.99	1.4	20.5	1,306.40	1.6	17.9	2.6	-3.9	6.5	112.1	82.4	4,062	1,364	5
,					7,984 7,883	1145.00 1144.69	1.3		1,324.68 1,335.19			2.8 3.3		9.2 12.1		83.6 83.4	4,130	1,308	5
urce: Central Bank of Ke																			
3. Money Supply (M2)- Com																			

### Table 2: Selected Economic Indicators, 2007-2011

## Table 3A: Government Budget and Debt Structure

(Values in KShs. Million)		0005/55	0000/57	0007/55	0000/65		
	2004/05	2005/06	2006/07	2007/08	2008/09	2009/10	2010/11*
				100.000	107.000	- · · · · · · ·	
Total Government Revenue	289,802	311,251	373,030	432,220	487,892	548,074	682,743
Ordinary Revenue	265,912	291,064	340,010	396,489	455,779	507,464	602,803
Import Duty	23,532	20,511	27,510	32,944	36,181	41,271	47,311
	44,151	50,309	56,406	61,857	69,872	74,112	83,808
Value Added Tax	75,989	76,263	96,270	111,939	126,854	141,971	171,423
	94,095	108,897	124,855	156,832	184,447	209,098	248,692
Other Taxes	27,948	27,447	34,970	32,916	38,426	41,012	51,570
A-in-A	24,087	27,824	33,020	35,731	32,113	40,610	79,940
Total Government Expenditures\1	303,373	382,818	419,570	534,842	595,719	725,201	917,459
Total Recurrent Expenditures	255,746	306,515	306,847	403,368	435,542	510,516	611,052
Salaries and Allowances	105,612	112.277	127,258	145,996	155,220	172,609	202,340
Total Interest	30,470	35,090	41,293	47,877	52,058	63,523	74,182
Other Recurrent Expenditures	119,664	159,148	138,296	209,495	228,264	274,384	334,530
Total Development Expenditure	45,627	67,692	80,354	131,473	160,177	214,685	306,407
	,	.,				,	
B: OUTSTANDING GOVERNMENT DOMEST	IC DEBT(NE	ET).					
TOTAL	340,768	357,839	404,690	430,612	518,507	660,268	731,536
Treasury Bills	71,931	94,776	94,422	76,293	116,794	158,494	103,555
Treasury Bonds \2	193,358	218,357	272,200	315,190	360,744	448,615	573,101
Government Stocks	1,058	1,058	755	755	755	753	-
Other\3	74,421	43,648	37,313	38,374	40,214	52,406	54,880
C: EXTERNAL DISBURSED OUTSTANDING	DEBT (DOD	) BY CREDITO	OR CATEGOR	1Y			
TOTAL	409,574	407,314	378,345	414,553	504,456	528,792	605,400
Bilateral	129,230	129,680	118,511	127,786	152,986	159,687	182,663
Multilateral	259,324	255,550	240,259	268,224	327,633	348,647	399,128
Foreign Financial Institutions	1,776	1,274	574	-	-	-	-
Export Credits	19,244	20,810	19,001	18,543	23,837	20,458	23,610
						-	-
D: EXTERNAL DISBURSED OUTSTANDING							
TOTAL	24,879	25,197	26,106	28,326	36,420	40,346	42,705
Bilateral	24,806	25,197	23,195	25,415	32,948	36,660	38,951
Multilateral	73	-	2,911	2,911	3,472	3,686	3,754
E: TOTAL EXTERNAL PUBLIC DEBT(C+D)	434,453	432,511	404,451	442,879	540,876	569,138	648,105
	775 004	700.050	000 4 44	070 404	4 050 000	4 000 400	4 070 6 44
F: TOTAL PUBLIC DEBT (B+C+D)	775,221	790,350	809,141	873,491	1,059,383	1,229,406	1,379,641
G: OUTSTANDING PUBLIC SECTOR DEBT		ST PAYMEN	TS \4.				
Total Debt	775,221	789,076	808,567	873,491	1,059,383	1,229,406	1,379,641
Domestic	340,768	357,839	404,690	430,612	518,507	660,268	731,536
External\5	434,453	431,237	403,877	442,879	540,876	569,138	648,105
Total Interest	27,802	35,090	41,293	48,142	53,885	61,991	84,055
Domestic	23,375	31,445	36,860	42,181	48,253	55,436	76,558
External	4,427	3,645	4,433	5,961	5,632	6,555	7,497
External	7,727	5,045	4,400	3,301	5,052	0,000	7,407
TOTAL DOMESTIC DEBT	100.0%	100.0%	100.0%	100.0%	100.0%	100.0%	100.0%
Treasury Bills	27.0%					26.1%	
Treasury Bonds	72.6%						
Government Stocks	0.4%	0.3%	0.2%	0.2%	0.2%	0.1%	0.0%
STRUCTURE OF EXTERNAL DEBT							
TOTAL EXTERNAL DEBT	100.0%	100.0%	100.0%	100.0%	100.0%	100.0%	100.0%
Bilateral	31.6%						
Multilateral	63.3%						
Foreign Financial Institutions	0.4%						
Export Credits	4.7%					3.9%	
·					4.170	0.070	0.07
Source: Office of the Deputy Prime Minister	a winistry	or Finance al	iu Central Ba	ink of Kenya			
Notes:							
1:Salaries and Allowances are only for civil	servants a	nd teachers.					
2: Includes bearer and non-bearer bonds ar	nd floating r	ate Treasury	bonds.				
3: Includes Overdraft, Uncleared items, Gov	ernment de	posits and A	dvances to p	arastatals			
4: As at End June, 2010							
5: External Debt Stock includes guaranteed	debt, begin	ning 2002/03					

	(as % of GDP current market pr									-
		2002/03	2003/04	2004/05	2005/06	2006/07	2007/08	2008/09	2009/10	2010/
BUDGE	TOUTTURN									
	Total Revenue	19.4	21.2	21.5	20.5	21.6	21.9	21.8	22.3	2
	Ordinary Revenue	17.6	18.8	19.8	19.2	19.7	20.1	20.4	20.6	2
	Import Duty	1.7	1.9	1.7	1.4	1.6	1.7	1.6	1.7	
	Excise Duty	3.3	3.3	3.3	3.3	3.3	3.1	3.1	3.0	
	Value Added Tax	5.2	5.1	5.6	5.0	5.6	5.7	5.7	5.8	
	Income Tax	6.2	6.4	7.0	7.2	7.2	8.0	7.8	8.5	
	Other Taxes	1.3	2.1	2.1	1.8	2.0	1.7	1.7	1.7	
	A-in-A	1.9	2.3	1.8	1.8	1.9	1.8	1.4	1.7	
	Total Government Expenditures	24.4	23.5	22.6	25.2	24.3	27.1	26.6	29.5	
	Total Recurrent Expenditures	20.4	20.3	19.0	20.2	17.8	20.5	19.5	20.8	
	Salaries and Allowances	7.9	8.0	7.9	7.4	7.4	7.4	6.9	7.0	
	Total Interest	2.7	2.3	2.3		0.0	2.4	2.3	2.6	
	Other Recurrent Expenditures	9.8	10.0	8.9	10.5	8.0	10.6	10.2	11.2	
	Total Development Expenditure	4.0	3.1	3.4		4.7	6.7	7.2	8.7	
50151	ANDING GOVERNMENT DOMESTI Total	22.7	21.0	25.3	23.6	23.4	21.8	23.2	26.9	
	Treasury Bills	7.3	5.2	5.3		5.5	3.9	5.2	6.4	
	-			14.4		15.8	16.0	5.2 16.1	18.2	
	Treasury Bonds	14.9	15.7		14.4					
	Government Stocks Other	0.1	0.1	0.1 5.5	0.1	0.0 2.2	0.0 1.9	0.0 1.8	0.0 2.1	
OUTST	ANDING PUBLIC SECTOR DEBT A			S						
	Total Debt	61.3	57.8	57.6	51.9	46.8	44.3	47.3	50.0	
	Domestic	22.7	21.0	25.3	23.6	23.4	21.8	23.2	26.9	
	External	38.6	36.8	32.3	28.4	23.4	22.5	24.2	23.2	
	Total Interest	2.7	2.3	2.1	2.3	2.4	2.4	2.4	2.5	
	Domestic	1.9	1.9	1.7	2.1	2.1	2.1	2.2	2.3	
	External	0.8	0.4	0.3	0.2	0.3	0.3	0.3	0.3	
TOTAL	PUBLIC DEBT	61.3	57.8	55.7	51.9	46.8	44.3	47.3	50.0	
	NAL DISBURSED OUTSTANDING	DEBT (DOD)	BY CREDITO	R CATEGOR	Y.					
EXTERI	Total DOD	34.5		30.4		21.9	21.0	22.5	21.5	
EXTERI		10.1	11.1	9.6		6.9	6.5	6.8	6.5	
EXTERI	Bilateral	10.1				13.9	13.6	14.6	14.2	
EXTERI			21.7	19.3						
EXTERI	Bilateral Multilateral	21.5		19.3		0.0	0.0	0.0	0.0	
EXTER	Bilateral		0.2	19.3 0.1 1.4	0.1	0.0 1.1	0.0 0.9	0.0 1.1	0.0 0.8	
	Bilateral Multilateral Foreign Financial Institutions	21.5 0.3 2.5	0.2	0.1	0.1					
	Bilateral Multilateral Foreign Financial Institutions Export Credits	21.5 0.3 2.5	0.2 1.4	0.1	0.1	1.1	0.9		0.8	0.701

## Table 3B: Government Budget and Debt Structure

(Shillings Million)						
	End Jun 06	End Jun 07	End Jun 08	End Jun 09	End Jun 10	End Jun 11*
A. EXTERNAL						
BILATERAL	0.407	0.001	2.050	0.040	1.014	1.00
Austria	2,437	3,031	3,252	2,218	1,814	1,86 7,85
Belgium Canada	5,247	4,625 1,117	4,750 894	7,078	6,774	
Canada Denmark	1,267 2,392	2,144	2,336	1,215 2,354	1,233 2,291	1,21 2,61
Finland	160	2,144	120	129	119	2,01
Finland	18.643	18,887	22,903	28,103	28,173	35.82
	,					
Germany	13,910	13,479	15,764 6,344	16,441 5.750	16,235	18,19
Italy	8,741	6,688	- ,	-,	4,347	4,22
Japan	54,267	44,241	48,321	58,656	62,912	64,97
Netherlands	2,752	2,367	2,318	2,140	1,877	2,31
UK	2,705	2,628	2,458	2,354	2,128	2,23
USA	5,842	4,753	4,478	5,276	5,381	5,27
Others	11,316	14,433	13,848	21,272	26,403	35,96
Sub-total	129,680	118,511	127,786	152,986	159,687	182,66
MULTILATERAL						
ADB/ADF	25,837	23,631	30,135	32,651	41,000	47,37
EEC/EIB	13,335	10,248	11,235	11,063	10,498	12,10
World bank	200,901	187,538	202,612	237,948	250,779	279,79
IFAD	3,405	3,339	4,021	5.065	5,643	6,69
Others	665	1,799	2,673	5,781	6,617	8,42
Sub-total	244,142	226,555	250,676	292,508	314,537	354,39
COMM BANKS/SUPPLIERS CREDIT Syndicate Ioan	20,810	19,001	18,543	23,837	20,458	23,61
Total GOK external debt	394,632	364,067	397,005	469,331	494,682	560,66
IMF	11,408	13,704	17,548	35,125	34,110	44,73
TOTAL (including IMF)	406,040	377,771	414,553	504,456	528,792	605,40
GUARANTEED DEBT						
Bilateral	25,197	23,195	25,415	32,948	36,660	38.95
Multilateral	23,137	2,911	2,911	3,472	3,686	3,75
Sub-total	25,197	2,911	28,326	36,420	40,346	42,70
Grand total external debt	431,237	403,877	442,879	540,876	569,138	648,10
B. DOMESTIC DEBT						
Treasury bills	94,776	94,422	76,293	116,794	158,494	103,55
Bonds	218,357	272,200	315,190	360,744	448,615	573,10
Stocks	1,058	755	755	755	753	
Overdraft at CBK	5,202	41	-	5,124	17,649	22,92
Pre-1997 Govt. Overdraft	35,549	35,549	34,993	33,328	32,218	31,66
Advances to Govt	2,291	1,149	1,053	717	2,154	51,00
Items on transit	537	505	2,259	976	316	- 22
Tax Reserve Certificates	69	69	2,259	69	69	6
Gross Domestic Debt	357,839	404,690	430,612	518,507	660,268	731,53
		<i>,</i>				
Less - Govt deposits	74,437	65,687	86,158	64,169	41,482	52,16
- Government on-lending Other interest	5,701 -	5,701	5,701	5,701	5,701 -	5,70
Total Net Domestic Debt	277,701	333,302	338,753	448,637	613,085	673,66
	789,076	808,567				,
C. TOTAL PUBLIC DEBT			873,491	1,059,383	1,229,406	1,379,64

## Table 3C: Public and Publicly Guaranteed Debt Stock and Debt Service

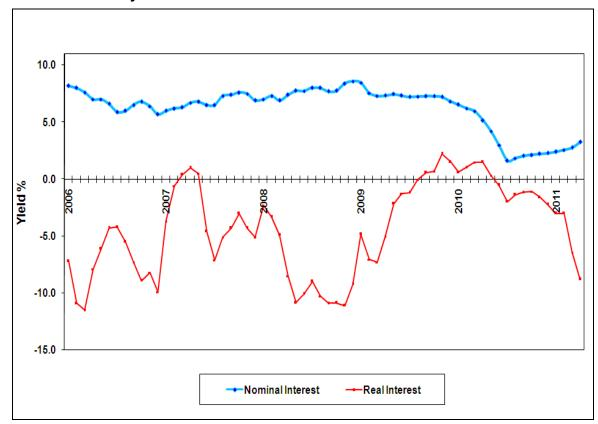
### Table 4A: Balance of Trade

	2002	2003	2004	2005	2006	2007	2008	2009	2010*
Imports ( c.i.f)	257,710	281,844	364,557	443,093	521,483	605,112	770,651	788,097	947,382
Exports\1 (f.o.b)	131,394	136,709	159,048	209,918	228,181	261,685	322,660	323,571	385,666
Trade Balance	-126,316	-145,135	-205,509	-233,175	-293,302	-343,427	-447,991	-464,526	-561,716
Net Services	69,247	97,865	118,196	142,539	197,759	217,030	253,637	254,621	300,172
Current Account	-9,266	11,100	-10,433	-19,064	-36,803	-69,476	-136,598	-129,239	-199,232
Net Capital & Financial Account	9,523	20,284	13,509	40,225	81,249	132,726	103,985	204,419	211,456
Overall Balance	257	31,384	3,076	21,161	44,446	63,250	-32,613	75,180	12,224
Months of Import Cover (FEX)\2	3.3	4.1	3.4	3.1	3.5	3.9	2.7	3.4	4.0
Mean Exchange rate(Sh/US\$)	78.70	75.93	79.28	75.55	72.10	67.32	69.61	77.41	49.40
Growth of GDP (Factor Cost)	0.5	2.9	5.1	5.9	6.3	7.0	1.5	2.6	5.6
GFCF/GDP\3	17.24	15.84	16.26	18.70	19.08	19.37	19.40	19.13	19.93
Source: Central Bureau of Statistics & Ce	entral Bank Ke	enya							
1: Exports excludes Re-exports									
2. Official Foreign Exchange Reserves in	Months of thi	s Year's impo	rts of Goods	and Non <b>-F</b> act	or Services				
3: GFCF= Gross Fixed Capital Formation									
* : Provisional									

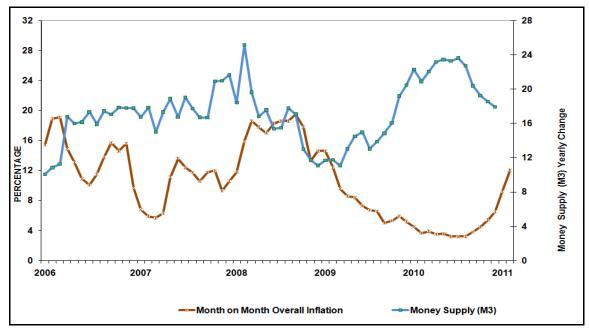
### Table 4B: Composition of Merchandise Trade (Ksh. million)

IMPORT	2002	2003	2004	2005	2006	2007	2008	2009	2010*
Food & Bevarages	15,550.00	14,983.00	20,862.00	26,421.00	31,985.00	42,126.00	53,614.00	90,437.00	70,449.00
Industrial Supplies (Non Food)	83,555.00	86,917.00	113,976.00	144,781.00	160,883.00	194,190.00	238,926.00	232,091.00	299,270.00
Fuels & Lubricants	47,455.00	66,297.00	91,416.00	100,581.00	124,647.00	126,760.00	206,642.00	165,515.00	209,223.00
Mach. & Other Capital Equipm.	34,704.00	38,708.00	51,555.00	56,317.00	71,677.00	97,258.00	127,872.00	137,288.00	177,242.00
Transport Equipment	50,479.00	36,825.00	40,425.00	83,635.00	95,718.00	97,385.00	89,103.00	103,449.00	116,904.00
Consumer Goods & Other Goods/4	25,969.00	38,113.00	46,322.00	31,366.00	36,573.00	47,393.00	54,494.00	59,318.00	74,293.00
TOTAL	257,712.00	281,843.00	364,556.00	443,101.00	521,483.00	605,112.00	770,651.00	788,098.00	947,381.00
EXPORT	2002	2003	2004	2005	2006	2007	2008	2009	2010*
Food & Bevarages	68,141.00	70,070.00	75,071.00	91,127.00	97,801.00	105,549.00	130,273.00	136,751.00	170,050.00
Industrial Supplies (Non Food)	32,548.00	34,743.00	39,479.00	51,219.00	53,715.00	66,678.00	92,500.00	87,342.00	108,201.00
Fuels & Lubricants	4,007.00	423.00	1,182.00	6,894.00	6,882.00	8,931.00	4,589.00	4,553.00	7,454.00
Mach. & Other Capital Equipm.	911.00	890.00	1,904.00	2,252.00	3,529.00	4,426.00	5,566.00	6,781.00	9,036.00
Transport Equipment	1,049.00	1,034.00	1,716.00	2,206.00	2,762.00	3,475.00	3,672.00	5,828.00	6,576.00
Consumer Goods & Other Goods/4	24,737.00	29,549.00	39,696.00	56,220.00	63,492.00	72,626.00	86,060.00	82,316.00	84,349.00
TOTAL	131,393.00	136,709.00	159,048.00	209,918.00	228,181.00	261,685.00	322,660.00	323,571.00	385,666.00
Source: Economic Survey (Various Publ	lications)								
*: Provisional									
4: Other goods includes goods not elsew	here specified	1							









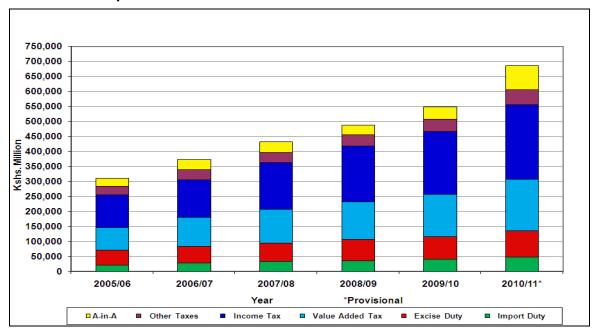
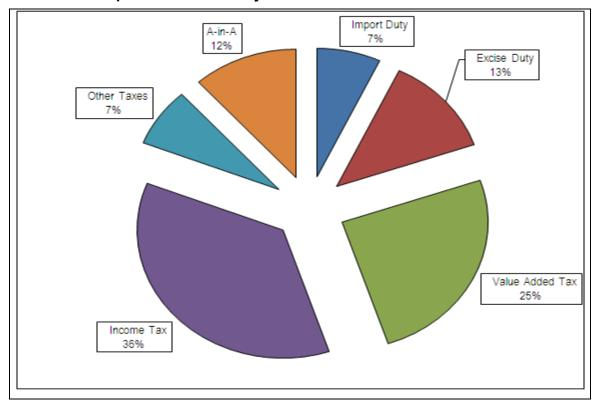


Chart 3A: Composition of Government Revenue

Chart 3B: Composition of Ordinary Revenue for 2010/2011



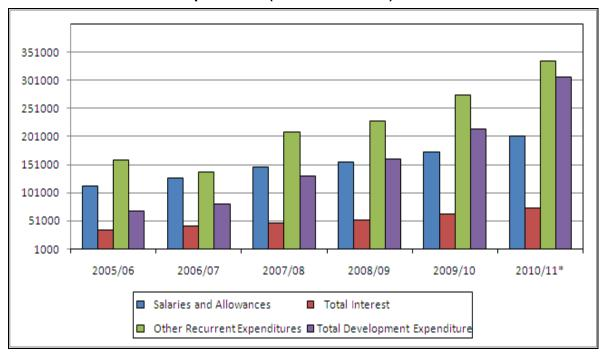
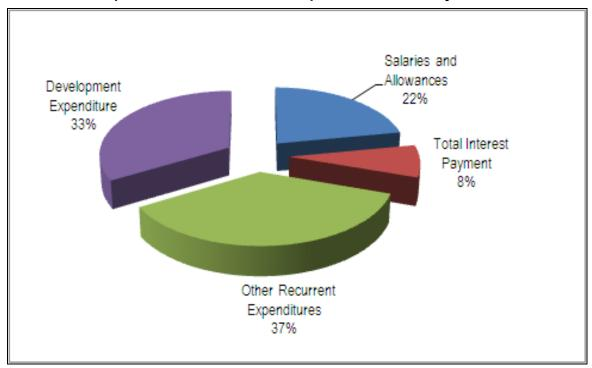
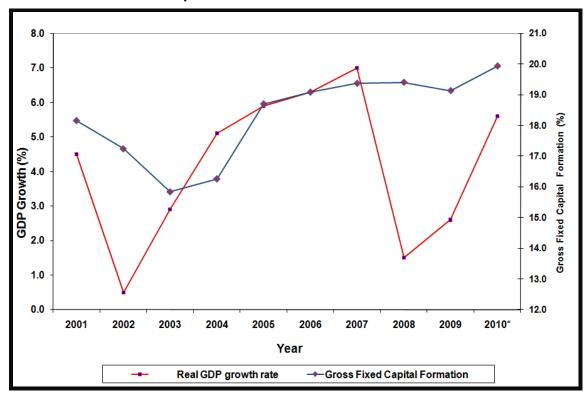


Chart 4A: Government Expenditure (2005/06-2010/11)

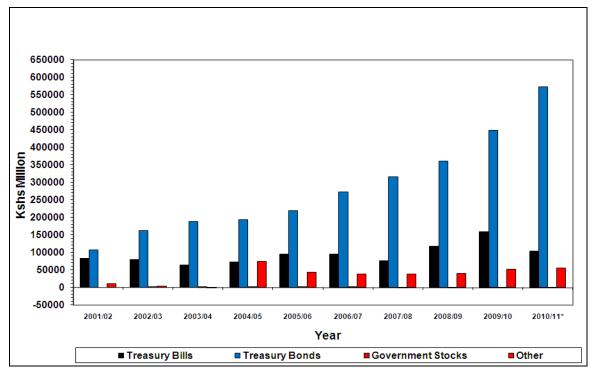
Chart 4B: Composition of Government Expenditure in fiscal year 2010/2011

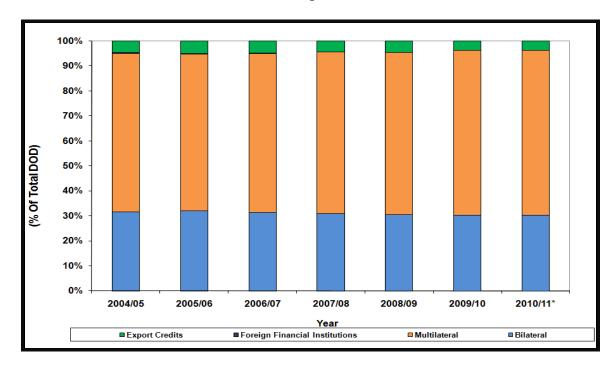




**Chart 5: Gross Fixed Capital Formation and GDP Growth** 

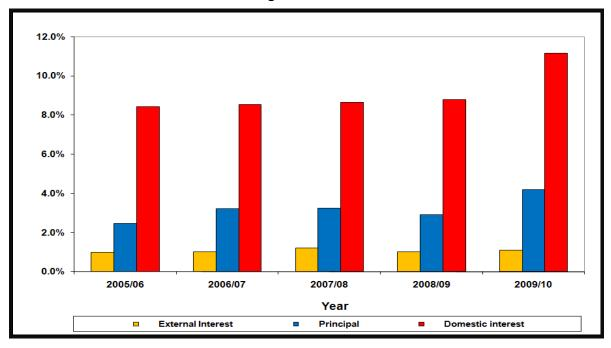




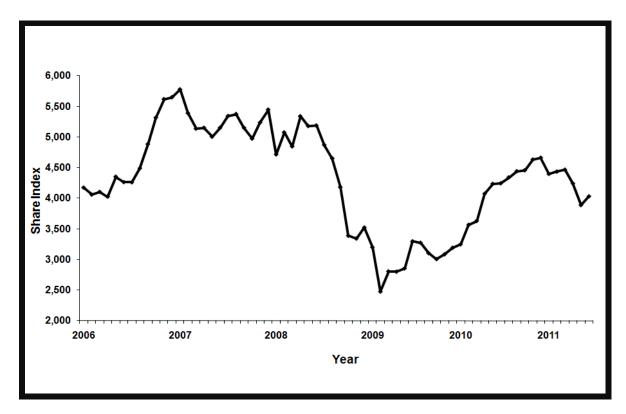


**Chart 7: External Disbursed Outstanding Debt** 

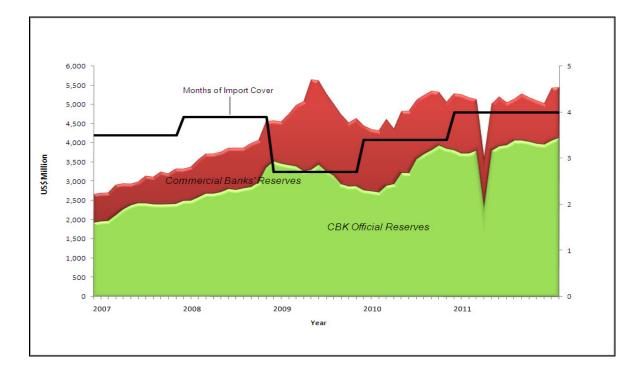




**Chart 9: NSE 20 Share Index** 



**Chart 10: Foreign Exchange Reserves** 



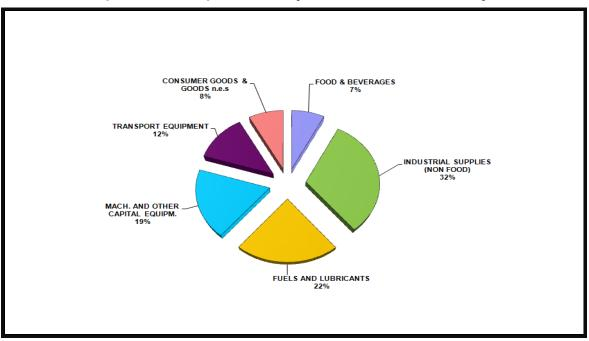


Chart 11: Composition of Imports 2010 by Broad Economic Activity

Chart 12: Composition of Exports 2010 by Broad Economic Activity

