

REPUBLIC OF KENYA

THE NATIONAL TREASURY

EXTERNAL RESOURCES ESTIMATES HANDBOOK

2019/2020

December, 2020

© Copyright 2020

Treasury Building, Harambee Avenue P.O. Box 30007 – 00100

Nairobi

Kenya

info@treasury.go.ke +254-020-2252299. 0728338111 OR 0733660606 http://www.treasury.go.ke

FOREWORD

The Government mobilizes resources domestically and externally to bridge the budget deficit to support public investments which are aligned to the government development agenda. The external resources are sourced as Official Development Assistance (ODA) from multilateral and bilateral partners in form of loans and grants.

The external borrowing is aligned to the Constitution, the Public Finance Management Act 2012, the Public Debt and Borrowing Policy, and the Kenya External Resources Policy (KERP). These legal and policy frameworks guide the sourcing and management of the ODA.

The National Treasury develops an annual External Resources Estimates Handbook that provides an insight on programmes and projects financed through external resources. This Handbook details the externally funded programmes and projects being implemented by various agencies in the FY 2019/2020.

The annual ODA inflows have been growing over the years to support the transformative development of the country. The common forms of ODA include concessional loans, grants and technical assistance. In the FY 2019/2020, the total ODA budget was Kshs. 294.48 billion which comprised of Kshs. 161.54 billion from multilateral partners and Kshs. 132.94 billion from bilateral partners.

However, despite the availability of these resources, the level of disbursement to programmes and projects remains low. This can be attributed to various challenges including: lengthy procurement processes; weak implementation procedures; delays in getting the No Objections; conditions precedent to credit effectiveness; poor project designs; inadequate provision of counterpart funds; and funds flow challenges among others.

In order to address some of these challenges, the National Treasury & Planning has been issuing circulars and guidelines as well as established the Public Investment Management Unit to streamline the use of government resources on programmes and projects at the National and County Governments levels.

It is my sincere hope that this Handbook is an important reference document to all stakeholders on the programmes and projects that are being financed through external resources in the FY 2019/2020.

HON (AMB.) UKUR YATANI, EGH CABINET SECRETARY/NATIONAL TREASURY AND PLANNING

ACKNOWLEDGEMENT

This External Resources Estimates Handbook provides details of all the programmes and projects funded by Development Partners captured in the Government of Kenya's Development Budget for the Financial Year 2019/2020. In addition, the handbook will present the trend of the disbursements over the last five years from FY 2014/2015 to FY 2018/2019. The publication will be instrumental to Policy makers, Implementing Ministries, Departments, Counties and Agencies, Development Partners, Academia, researchers and the public.

I wish to thank our Development Partners for the cordial relationship, financial support and technical assistance for the implementation of the capital programmes and projects.

I also recognize the support provided from time to time by MDCAs towards project preparation, budget implementation of the programmes and projects.

Finally, I acknowledge and thank the staff of the National Treasury and in a special way the Resource Mobilization Department for taking a leading role in the development of the 2019/2020 External Resources Estimates Handbook.

I am confident that this handbook provides the necessary information to help track programmes and projects that are expected to contribute to a better Kenya.

JULIUS MUIA, PhD, CBS
PRINCIPAL SECRETARY/NATIONAL TREASURY

TABLE OF CONTENTS

FOREWORD	iii
ACKNOWLEDGEMENT	iv
LIST OF TABLES	vi
LIST OF FIGURES	vii
LIST OF ACRONYMS	viii
1.0 Introduction	xiii
2.0 Details of Programmes and Projects Funded through External Resources	xiv
2.1 Summary of Development Estimates During the Financial Year 2019/2020	xiv
2.2 External Funding by Donor Type and Mode of Financing	1
2.3 Summary of External Financing by Vote	5
2.4 Summary of External Resources for the Financial Year 2019/2020	12
2.5 Details of External Funding for Projects Listed By Vote	15
2.6 Summary of External Funding by MTEF Sector	42
2.7 Details of External Funding for Projects	49
2.8 Trend in Donor Commitments Versus Disbursement	100
2.9 Bilateral Donor Revised Estimates versus Disbursement as at 30 th June, 2020	102
2.10 Summary of Grants and Loans Disbursement Status – cumulative FY 2019/2020	105
Summary of Grants and Loans Disbursement Status - Cumulative FY 2018/2019	105
ANNEX I: RESOURCE MOBILIZATION DEPARTMENT TECHNICAL TEAM	106
ANNEX II LIST OF MTEF SECTORS AND MINISTRIES	107

LIST OF TABLES

Table I: Summary of Development Expenditure and Source of Finance 2019/2020	1
Table II: Summary of External Funding-2019/2020 Budget (By Donor)	1
Table III: Summary of External Financing by Vote	6
Table IV: Summary of External Resources for the Financial Year 2019/2020	12
Table V: Details of External Funding for Projects	15
Table VI: Summary of External Funding by MTEF Sector 2019/2020	43
Table VII: Details of External Funding for Projects Financial Year 2019/2020	49
Table VIII: Trend in Donor Commitments Versus Disbursement	100
Table IX: Details of Revised Estimates Versus Disbursement for Previous Fy 2018/2019	103
Table X: Summary of Grants and Loans Disbursement Status – cumulative FY 2019/2020	105

LIST OF FIGURES

Figure I: Loans versus Grants- FY 2019/2020	1
Figure II: External Funding by Bilateral and Multilateral Donors- FY 2019/2020	1
Figure III: Mode of Financing - Revenues versus Appropriations in Aid (A.I.A)- FY 2019/2020	2
Figure IV: External Resource Contributions from Bilateral Partners - FY 2019/2020	3
Figure V: External Resource Contributions from Multilateral Partners - FY 2019/2020	4
Figure VI: Summary Total by Vote FY 2019/2020	9
Figure VII: Loans by Vote	10
Figure VIII: Grants by Vote	11
Figure IX: Total Financing per Sector	47
Figure X: Loans Per Sector	47
Figure XI: Grants per Sector	48
Figure XII: Composition of External Financing 2014 - 2019	101
Figure XIII: External Financing Estimates and Disbursements 2015 - 2019	101

LIST OF ACRONYMS

ACBF	-	African Capacity Building Foundation
ADFD	-	Abu Dhabi Fund for Development
AfDB	-	African Development Bank
ADF	-	African Development Fund
AFD-FRANCE	-	Agence Française de Developpement
OAG&DJ	-	Office of the Attorney General and Department of Justice
AGD	-	Accountant General Department
AGRA		Alliance for a Green Revolution in Africa
AIA	-	Appropriation in Aid
ARUD	-	Agricultural and Rural Development
ASDSP	-	Agricultural Sector Development Support Programme
BADEA	-	Arab Bank for Economic Development in Africa
BCM (USA)	-	Baylor College of Medicine (USA)
CAJ	-	Commission on Administrative Justice
CDC	-	Commonwealth Development Corporation Group
CDTF	-	Community Development Trust Fund
CF	-	Clinton Foundation
CIC	-	Commission for the Implementation of the Constitution
CIDA	-	Canadian International Development Agency
СоВ	-	Controller of Budget
COMESA	-	Common Market for Eastern and Southern Africa
CRA	-	The Commission on Revenue Allocation
DANIDA	-	Danish International Development Agency
DfID-UK	-	Department for International Development - United Kingdom
DPM	-	Directorate of Personnel Management
DPP	-	Directorate of Public Prosecutions
EAAPP	-	East African Agriculture Productivity Project
EACC	-	Ethics and Anti-Corruption Commission
ECA	-	Economic Commission of Africa
EDF/EEC	-	European Development Fund/European Economic Commission
EIB	-	European Investment Bank
	1	1

EMACS	-	Enterprise Messaging and Collaboration System
e-ProMIS	-	Electronic Projects Monitoring Information System
RMD	-	Resource Mobilization Department
FAO	-	Food and Agricultural Organization
FY	-	Financial Year
GAVI	-	Global Alliance Vaccine Initiative
GECA		General Economic and Commercial Affairs
GETF	-	Global Environmental Trust Fund (GETF)
GF	-	Global Fund
GIZ-GERMANY	-	German Technical Cooperation (GIZ - GER)
GJLOS	-	Government, Justice, Law and Order Sector
GoK	-	Government of Kenya
IBRD	-	International Bank for Reconstruction and Development
ICF	-	Investment Climate Facility
ICT	-	Information, Communication and Technology
IDA	-	International Development Association
IDRC	-	International Development Research Center
IEBC	-	Independent Electoral and Boundaries Commission
IFAD	-	International Fund for Agricultural Development
IF-PPP	-	Infrastructure Finance and Public Private Partnership Project
IGAD	-	Inter-Governmental Authority on Development
ILO	-	International Labour Organization
IMF	-	International Monetary Fund
IPOA	-	Independent Police Oversight Authority
IRAPP	-	IGAD Regional HIV/AIDS Partnership Programme
ISBANK	-	Islamic Development Bank
JSC	-	Judicial Service Commission
JUDIC	-	The Judiciary
KAA	-	Kenya Airports Authority
KAPAP	-	Kenya Agricultural Productivity and Agribusiness
KAPSLM	-	Kenya Agricultural Productivity and Sustainable land Management
KCAA	-	Kenya Civil Aviation Authority

KCDP	-	Kenya Coastal Development Project
KEMSA	-	Kenya Medical Supplies Agency
KeNAO	-	Kenya National Audit office
KENTRADE	-	Kenya Trade Network Agency
KERP	-	Kenya External Resource Policy
KETRACO	-	Kenya Electricity Transmission Company Limited
KFW-GERMANY	-	German Development Bank (KFW-GER)
KHSSP	-	Kenya Health Sector Support project
KNBS	-	Kenya National Bureau of Statistics
KNCHR		Kenya National Commission on Human Rights
KRA	-	Kenya Revenue Authority
KFAED	-	Kuwait Fund for Arab Economic Development
LUX	-	Luxembourg
LVEMP	-	Lake Victoria Environment Management Project
MCDA		Ministries, Counties, Departments and Agencies
MED	-	Monitoring and Evaluation Directorate
MFA	-	Ministry of Foreign Affairs
ML&PP	-	Ministry of Land and Physical Planning
MOD	-	Ministry of Defense
МОН	-	Ministry of Health
МОТ	-	Ministry of Tourism
MTEF	-	Medium Term Expenditure Framework
NA	-	National Assembly
NACCS	-	National Aids Control Council Services
NCAPD	-	National Council Agency for Population Development
NDF	-	Nordic Development Fund
NG&EC	-	National Gender and Equality Commission
NIS	-	National Intelligence Service
NLC	-	National Land Commission
NORAD	-	Norway Agency for Development
NPSC	-	National Police Service Commission
NSIS	-	National Security Intelligence Service

NUTRIP	-	National Urban Transport Improvement project
NWSEPIP	-	Nairobi Water and Sewerage
ODA	-	Official Development Assistance
ODPP	-	Office of the Director of Public Prosecutions
OPEC	-	Organization of Petroleum Exporting Countries
PAIR	-	Public Administration and International Relations
PFM	-	Public Finance Management
PSC	-	Parliamentary Service Commission
PPF	-	Project Preparation Fund
PSC	-	Public Service Commission
RH	-	Rural Health
RMD	-	Resource Mobilization Department
ROCKF FDN	-	Rockefeller Foundation
RPD	-	Rural planning Department
RPP	-	Registrar of Political Parties
SFD	-	Saudi Fund for Development
SD	-	State Department
SH	-	State House
SLO & DJ	-	State Law Office and Department of Justice
SHoMAP	-	Small Holders of Horticulture Marketing Programme
SIDA	-	Swedish International Development Agency
SOF	-	Source of Funds
SRC	-	Salaries and Remuneration Commission
TCIP	-	Transparency Communication and Infrastructure Project
TIVET	-	Technical, Industrial, Vocational and Entrepreneurship Training
TNT	-	The National Treasury
TSC	-	Teachers Service Commission
UAE	-	United Arab Emirates
UNDP	-	United Nations Development Programme
UNEP	-	United Nations Environmental Programme
UNESCO	-	United Nations Educational, Scientific and Cultural Organization

UNFPA	-	United Nations Fund for Population Activities
UNICEF	-	United Nations International Children Education Fund
UNIDO	-	United Nations Industrial Development Organization
USAID	-	United States Agency for International Development
WFP	-	World Food Programme
WPA	-	Witness Protection Agency
WSB	-	Water Services Board
WSTF	-	Water Sector Trust Fund

1.0 Introduction

The National Treasury and Planning through Resource Mobilization Department (RMD) is responsible for, among others, mobilizing domestic and external resources for financing National and County budgetary requirements; Undertaking bilateral and multilateral negotiations relating to grants and loans and ensuring projects supported by Development Partners and their funding are adequately captured and provided for in the budget.

Reporting on project funding is critical for sharing with users and for policy making. To address this, RMD prepares External Resources Estimates Handbook on Sources of funds on various projects as captured in the Electronic Projects Monitoring Information System (e-ProMIS). The preparation of the Handbook is in line with the Medium - Term Expenditure Framework (MTEF) as well as Budget Policy Statement (BPS) which outlines key priority areas under the government plan as prioritized in the Third Medium Term Plan of the Vision 2030.

The External Resources Estimates Handbook provides a summary of all on-budget programmes and projects financed through External Resources sourced by the Government of Kenya to finance development agenda. The Handbook presents the details of the programmes and projects as captured in Development Budget Estimates for externally funded projects for the FY 2019/20 and is consistent with the Government's 2020 BPS. It is produced and published every Financial Year.

The objective of the Handbook is to provide detailed information to MCDAs, Development Partners and project beneficiaries on externally funded programmes and projects for the Financial Year.

The Handbook therefore summarizes funding information to MCDAs involved in implementation and monitoring of externally funded programmes and projects. It is organized in two Chapters; Chapter I is the introduction and Chapter II provides the details of Programmes and Projects funded through external resources.

Production and publication of the Handbook enhances transparency and accountability on use of public resources as provided for in the Constitution and the PFM Act. Further, the publication acts as a reporting tool for development programmes and projects financed through eternal resources at both levels of Government during the Financial Years.

The total loans and grants for the FY 2019/2020 is Kshs. 294.5 Billion representing Ksh. 260.7 Billion for loans and Kshs. 33.8 Billion for grants.

2.0 Details of Programmes and Projects Funded through External Resources

This Chapter summarizes funding information to MDCAs involved in implementation and monitoring of externally funded projects and programmes. The Chapter is organized in tables which include: Table I - Summary of development expenditure and source of finance FY 2019/2020; Table II - Summary of External Funding By Donor Printed Estimates 2019/2020 Budget; Table III - Summary of external funding By Vote 2019/2020 budget; Table IV - Summary of external resources for the FY 2019/2020; Table V - Details of external funding for projects listed by vote for FY 2019/2020; Table VI - Summary of external funding by MTEF Sector for FY 2019/2020; Table VII - Details of external funding for projects FY 2019/2020; Table VIII - Trend in donor commitments versus disbursement FY 2019/2020; Table IX - Details of Revised Estimates versus Disbursements for the previous year 2018/2019; and Table X - Summary of grants and loans disbursement status - cumulative for the FY 2019/2020.

2.1 Summary of Development Estimates During the Financial Year 2019/2020

The table below illustrates development expenditure for the Government of the Republic of Kenya. The table gives the gross development expenditure estimates from both internal and external sources, the Appropriations in Aid (AIA) on its composition in form of Grants, Loans and Local sources as well as External Revenue in form of Grants and Loans for each State Department (by vote).

In the Financial Year 2019/2020, the development gross estimates from domestic and external sources is Kshs 704,213,809,308. The Net Approved estimates (inclusive of Supplementary Budgets) for FY 2018/2019 is Kshs 376,752,939,542 against the Net estimates for FY 2019/2020 of Kshs 422,303,134,346. The total Grants amounting to Kshs 33,784,547,922 will be disbursed through AIA of Kshs 19,309,731,755 and Revenue of Kshs 14,474,816,167. The total loan amounting to Kshs 260,695,828,282 will be disbursed through AIA of Ksh 195,447,943,207 and Revenue of Kshs 65,247,885,075.

Table I: Summary of Development Expenditure and Source of Finance 2019/2020

Vote Title	Net Approved	Gross Estimates	Appropriations in Aid	Net Estimates	Composit	ion of Appropriati 2019/2020	ions in Aid	External Reve	nue 2019/2020
	2018/2019	2019/2020	2019/2020	2019/2020	Grants	Loans	Local	Grants	Loans
	KShs.	KShs.		KShs.	KShs.	KShs.	KShs.	KShs.	KShs.
1011 The Presidency	1,102,265,701	2,337,271,996	97,096,000	2,240,175,996	97,096,000	-	-	677,755,996	500,000,000
1021 State Department for Interior	16,805,700,000	10,097,176,163	50,000,000	10,047,176,163	50,000,000	-	-	-	-
1023 State Department for Correctional Services	639,628,462	957,521,941	-	957,521,941	-	-	-	-	-
1024 State Department for Immigration and Citizen Services	1,493,285,005	1,390,300,000	-	1,390,300,000	-	-	-	-	-
1032 State Department for Devolution	40,507,832,000	7,400,999,933	-	7,400,999,933	-	-	-	541,999,933	-
1035 State Department for Development of the ASAL	3,385,000,000	3,860,122,570	98,000,000	3,762,122,570	98,000,000	-	-	719,013,570	269,609,000
1041 Ministry of Defence	4,000,000,000	17,079,049,600	13,079,049,600	4,000,000,000	-	13,079,049,600	-	-	-
1052 Ministry of Foreign Affairs	2,237,740,000	1,957,700,000	-	1,957,700,000	-	-	-	-	-
1064 State Department for Vocational and Technical Training	4,671,735,000	9,178,600,000	4,600,000,000	4,578,600,000	-	4,600,000,000	-	9,600,000	-
1065 State Department for University Education	9,179,000,000	9,238,700,000	702,000,000	8,536,700,000	2,000,000	700,000,000	-	6,000,000	450,000,000
1066 State Department for Early Learning & Basic Education	9,940,830,978	7,063,880,993	62,211,640	7,001,669,353	17,211,640	45,000,000	-	12,000,000	2,811,669,353
1071 The National Treasury	14,482,159,258	37,270,584,851	7,903,593,127	29,366,991,724	7,566,896,850	336,696,277	-	830,857,208	1,612,004,516
1072 State Department for Planning	1,813,448,591	43,961,301,426	84,401,010	43,876,900,416	84,401,010	-	-	220,690,416	_
1081 Ministry of Health	26,590,867,331	34,640,680,042	5,408,458,000	29,232,222,042	2,789,700,500	2,618,757,500	-	5,580,524,535	4,259,697,507
1091 State Department for Infrastructure	63,982,143,055	124,965,600,000	55,792,170,821	69,173,429,179	2,940,000,000	34,372,170,821	18,480,000,000	370,000,000	5,259,429,179

Vote Title	Net Approved	Gross Estimates	Appropriations in Aid	Net Estimates	Composit	ion of Appropriate 2019/2020	ions in Aid	External Reve	enue 2019/2020
	2018/2019	2019/2020	2019/2020	2019/2020	Grants	Loans	Local	Grants	Loans
	KShs.	KShs.		KShs.	KShs.	KShs.	KShs.	KShs.	KShs.
1092 State Department for									
Transport	13,611,231,699	84,010,000,000	70,449,000,000	13,561,000,000	-	45,730,000,000	24,719,000,000	-	81,000,000
1093 State Department for Shipping and Maritime	-	740,000,000	738,000,000	2,000,000	-	68,000,000	670,000,000	-	2,000,000
1094 State Department for Housing & Urban									
Development	26,810,832,193	30,519,000,000	3,480,000,000	27,039,000,000	-	2,480,000,000	1,000,000,000	-	14,860,000,000
1095 State Department for Public Works	1,369,115,739	2,103,000,000	168,000,000	1,935,000,000	-	-	168,000,000	-	-
1096 State Department for Housing, Urban Development and Public									
Works	1,936,922,693	-	-	-	-	-	-	-	-
1107 Ministry of Water and Sanitation	20,784,926,208	56,971,887,900	27,434,537,900	29,537,350,000	1,429,537,900	26,005,000,000	-	2,418,350,000	6,175,000,000
1108 Ministry of									
Environment and Forestry	3,959,987,585	7,200,443,400	2,314,000,000	4,886,443,400	2,014,000,000	300,000,000	-	695,443,400	300,000,000
1112 Ministry of Lands and Physical Planning	2,763,077,437	3,597,600,000	-	3,597,600,000	-	-	-	-	-
1122 State Department for Information									
Communication Technology	9,616,696,386	25,191,000,000	17,261,000,000	7,930,000,000	-	17,261,000,000	-	-	200,000,000
1123 State Department for Broadcasting &									
Telecommunications	688,000,000	747,000,000	-	747,000,000	-	-	-	-	-
1132 State Department for Sports	695,000,000	13,900,000,000	13,200,000,000	700,000,000	-	-	13,200,000,000	-	-
1134 State Department for Culture and Heritage	881,600,000	552,000,000	-	552,000,000	-	-	-	-	-
1152 Ministry of Energy	25,062,000,000	71,667,000,000	45,783,000,000	25,884,000,000	-	38,711,000,000	7,072,000,000	-	9,212,000,000
1162 State Department for Livestock.	3,941,852,201	4,848,200,000	1,230,237,662	3,617,962,338	100,000,000	1,130,237,662	-	2,200,000	1,085,762,338

Vote Title	Net Approved	et Approved Gross Appropriations Net Estimates Composition of Appropriations in Aid 2019/2020						External Reve	nue 2019/2020
	2018/2019	2019/2020	2019/2020	2019/2020	Grants	Loans	Local	Grants	Loans
	KShs.	KShs.		KShs.	KShs.	KShs.	KShs.	KShs.	KShs.
1165 State Department for									
Crop Development	16,790,355,014	18,046,800,000	3,098,914,361	14,947,885,639	730,933,891	2,367,980,470	-	1,942,266,109	7,928,719,530
1166 State Department for									
Fisheries, Aquaculture &									
the Blue Economy	1,439,000,000	4,894,876,955	171,673,103	4,723,203,852	25,000,000	146,673,103	-	-	226,203,852
1167 State Department		0.400.404.474	4.049.554.454		• • • • • • • • • • • • • • • • • • • •	4 440 554 454			005 000 000
for Irrigation	6,385,193,236	8,499,606,674	1,862,556,674	6,637,050,000	200,000,000	1,662,556,674	-	-	905,000,000
1168 State Department for Agricultural Research	070 420 200	705 000 000	45,000,000	750,000,000	45,000,000			250,000,000	
1173 State Department for	869,430,388	795,000,000	45,000,000	750,000,000	45,000,000	-	-	250,000,000	-
Cooperatives	378,000,000	3,727,500,000	_	3,727,500,000	_	_	_	_	
1174 State Department for	378,000,000	3,727,300,000	-	3,727,300,000	-	-	-	-	-
Trade	272,000,000	460,000,000	-	460,000,000	-	_	-	-	-
1175 State Department for	, ,	,,		,,					
Industrialization	3,249,000,000	5,915,000,000	1,154,000,000	4,761,000,000	-	1,154,000,000	-	-	784,000,000
1184 State Department for									
Labour	1,530,400,000	3,290,100,000	200,000,000	3,090,100,000	200,000,000	-	-	-	2,670,000,000
1185 State Department for									
Social Protection,									
Pensions & Senior	40 000 000 000	4.4.407.040.000	400 5 40 000		100 5 40 000				4 = 00 000 000
Citizens Affairs	12,888,289,603	14,487,319,200	439,569,200	14,047,750,000	439,569,200	-	-	6,000,000	1,789,000,000
1192 State Department for Mining	308,000,000	574,000,000		574,000,000	-	-			
1193 State Department for	300,000,000	374,000,000	_	374,000,000	-	_	_	-	-
Petroleum	912,980,659	5,438,102,900	3,088,053,100	2,350,049,800	164,232,000	1,079,821,100	1,844,000,000	165,500,000	384,549,800
1202 State Department	,,	, , ; - °	, , , , , - *	, , ,	, ·- ,	, , , , - , - °	, , , , , , , , , , , ,	, ,	<i>y y- ""</i>
for Tourism	1,270,000,000	1,530,000,000	-	1,530,000,000	-	-	-	-	-
1203 State Department for									
Wildlife	873,250,000	1,368,000,000	269,000,000	1,099,000,000	269,000,000	-	-	-	-
1204 Ministry of Tourism									
and Wildlife	177,250,000	-	-	-	-	-	-	-	-
1211 State Department for									
Public Service and Youth	1,391,478,885	-	-	-	-	-	-	-	-

Vote Title	Net Approved	Gross Estimates	Appropriations in Aid	Net Estimates	Compositi	ons in Aid	External Reve	enue 2019/2020	
	2018/2019	2019/2020	2019/2020	2019/2020	Grants	Loans	Local	Grants	Loans
	KShs.	KShs.		KShs.	KShs.	KShs.	KShs.	KShs.	KShs.
1212 State Department for									
Gender	2,813,000,000	2,831,652,764	39,652,764	2,792,000,000	39,652,764	-	-	12,000,000	-
1213 State Department for Public Service	1,161,637,863	1,497,810,000	-	1,497,810,000	-	-	-	-	-
1214 State Department for Youth	2,783,362,691	5,959,890,000	-	5,959,890,000	-	-	-	7,000,000	2,387,240,000
1222 State Department for Regional and Northern Corridor Development	3,882,442,863	3,242,600,000	100,000,000	3,142,600,000	-	100,000,000	-	-	-
1252 State Law Office and Department of Justice	76,000,000	230,000,000	4,000,000	226,000,000	4,000,000	-	-	-	-
1261 The Judiciary	2,068,944,639	4,390,400,000	1,500,000,000	2,890,400,000	-	1,500,000,000	-	-	1,095,000,000
1271 Ethics and Anti-									
Corruption Commission	40,816,746	25,000,000	-	25,000,000	=	-	-	-	-
1291 Office of the Director of Public Prosecutions	25,000,000	107,500,000	3,500,000	104,000,000	3,500,000	_	_	3,615,000	_
2031 Independent Electoral and Boundaries Commission		43,000,000	-	43,000,000	-	_	_	-	_
2041 Parliamentary Service Commission	1,650,000,000	3,065,550,000	-	3,065,550,000	-	-	-	-	-
2071 Public Service Commission	60,799,433	65,480,000	ı	65,480,000	1	ī	-	-	-
2091 Teachers Service Commission	40,000,000	54,000,000	-	54,000,000	-	-	-	-	-
2111 Auditor General	462,230,000	224,000,000	-	224,000,000	-	-	-	-	-
2141 National Gender and									
Equality Commission	1,200,000	4,000,000	-	4,000,000	-	-	-	4,000,000	-
	376,752,939,542	704,213,809,308	281,910,674,962	422,303,134,346	19,309,731,755	195,447,943,207	67,153,000,000	14,474,816,167	65,247,885,075

2.2 External Funding by Donor Type and Mode of Financing

This section presents the external funding estimates by donor for the Financial Year 2019/2020. A summary of the estimates is listed by Bilateral and Multilateral development partners (19 bilateral partners and 15 multilateral partners) and their respective commitments (**Table II**).

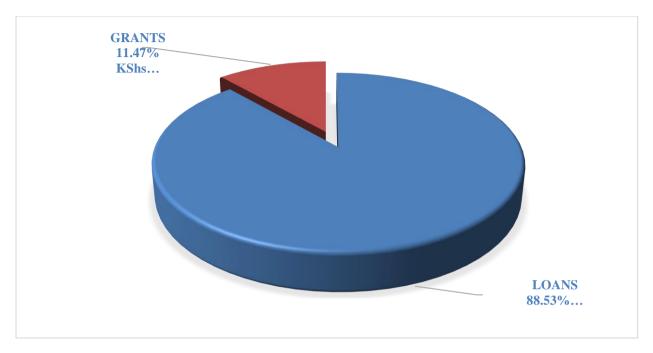
Table II: Summary of External Funding-2019/2020 Budget (By Donor)

	APPROPRIATI	ONS IN AID	REVENUE		TOTAL	TOTAL	TOTAL
Donor Name	Loans	Grants	Loans	Grants	LOANS	GRANTS	TOTAL
	KShs.	KShs.	KShs.	KShs.	KShs.		
Bilateral			_			_	_
001000 Government of Denmark	-	23,000,000	-	2,096,833,544	-	2,119,833,544	2,119,833,544
003000 Government of Netherlands	648,249,600	50,000,000	-	-	648,249,600	50,000,000	698,249,600
004000 Government of Sweden	-	-	-	1,275,300,000	-	1,275,300,000	1,275,300,000
006000 Government of Finland	-	-	-	10,000,000	-	10,000,000	10,000,000
007000 Government of Belgium	4,016,000,000	-	-	-	4,016,000,000	-	4,016,000,000
011000 Government of Italy	24,980,800,000	-	-	9,600,000	24,980,800,000	9,600,000	24,990,400,000
012000 Government of Spain	930,000,000	-	-	-	930,000,000	-	930,000,000
013000 Government of Austria	300,000,000	-	-	-	300,000,000	-	300,000,000
014000 Government of Germany	4,910,140,253	1,300,000,000	530,502,905	443,350,000	5,440,643,158	1,743,350,000	7,183,993,158
016000 Government of France	8,936,000,000	764,100,000	1,849,000,000	38,000,000	10,785,000,000	802,100,000	11,587,100,000
018000 Kuwait Fund for Arab Development	525,880,000	-	-	-	525,880,000	-	525,880,000
019000 Saudi Fund for Development	878,880,000	200,000,000	-	-	878,880,000	200,000,000	1,078,880,000
020000 Abhu Dhabi Fund	530,880,000	-	-	-	530,880,000	-	530,880,000
021000 Government of Japan	13,265,556,674	1,043,000,250	2,247,000,000	-	15,512,556,674	1,043,000,250	16,555,556,924
023000 Government of India	1,223,000,000	-	-	-	1,223,000,000	-	1,223,000,000
024000 Government of South Korea	500,000,000	200,000,000	-	-	500,000,000	200,000,000	700,000,000
025000 Government of China	57,657,000,000	-	-	-	57,657,000,000	-	57,657,000,000
040000 United Kingdom	-	1,000,000,000	-	-	-	1,000,000,000	1,000,000,000
043 Government of Poland	555,000,000	-	-	-	555,000,000	-	555,000,000
Total Bilateral:	119,857,386,527	4,580,100,250	4,626,502,905	3,873,083,544	124,483,889,432	8,453,183,794	132,937,073,226

	APPROPRIATI	ONS IN AID	REVENUE		TOTAL	TOTAL	TOTAL
Donor Name	Loans	Grants	Loans	Grants	LOANS	GRANTS	IOTAL
	KShs.	KShs.	KShs.	KShs.	KShs.		
Multilateral							
501000 WORLD BANK	45,010,726,166	777,801,200	53,530,822,550	3,249,556,344	98,541,548,716	4,027,357,544	102,568,906,260
503000 Global Fund	-	7,555,896,850	-	3,635,844,355	-	11,191,741,205	11,191,741,205
505000 European Development Fund	-	2,283,900,000	-	2,645,694,499	-	4,929,594,499	4,929,594,499
506000 European Investment Bank	-	-	3,500,000,000	-	3,500,000,000	-	3,500,000,000
510000 African Development Fund	27,769,146,794	690,058,979	914,374,904	200,827,109	28,683,521,698	890,886,088	29,574,407,786
512000 Arab Bank for Economic Development in Africa	1,201,637,500	-	10,000,000	-	1,211,637,500	-	1,211,637,500
513000 Organization of Petroleum Exporting Countries	712,880,000	-	-	-	712,880,000	-	712,880,000
517000 United Nations Development Programme	-	300,000,000	-	47,000,000	-	347,000,000	347,000,000
519000 United Nations Fund for Population Activities	-	22,627,040	-	152,305,416	-	174,932,456	174,932,456
521000 United Nations Environmental Programme	-	-	-	77,090,900	-	77,090,900	77,090,900
522000 United Nations International Children Education Fund	-	241,438,400	-	36,000,000	-	277,438,400	277,438,400
524000 Global Alliance Vaccine Initiative	-	2,600,000,000	-	-	-	2,600,000,000	2,600,000,000
525000 Food and Agricultural Organization	-	139,300,000	-	-	-	139,300,000	139,300,000
526000 International Fund for Agricultural Development	896,166,220	27,970,662	2,666,184,716	557,414,000	3,562,350,936	585,384,662	4,147,735,598
530000 United Nations Women	-	90,638,374	-	-	-	90,638,374	90,638,374
Total Multilateral:	75,590,556,680	14,729,631,505	60,621,382,170	10,601,732,623	136,211,938,850	25,331,364,128	161,543,302,978
Grand Totals	195,447,943,207	19,309,731,755	65,247,885,075	14,474,816,167	260,695,828,282	33,784,547,922	294,480,376,204

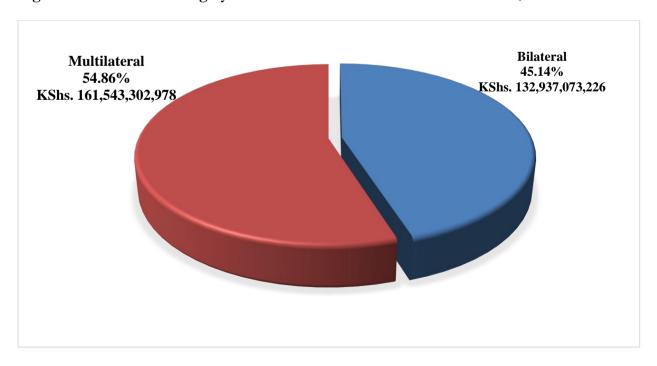
In the Financial Year 2019/2020, out the total external resources of **Kshs. 294.48 billion**, loan allocation comprises of **Kshs. 260.70 billion** accounting for 89 percent while Grants allocation comprises of **Kshs. 33.78 billion** accounting for 11 percent (**Figure I**).

Figure I: Loans versus Grants- FY 2019/2020



Further analysis by the type of donor shows that a total allocation of **Kshs. 132.94 billion** comes from the Bilateral partners and **Kshs. 161.54 billion** from the Multilateral partners. This allocation pattern accounts for 45.1 percent and 54.9 percent of the total external funding from the Bilateral and multilateral partners respectively **(Figure II).**

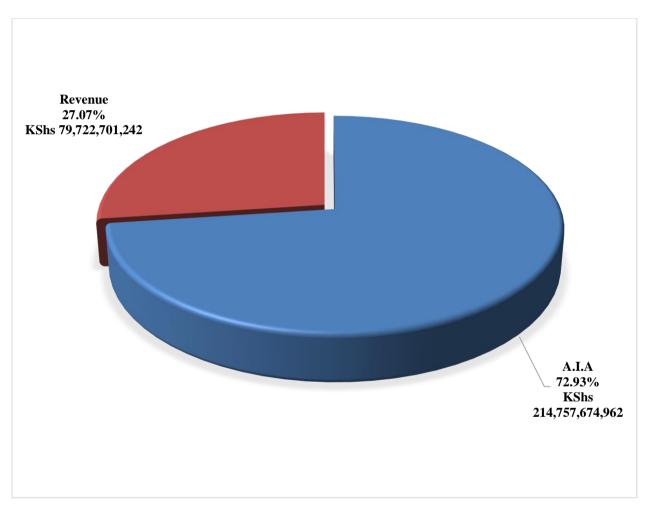
Figure II: External Funding by Bilateral and Multilateral Donors- FY 2019/2020



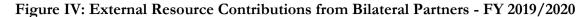
A further review of external funding shows that **Kshs.124.48 billion** of the Bilateral funding comes from loans and **Kshs. 8.45 billion** comes from Grants. On the other hand, for Multilateral funding, a total of **Kshs.136.21 billion** comes from loans while **Kshs. 25.33 billion** comes from Grants.

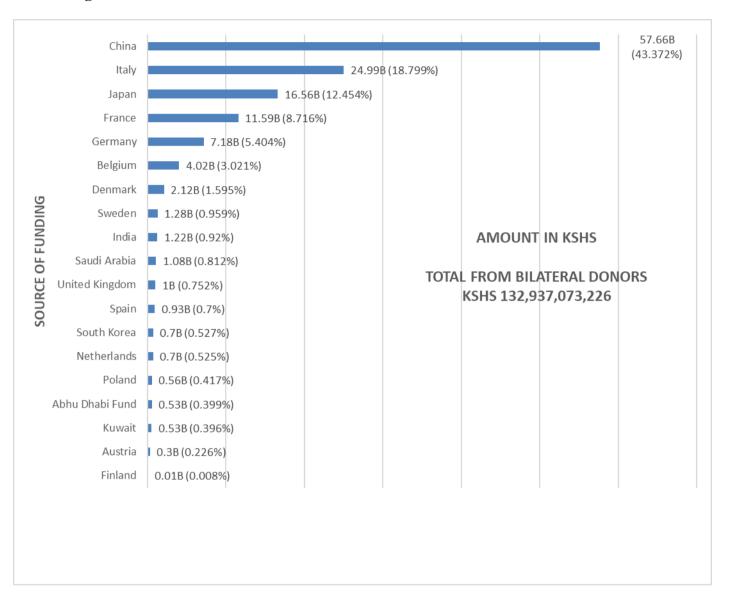
Turning to the mode of financing, the revenue mode totals **Kshs. 79.72 billion** accounting for 27 percent and the AIA mode totals **Kshs. 214.76 billion** accounting for 73 percent of all external funds **(Figure III).**

Figure III: Mode of Financing - Revenues versus Appropriations in Aid (A.I.A)- FY 2019/2020

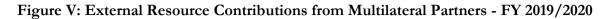


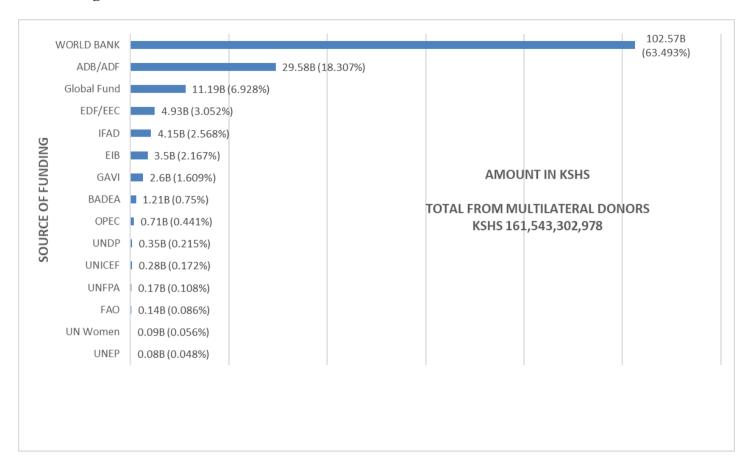
A further analysis of external funding from the Bilateral sources shows that China is the leading development partner accounting for 43.37 percent, followed by Italy at 18.8 percent and Japan at 12.45 percent (**Figure IV**).





Similarly, for the Multilateral sources, the World Bank is the leading multilateral institution at 63.49 %, followed by ADB at 18.31% and Global Fund at 6.92% (**Figure V**).





2.3 Summary of External Financing by Vote

Table 3 presents the summary of the external funding by vote. In the year FY 2019/2020 the total external funding mobilized was kshs. 294,480, 376,204. The Ministry of Energy received the highest percent of the total funding at 16.274% while National Gender and Equality Commission, State Law Office and Department of Justice received the least at 0.001%.

Figure VI shows total loans per vote. The total loans received is 260.69 B. The Ministry of Energy is allocated the highest percent of the total funding at 47.92B which translates to 18.38%. State Department for Shipping and Maritime is allocated 70M which translates to 0.027%.

Figure VII shows total grants per vote; the National treasury received the highest percent at 24.85% followed by the Ministry of Health (24.775%). The funds at the National Treasury mostly is received on behalf of other MDAs to cater for procurement. This also includes the Global fund grants.

Table III: Summary of External Financing by Vote

Y7 . (771:1		opriations in Aid /2020	External Rever	nue 2019/2020	Total Loans	Total Grants	Grand Total
Vote Title	Grants	Loans	Grants	Loans	2019/2020	2019/2020	2019/2020
	KShs.	KShs.	KShs.	KShs.	KShs.	KShs.	KShs.
1011 The Presidency	97,096,000	-	677,755,996	500,000,000	500,000,000	774,851,996	1,274,851,996
1021 State Department for Interior	50,000,000	-	-	-	-	50,000,000	50,000,000
1032 State Department for Devolution	-	-	541,999,933	-	-	541,999,933	541,999,933
1035 State Department for Development of the ASAL	98,000,000	-	719,013,570	269,609,000	269,609,000	817,013,570	1,086,622,570
1041 Ministry of Defence	-	13,079,049,600	-	-	13,079,049,600	-	13,079,049,600
1064 State Department for Vocational and Technical Training	-	4,600,000,000	9,600,000	-	4,600,000,000	9,600,000	4,609,600,000
1065 State Department for University Education	2,000,000	700,000,000	6,000,000	450,000,000	1,150,000,000	8,000,000	1,158,000,000
1066 State Department for Early Learning & Basic	47.44.640	45 000 000	4.2.000.000			20.244.440	
Education	17,211,640	45,000,000	12,000,000	2,811,669,353	2,856,669,353	29,211,640	2,885,880,993
1071 The National Treasury	7,566,896,850	336,696,277	830,857,208	1,612,004,516	1,948,700,793	8,397,754,058	10,346,454,851
1072 State Department for Planning	84,401,010	_	220,690,416	_	_	305,091,426	305,091,426
1081 Ministry of Health	2,789,700,500	2,618,757,500	5,580,524,535	4,259,697,507	6,878,455,007	8,370,225,035	15,248,680,042
1091 State Department for Infrastructure	2,940,000,000	34,372,170,821	370,000,000	5,259,429,179	39,631,600,000	3,310,000,000	42,941,600,000
1092 State Department for Transport	-	45,730,000,000	-	81,000,000	45,811,000,000	-	45,811,000,000
1093 State Department for Shipping and Maritime	-	68,000,000	-	2,000,000	70,000,000	-	70,000,000

X7 . (77).1		priations in Aid /2020	External Revenue 2019/2020 Total Loans T		Total Grants	Grand Total	
Vote Title	Grants	Loans	Grants	Loans	2019/2020	2019/2020	2019/2020
	KShs.	KShs.	KShs.	KShs.	KShs.	KShs.	KShs.
1094 State Department for							
Housing & Urban							
Development	-	2,480,000,000	-	14,860,000,000	17,340,000,000	-	17,340,000,000
1095 State Department for							
Public Works	-	=	=	-	=	-	=
1107 Ministry of Water and							
Sanitation	1,429,537,900	26,005,000,000	2,418,350,000	6,175,000,000	32,180,000,000	3,847,887,900	36,027,887,900
1108 Ministry of							
Environment and Forestry	2,014,000,000	300,000,000	695,443,400	300,000,000	600,000,000	2,709,443,400	3,309,443,400
1122 State Department for							
Information							
Communication Technology	_	17,261,000,000	-	200,000,000	17,461,000,000	-	17,461,000,000
1132 State Department for							
Sports	-	-	-	-	-	-	-
1152 Ministry of Energy	-	38,711,000,000	-	9,212,000,000	47,923,000,000	-	47,923,000,000
1162 State Department for							
Livestock.	100,000,000	1,130,237,662	2,200,000	1,085,762,338	2,216,000,000	102,200,000	2,318,200,000
1165 State Department for							
Crop Development	730,933,891	2,367,980,470	1,942,266,109	7,928,719,530	10,296,700,000	2,673,200,000	12,969,900,000
1166 State Department for	, ,	, , ,	, , ,	, , ,	, , ,	, , ,	, , ,
Fisheries, Aquaculture & the							
Blue Economy	25,000,000	146,673,103	-	226,203,852	372,876,955	25,000,000	397,876,955
1167 State Department for							
Irrigation	200,000,000	1,662,556,674	=	905,000,000	2,567,556,674	200,000,000	2,767,556,674
1168 State Department for							
Agricultural Research	45,000,000	-	250,000,000	_	_	295,000,000	295,000,000
1175 State Department for	, , ,		, ,			, ,,,,,	, ,,,,,
Industrialization		1,154,000,000		784,000,000	1,938,000,000		1,938,000,000
1184 State Department for	_	1,134,000,000	-	704,000,000	1,730,000,000	-	1,730,000,000
Labour	200,000,000	_	_	2,670,000,000	2,670,000,000	200,000,000	2,870,000,000
Lauoui	۷00,000,000	-	-	4,070,000,000	4, 070,000,000	۷00,000,000	۷,0 / U,UUU,UUU

X . /T! .1	External Appropriations in Aid 2019/2020		External Reve	nue 2019/2020	Total Loans	Total Grants	Grand Total
Vote Title	Grants	Loans	Grants	Loans	2019/2020	2019/2020	2019/2020
	KShs.	KShs.	KShs.	KShs.	KShs.	KShs.	KShs.
1185 State Department for Social Protection, Pensions							
& Senior Citizens Affairs	439,569,200	-	6,000,000	1,789,000,000	1,789,000,000	445,569,200	2,234,569,200
1193 State Department for Petroleum	164,232,000	1,079,821,100	165,500,000	384,549,800	1,464,370,900	329,732,000	1,794,102,900
1203 State Department for Wildlife	269,000,000	-	-	-	-	269,000,000	269,000,000
1212 State Department for Gender	39,652,764	-	12,000,000	_	_	51,652,764	51,652,764
1214 State Department for Youth	-	-	7,000,000	2,387,240,000	2,387,240,000	7,000,000	2,394,240,000
1222 State Department for Regional and Northern Corridor Development	-	100,000,000	-	-	100,000,000	-	100,000,000
1252 State Law Office and Department of Justice	4,000,000	-	-	-	-	4,000,000	4,000,000
1261 The Judiciary	-	1,500,000,000	-	1,095,000,000	2,595,000,000	-	2,595,000,000
1291 Office of the Director of Public Prosecutions	3,500,000	-	3,615,000	-	-	7,115,000	7,115,000
2141 National Gender and Equality Commission	-	-	4,000,000	-	=	4,000,000	4,000,000
Total	19,309,731,755	195,447,943,207	14,474,816,167	65,247,885,075	260,695,828,282	33,784,547,922	294,480,376,204

Figure VI: Summary Total by Vote FY 2019/2020

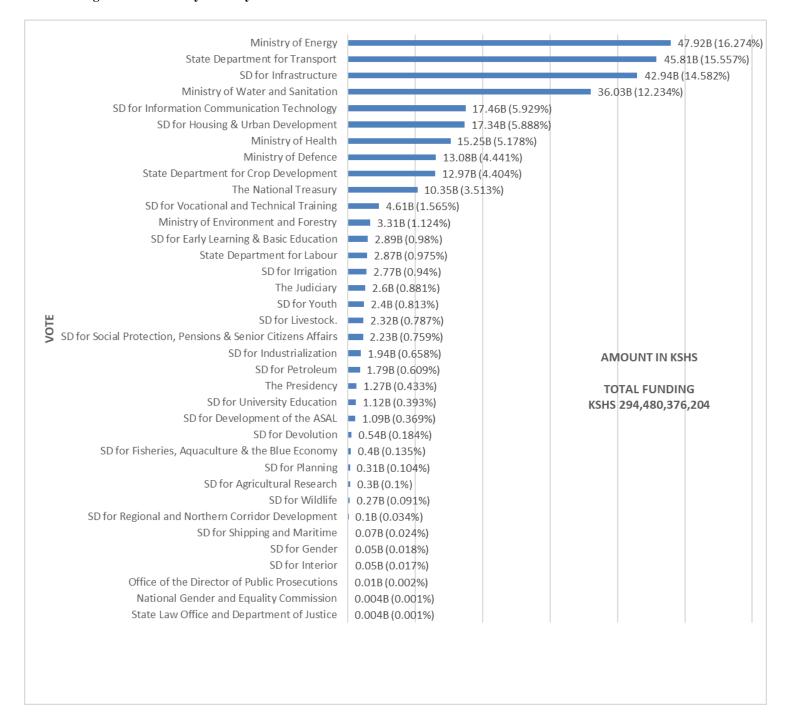


Figure VII: Loans by Vote

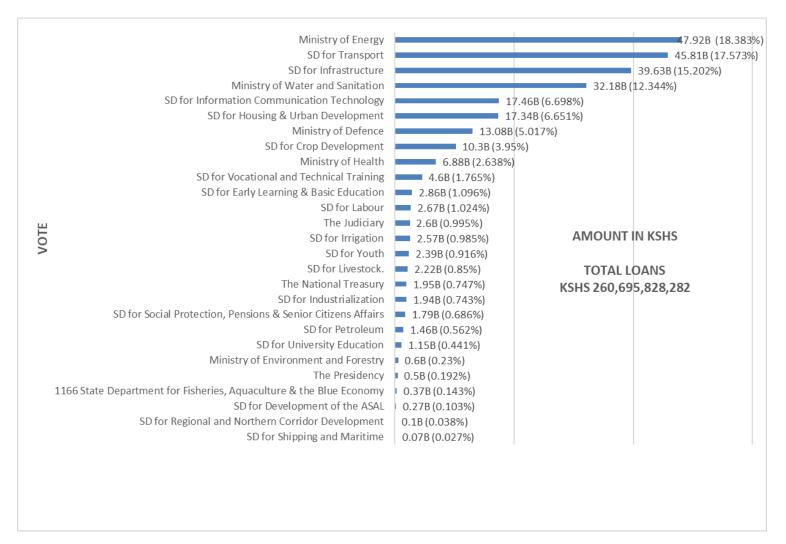
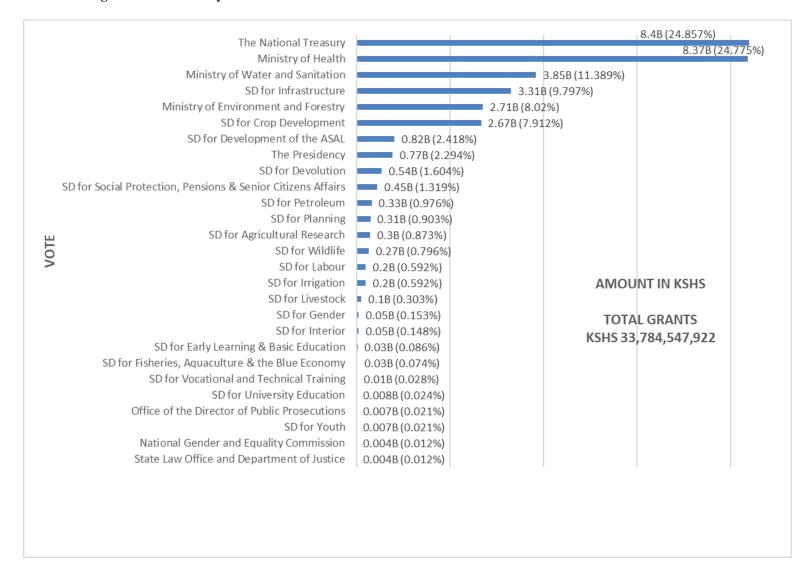


Figure VIII: Grants by Vote



2.4 Summary of External Resources for the Financial Year 2019/2020

In the FY 2019/20 the external resources for development allocation to the MDAs is Kshs. 294.48 billion which translates to 41.8 percent of the total gross estimates as stipulated in the table below.

Table IV: Summary of External Resources for the Financial Year 2019/2020

Vote Title	Gross Estimates	External Resources	Share of External Resources to Gross Estimates 2019/2020	
	2019/2020	2019/2020		
	KShs.	KShs.	%	
1011 The Presidency	2,337,271,996	1,274,851,996	54.54	
1021 State Department for Interior	10,097,176,163	50,000,000	0.50	
1023 State Department for Correctional Services	957,521,941	_	-	
1024 State Department for Immigration and Citizen Services	1,390,300,000	-	-	
1032 State Department for Devolution	7,400,999,933	541,999,933	7.32	
1035 State Department for Development of the ASAL	3,860,122,570	1,086,622,570	28.15	
1041 Ministry of Defence	17,079,049,600	13,079,049,600	76.58	
1052 Ministry of Foreign Affairs	1,957,700,000		-	
1064 State Department for Vocational and Technical Training	9,178,600,000	4,609,600,000	50.22	
1065 State Department for University Education	9,238,700,000	1,158,000,000	12.53	
1066 State Department for Early Learning & Basic Education	7,063,880,993	2,885,880,993	40.85	
1071 The National Treasury	37,270,584,851	10,346,454,851	27.76	
1072 State Department for Planning	43,961,301,426	305,091,426		
1081 Ministry of Health	34,640,680,042	15,248,680,042	44.02	
1091 State Department for Infrastructure	124,965,600,000	42,941,600,000	34.36	
1092 State Department for Transport	84,010,000,000	45,811,000,000	54.53	
1093 State Department for Shipping and Maritime	740,000,000	70,000,000	9.46	
1094 State Department for Housing & Urban Development	30,519,000,000	17,340,000,000	56.82	
1095 State Department for Public Works	2,103,000,000	_	-	
1104 State Department for Irrigation	-	_	-	
1107 Ministry of Water and Sanitation	56,971,887,900	36,027,887,900	63.24	
1108 Ministry of Environment and Forestry	7,200,443,400	3,309,443,400	45.96	
1112 Ministry of Lands and Physical Planning	3,597,600,000		-	
1122 State Department for Information Communication Technology	25,191,000,000	17,461,000,000	69.31	
1123 State Department for Broadcasting & Telecommunications	747,000,000	_	_	

Vote Title	Gross Estimates	External Resources	Share of External Resources to Gross Estimates	
	2019/2020	2019/2020	2019/2020	
	KShs.	KShs.	0/0	
1132 State Department for Sports	13,900,000,000	-	-	
1134 State Department for Culture and Heritage	552,000,000		-	
1152 Ministry of Energy	71,667,000,000	47,923,000,000	66.87	
1162 State Department for Livestock.	4,848,200,000	2,318,200,000	47.82	
1165 State Department for Crop Development	18,046,800,000	12,969,900,000	71.87	
1166 State Department for Fisheries, Aquaculture & the Blue Economy	4,894,876,955	397,876,955	8.13	
1167 State Department for Irrigation	8,499,606,674	2,767,556,674	32.56	
1168 State Department for Agricultural Research	795,000,000	295,000,000	37.11	
1173 State Department for Cooperatives	3,727,500,000	_	-	
1174 State Department for Trade	460,000,000	-	-	
1175 State Department for Industrialization	5,915,000,000	1,938,000,000	32.76	
1184 State Department for Labour	3,290,100,000	2,870,000,000	87.23	
1185 State Department for Social Protection, Pensions & Senior Citizens Affairs	14,487,319,200	2,234,569,200	15.42	
1192 State Department for Mining	574,000,000	-	-	
1193 State Department for Petroleum	5,438,102,900	1,794,102,900	32.99	
1202 State Department for Tourism	1,530,000,000	-	-	
1203 State Department for Wildlife	1,368,000,000	269,000,000	19.66	
1212 State Department for Gender	2,831,652,764	51,652,764	1.82	
1213 State Department for Public Service	1,497,810,000	-	-	
1214 State Department for Youth	5,959,890,000	2,394,240,000	40.17	
1222 State Department for Regional and Northern Corridor Development	3,242,600,000	100,000,000	3.08	
1252 State Law Office and Department of Justice	230,000,000	4,000,000	1.74	
1261 The Judiciary	4,390,400,000	2,595,000,000	59.11	
1271 Ethics and Anti-Corruption Commission	25,000,000	-	-	
1291 Office of the Director of Public Prosecutions	107,500,000	7,115,000	6.62	
2031 Independent Electoral and Boundaries Commission	43,000,000		-	
2041 Parliamentary Service Commission	3,065,550,000	-	_	
2071 Public Service Commission	65,480,000	-	_	
2091 Teachers Service Commission	54,000,000		_	
2111 Auditor General	224,000,000		_	
2141 National Gender and Equality Commission	4,000,000 704,213,809,308	4,000,000 294,480,376,204		

2.5 Details of External Funding for Projects Listed By Vote

The table V below provides details of external funding for projects listed by vote for the FY 2019/2020

Table V: Details of External Funding for Projects

	·	EXCHEQUER 2019/2020	EXTERNAL RESOURCES 2019/2020			
		GoK	GRA	NTS	LOA	ANS
Ministry/ Project	Donor/ Lender Description of Loan/ Grant	Revenue	AIA	REVENUE	AIA	REVENUE
1011 The Presidency						
1011101500 Kenya Development Response to Displacement Impact.	Total Funding	-	-	500,000,000	-	500,000,000
1011101501 Kenya Development Response to Displacement Impact	501132 Kenya Development Response to Displacement Impacts	-	-	500,000,000	-	500,000,000
1011101600 Kenya - EU Partnership on National Strategy to Counter Terrorism.	Total Funding	-	-	164,980,996	-	-
1011101601 Kenya - EU Partnership on National Strategy to Counter Terrorism		-	-	164,980,996	-	-
1011101700 Support to the Office of the President & President's Delivery Unit.	Total Funding	-	97,096,000	12,775,000	-	-
1011101701 Support to the Office of the President & President's Delivery Unit		-	97,096,000	12,775,000	-	-
1021 State Department for Interior						
1021101800 Maintenance & Roll-Out of Civil Registration & Vital Statistics Syst.	Total Funding	85,000,000	50,000,000	-	-	-
1021101802 Digital Birth Registration System		-	50,000,000	-	-	-
1032 State Department for Devolution						
1032101100 Kenya Symbiocity Programme. 1032101101 Kenya Symbiocity Programme -	Total Funding 004018 Kenya Symbiocity	-	-	20,300,000	-	-
Headquarters	Programme	-	-	20,300,000	-	-
1032101800 IDEAS-Instrument for Devolution Advice and support .	Total Funding	-	-	521,699,933	-	-
1032101801 IDEAS-Instrument for Devolution Advice and support - HQ	505063 Instruments for Devolution Advice and Support (IDEAS)	-	-	521,699,933	-	-

1035 State Department for Development of the	ASAL					
1035101000 Ending Drought Emergencies: Support to Resilient Livelihood.	Total Funding	212,000,000	-	440,000,000	-	-
1035101001 Ending Drought Emergencies: Support to Resilient Livelihood	505065 Ending Drought Emergencies: Support to Drought Risk Management	212,000,000	-	440,000,000	-	-
1035101200 Enhancing Community Resilience Against Drought (ECORAD II).	Total Funding	30,000,000	98,000,000	-	-	-
1035101201 Enhancing Community Resilience Against Drought (ECORAD II)	021116 Project on Enhancing Community Resilience Against Drought(II)-ECORAD(II)	30,000,000	98,000,000	-	-	-
1035101400 Kenya Social and Economic Inclusion Project.	Total Funding	-	-	-	-	269,609,000
1035101401 Kenya Social and Economic Inclusion Project		-	-	-	-	269,609,000
1035101600 Ending Drought Emergencies: Support to Resilient Livelihood II.	Total Funding	100,000,000	-	279,013,570	-	-
1035101601 Ending Drought Emergencies: Support to Resilient Livelihood II	505065 Ending Drought Emergencies: Support to Drought Risk Management	100,000,000	-	279,013,570	-	-
1041 Ministry of Defence						
1041100300 Modernization Programme.	Total Funding	4,000,000,000	-	-	13,079,049,600	-
1041100301 Modernization Programme	003019 Modernisation Programmes	-	-	-	648,249,600	-
	011141 Modernisation Programmes	-	-	-	12,430,800,000	-
1064 State Department for Vocational and Tecl	hnical Training					
1064100100 Mbaa-Ini Youth Polytechnic.	Total Funding	-	-	1,200,000	-	-
1064100101 Headquarters		-	-	1,200,000	-	-
1064100500 Nyagwethe Youth Polytechnic (Debt Swap).	Total Funding	-	-	4,200,000	-	-
1064100501 Headquarters		-	-	4,200,000	-	-
1064100800 Mfangano Youth Polytechnic (Debt Swap).	Total Funding	-	-	4,200,000	-	-
1064100801 Headquarters		-	-	4,200,000	-	
1064101100 38 GOK-AfDB TTIs PHASE II.	Total Funding	352,013,157	-	-	1,600,000,000	-

1064101139 GoK-AfDB TVET Phase II - Headquarters	510061 Support To Technical Vocational Education and Training for Relevant Skill	257,013,157	-	-	1,600,000,000	-
1064108500 GoK - China Phase II 134 TTIs Equipping.	Total Funding	10,000,000	-	-	3,000,000,000	-
1064108501 GoK - China Phase II 134 TTIs Equipping	025040 - Technical And Vocational Training Laboratories Project (TIVET Phase II)	10,000,000	-	-	3,000,000,000	-
1065 State Department for University Education	n					
1065100100 Support To Enhancement Of Quality And Relevance In Higher Education.	Total Funding	180,000,000	-	-	200,000,000	-
1065100101 Headquarters	510043 SUPPORT TO ENHANCEMENT OF QUALITY AND RELEVANCE IN HIGHER EDUCATION, SCIE	180,000,000	-	-	200,000,000	-
1065100400 University of Nairobi.	Total Funding	-	2,000,000	6,000,000	-	-
1065100408 Generating Evidence for Population Dynamics		-	2,000,000	6,000,000	-	-
1065104100 Commission for University Education.	Total Funding	180,000,000	-	-	500,000,000	450,000,000
1065104102 Construction of KAIST at Konza Technopolis	024010 Establishment of Kenya Advanced Institute of Science & Technology	-	-	-	500,000,000	-
1065104103 Construction of Centres of Excellence	501131 Eastern and Southern Africa Centres of Excellence	180,000,000	-	-	-	450,000,000
1066 State Department for Early Learning & B	asic Education					
1066100100 School Infrastructure in North Nyamira/ Borabu.	Total Funding	10,000,000	-	-	45,000,000	-
1066100101 Headquarters	018004 School Infrastructure in North Nyamira/ Borabu	10,000,000	-	-	45,000,000	-
1066100500 Early Childhood Development.	Total Funding	•	10,000,000	5,000,000	-	-
1066100501 Headquarters	522023 Early Childhood Development	-	10,000,000	5,000,000	-	-
1066103900 Kenya Secondary Education Quality Improvement Project.	Total Funding	-	-	-	-	2,811,669,353
1066103901 Kenya Secondary Education Quality Improvement Project	501125 Kenya Secondary Education Quality Improvement Project	-	-	-	-	2,811,669,353
1066104200 Wash Access and Utilization.	Total Funding	-	4,000,000	-	-	-
1066104201 Wash Access and Utilization		-	4,000,000	-	-	-

1066104600 Health and Lifeskills Education.	Total Funding	-	3,211,640	7,000,000	-	-
1066104601 Health and Lifeskills Education		-	3,211,640	7,000,000	-	-
1071 The National Treasury						
1071100100 Support to Public Financial Management (PFM-R).	Total Funding	1,140,000,000	-	93,000,000	-	-
1071100101 Headquarters	001009 Support for Public Financial Management (PFM-R)	1,140,000,000	-	93,000,000	-	-
1071100400 Study and Capacity Building III.	Total Funding	-	10,000,000	-	-	-
1071100401 Headquarters	016001 Study and Capacity Building III	-	10,000,000	-	-	-
1071100700 Infrastructure Finance And Public Private Partnership Project (IF-PP	Total Funding	-	-	-	80,778,533	242,335,599
1071100701 Headquarters		-	-	-	80,778,533	242,335,599
1071101300 Technical Support Programme (ERD).	Total Funding	-	-	20,000,000	-	-
1071101301 Headquarters	505048 Technical Support Programme (ERD)	-	-	20,000,000	-	-
1071101400 Regional integration implementation program.	Total Funding	-	-	250,000,000	-	-
1071101401 Headquarters	505060 Regional integration implementation program	-	-	250,000,000	-	-
1071101600 Profit Programme.	Total Funding	30,000,000	-	9,000,000	-	316,000,000
1071101601 Headquarters	526008 Profit Programme	30,000,000	-	9,000,000	-	316,000,000
1071101700 Financial Sector Support Project (FSSP).	Total Funding	-	-	-	145,123,869	721,287,292
1071101701 Headquarters	501106 FINANCIAL SECTOR SUPPORT PROJECT	-	-	-	145,123,869	721,287,292
1071107600 Special Global Fund - Malaria Grant - KEN-M.	Total Funding	400,000,000	1,771,201,219	65,814,599	-	-
1071107601 Special Global Fund - Malaria Grant - KEN-M	503011 Special Global Fund Malaria Grant-KEN-M-TNT	400,000,000	1,771,201,219	65,814,599	-	-

1071107700 Special Global Fund - HIV-AIDS	Total Funding	2,644,446,081	5,193,450,365	363,138,521	_	_
Grant - KEN-H.	Total Lunung	2,044,440,001	3,133,430,303	303,130,321	_	
1071107701 Special Global Fund - HIV-AIDS Grant - KEN-H	503010 Special Global Fund HIV Grant-KEN-H-TNT	2,644,446,081	5,193,450,365	363,138,521	-	-
1071107800 Special Global Fund - TB Grant - KEN-T.	Total Funding	400,000,000	591,245,266	22,904,088	-	-
1071107801 Special Global Fund - TB Grant - KEN-T	503012 Special Global Fund TB Grant-KEN-T-TNT	400,000,000	591,245,266	22,904,088	-	-
1071107900 Infrastructure Finance and Public Private Partnership Project 2.	Total Funding	-	-	-	110,793,875	332,381,625
1071107901 Infrastructure Finance and Public Private Partnership Project 2		-	-	-	110,793,875	332,381,625
1071108000 Social Policy.	Total Funding	-	1,000,000	7,000,000	-	
1071108001 Social Policy		-	1,000,000	7,000,000	-	-
1072 State Department for Planning						
1072100800 Integration and Coordination with ICPD POA-NCAPD.	Total Funding	199,000,000	7,127,400	49,245,416	-	-
1072100801 Headquarters		199,000,000	7,127,400	49,245,416	-	-
1072100900 Data Collection and Data Base Development.	Total Funding	-	8,520,000	58,445,000	-	-
1072100901 Headquarters	519004 Data Collection and Data Base Development	-	8,520,000	58,445,000	-	-
1072101000 M&E Directorate.	Total Funding	-	1,768,000	5,000,000	•	-
1072101001 Headquarters	519017 M&E Directorate	-	1,768,000	5,000,000	-	-
1072101100 Social Policy and Statistics (KNBS).	Total Funding	-	6,000,000	7,000,000	•	-
1072101101 Headquarters	522035 Social Policy and Statistics (KNBS)	-	6,000,000	7,000,000	-	-
1072101200 Social Policy and Research.	Total Funding	-	6,000,000	6,000,000	-	-
1072101201 Headquarters	522067 Social Policy and Research	-	6,000,000	6,000,000	-	-
1072101300 Social Policy (MED).	Total Funding	-	2,000,000	-	-	-
1072101301 Headquarters	522084 Social Policy (MED)	-	2,000,000	-	-	-

1072108500 National Food and Nutrition						
Project - KNBS.	Total Funding	-	-	90,000,000	-	-
1072108501 National Food and Nutrition Project - KNBS		-	-	90,000,000	-	-
1072108600 Child Sensitive Budget Analysis.	Total Funding	-	-	5,000,000	-	-
1072108601 Child Sensitive Budget Analysis		-	-	5,000,000	-	-
1072108700 Making Every Woman and Girl Count.	Total Funding	-	52,985,610	-	-	-
1072108701 Making Every Woman and Girl Count		-	52,985,610	-	-	-
1081 Ministry of Health						
1081101600 Expansion of Wajir Level IV Hospital.	Total Funding	-	-	-	80,000,000	-
1081101601 Expansion of Wajir Level IV Hospital		-	-	-	80,000,000	-
1081101700 KNH Burns and Paediatrics Center.	Total Funding	175,240,000	-	-	470,000,000	-
1081101701 Saudi Fund Contribution	019003 Kenyatta National Hospital	58,413,333	-	-	148,000,000	-
		-	-	-		-
1081101702 OPEC Fund for International Development Contribution	Total Funding	58,413,667	-	-	182,000,000	-
1081101703 BADEA Contribution	512015 Kenyatta National Hospital	58,413,000	-	-	140,000,000	-
		-	-	-		-
1081102100 East Africa Public Laboratory Networking Project.	Total Funding	-	-	-	-	203,030,478
1081102101 East Africa Public Laboratory Networking Project	501071 East Africa Public Laboratory Networking Project	-	-	-	-	203,030,478
1081102500 East Africa's Centres of Excellence for Skills & Tertiary Education.	Total Funding	80,000,000	-	-	800,000,000	100,000,000
1081102501 East Africa's Centres of Excellence for Skills & Tertiary Education	510054 East Africa's Centres of Excellence for Skills and Tertiary Education in	80,000,000	-	-	800,000,000	100,000,000
1081102700 Rongai Hospital Project(Trauma Management Center).	Total Funding	-	-	-	50,757,500	-
1081102701 Rongai Hospital Project(Trauma Management Center)	512020 Rongai Hospital Project	-	-	-	50,757,500	-

	T				<u> </u>	
1081103300 Environmental Health Services.	Total Funding	-	37,400,500	-	-	-
1081103301 Headquarters	522060 Environmental Health Services	-	37,400,500	-	-	-
1081103500 Health System Management.	Total Funding	-	2,600,000,000	-	-	-
1081103501 Health System Management (GAVI Vaccines)	524001 Health System Management	-	2,600,000,000	-	-	-
1081103700 Clinical Waste Disposal System Project.	Total Funding	-	-	-	113,000,000	-
1081103701 Clinical Waste Disposal System Project	007015 Clinical Waste Disposal System Project	-	-	1	113,000,000	-
1081104000 Clinical Laboratory And Radiology Services Improvement.	Total Funding	-	-	-	243,000,000	-
1081104001 Clinical Laboratory And Radiology Services - HeradQuarters	007016 CLINICAL LABORATORY AND RADIOLOGY SERVICES IMPROVEMENT PROJECT	-	-	-	243,000,000	-
1081109500 Construction of a Cancer Centre at Kisii Level 5 Hospital.	Total Funding	20,000,000	-	-	400,000,000	10,000,000
1081109501 Construction of a Cancer Centre at Kisii Level 5 Hospital	512021 Cancer Centre in Kisii Hospital Project	20,000,000	-	-	400,000,000	10,000,000
1081110200 Support to Universal Health Care in the Devolved System in Kenya.	Total Funding	-	-	1,072,833,544	-	-
1081110201 Support to Universal Health Care in the Devolved System in Kenya	001022 Support To Universal Health Care In The Devolved System In Kenya	-	-	1,072,833,544	-	-
1081110300 Transforming Health Systems for Universal Care Project.	Total Funding	-	138,000,000	1,173,703,844	162,000,000	3,446,667,029
1081110301 Transforming Health Systems for Universal Care Project	501120 Transforming health systems for universal care project	-	138,000,000	1,173,703,844	162,000,000	3,446,667,029
1081111300 Special Global Fund HIV Grant KEN-H-TNT.	Total Funding	-	-	1,450,000,000	-	-
1081111301 Special Global Fund HIV Grant KEN-H-TNT	503010 Special Global Fund HIV Grant-KEN-H-TNT	-	-	1,150,000,000	-	-
1081111302 National Aids Control Council	503010 Special Global Fund HIV Grant-KEN-H-TNT	-	-	300,000,000	-	-
1081111400 Special Global Fund Malaria Grant KEN-M-TNT.	Total Funding	-	-	1,150,000,000	-	-

1081111401 Special Global Fund Malaria Grant KEN-M-TNT	503011 Special Global Fund Malaria Grant-KEN-M-TNT	-	-	1,150,000,000	-	-
1081111500 Special Global Fund TB Grant KEN-T-TNT.	Total Funding	-	-	583,987,147	-	-
1081111501 Special Global Fund TB Grant KEN-T-TNT	503012 Special Global Fund TB Grant-KEN-T-TNT	-	-	583,987,147	-	-
1081111700 Upgrading Maternal & New Born Care Units W. Pokot, Marakwet, Makueni.	Total Funding	-	-	-	300,000,000	-
1081111701 Upgrading Maternal & New Born Care Units W. Pokot, Marakwet & Makueni		-	-	-	300,000,000	-
1081111900 PHG-Case Study on Integrated Delivery of Selected NCD.	Total Funding	-	-	150,000,000	-	-
1081111901 PHG-Case Study on Integrated Delivery of Selected NCD		-	-	150,000,000	-	-
1081117700 Development & Implementatn of National Food-Based Dietary Guidelines.	Total Funding	-	14,300,000	-	-	-
1081117701 Development & Implementatn of National Food-Based Dietary Guidelines		-	14,300,000	-	-	-
1081117800 Health Sector Support for Universal Health Coverage.	Total Funding	-	-	-	-	500,000,000
1081117801 Health Sector Support for Universal Health Coverage		-	-	-	-	500,000,000
1091 State Department for Infrastructure						
1091100300 Nuno-Modogashi Road.	Total Funding	507,162,031	-	-	1,504,400,000	-
1091100301 Headquarters	018003 Nuno-Modogashe Road	507,162,031	-	-	300,880,000	-
	019005 Nuno-Modogashe Road	-	-	-	300,880,000	-
	020001 Nuno-Modogashi Road	-	-	-	300,880,000	-
	512017 Nuno-Modogashe Road	-	-	-	300,880,000	-
	513009 Nuno-Modogashe Road	-	-	-	300,880,000	-
1091100500 Dual-ling Of Nairobi- Dagoretti Corner Road Phase 1.	Total Funding	-	300,000,000	-	-	-

1091100501 Headquarters	021118 Dualling of Nairobi - Dagoretti Corner Road (Phase 2)	_	300,000,000	-	_	-
1091101200 Kenya Transport Sector Support Programme.	Total Funding	1,006,151,459	-	-	200,000,000	100,000,000
1091101201 Headquarters	501076 Kenya Transport Sector Support Programme	1,006,151,459	-	-	200,000,000	100,000,000
1091101400 South Sudan Eastern Africa Transport,Trade & Development Facilitatio	Total Funding	562,160,751	-	-	12,047,368,000	2,944,832,000
1091101401 Headquarters	501103 - SOUTH SUDAN EASTERN AFRICA TRANSPORT, TRADE AND DEVELOPMENT FACILITATION	20,000,000	-	-	300,000,000	600,000,000
1091101406 SS-EARTTDFP- Upgrade of Kalobeiyei River?Nadapal (88 km) road	501103 - SOUTH SUDAN EASTERN AFRICA TRANSPORT,TRADE AND DEVELOPMENT FACILITATION	91,500,000	-	-	3,455,200,000	342,800,000
1091101407 SS-EARTTDFP- Upgrade of Lokitaung Junction - Kalobeiyei River 80 km	501103 - SOUTH SUDAN EASTERN AFRICA TRANSPORT,TRADE AND DEVELOPMENT FACILITATION	105,800,000	-	-	3,178,759,680	461,192,320
1091101408 SS-EARTTDFP- Upgrading of Lokitaung Junction to Lodwar (80 km) road	501103 - SOUTH SUDAN EASTERN AFRICA TRANSPORT,TRADE AND DEVELOPMENT FACILITATION	107,097,145	-	-	1,449,200,000	460,800,000
1091101409 SS-EARTTDFP- Replacement of Kainuk Bridge	501103 - SOUTH SUDAN EASTERN AFRICA TRANSPORT,TRADE AND DEVELOPMENT FACILITATION	82,054,980	-	-	933,008,320	321,639,680
1091101410 SS-EARTTDFP- Upgrading of Lodwar- Loichangamatak (50 km) road section	501103 - SOUTH SUDAN EASTERN AFRICA TRANSPORT,TRADE AND DEVELOPMENT FACILITATION	100,283,826	-	-	1,215,600,000	334,000,000
1091101411 SS-EARTTDFP- Upgrading of Loichangamatak - Lokichar (40 km) road	501103 - SOUTH SUDAN EASTERN AFRICA TRANSPORT, TRADE AND DEVELOPMENT FACILITATION	50,424,800	-	-	1,215,600,000	224,400,000
1091101412 SS-EARTTDFP Capacity building and Technical Assistance Programme	501103 - SOUTH SUDAN EASTERN AFRICA TRANSPORT, TRADE AND DEVELOPMENT FACILITATION	5,000,000	-	-	300,000,000	200,000,000
1091101700 Transport Infrastructure for Regional Integration (Merille River-Mar	Total Funding	30,720,000	250,000,000	-	-	-
1091101701 Headquarters		30,720,000	250,000,000	-	-	-
1091102000 Support to Road Sector: Capacity Building Component.	Total Funding	20,000,000	100,000,000	-	-	-
1091102001 Headquarters	505058 Support to Road Sector: Capacity Building Component	20,000,000	100,000,000	-	-	-

1091102300 Kenya Ethiopia (Turbi-Moyale) Road Project Phase III Corridor Ph II.	Total Funding	72,600,000	-	-	70,000,000	-
1091102301 Headquarters	510036 Kenya Ethiopia (Turbi- Moyale) Road Project Phase III Corridor Ph II (Turb	72,600,000	-	-	70,000,000	-
1091102600 Mombasa Mariakani Highway Project.	Total Funding	514,047,396	400,000,000	200,000,000	2,110,140,253	730,502,905
1091102602Dualling of Mombasa - Mariakani Road (Lot 1: Msa - Kwa Jomvu)	510060 Mombasa-Mariakani Highway Project	307,836,596	-	-	1,600,000,000	-
1091102603Dualling of Mombasa - Mariakani Road (Lot 2: Kwa Jomvu - Mariakani)	014068 Regional Mombasa Port Access Road - Mombasa-Mariakani Road 506008 Regional Mombasa Port Access Road - Mombasa-Mariakani	206,210,800	400,000,000	200,000,000	510,140,253	230,502,905 500.000.000
	Road	_	_		_	300,000,000
1091114500 Kibwezi - Mutomo - Kitui Road (B7).	Total Funding	300,000,000	-	-	4,000,000,000	-
1091114501 Kibwezi - Mutomo - Kitui Road (B7)	025041 Upgrading of Kibwezi - Mutomo - Kitui Road	300,000,000	-	-	4,000,000,000	-
1091115400 Isebania - Mukuyu - Kisii - Ahero Road (A1) Lot 1 & 2.	Total Funding	208,579,228	-	-	2,730,262,568	104,094,274
1091115401 Isebania - Mukuyu - Kisii - Ahero Road (A1) Lot 1 & 2	510065 Sirari Corridor Accessibility and Road Safety Improvement Project: Iseban	208,579,228	-	-	2,730,262,568	104,094,274
1091116000 Kitale -Endebes - Suam Road.	Total Funding	220,000,000	-	-	1,500,000,000	-
1091116001 Kitale -Endebes - Suam Road		220,000,000	-	-	1,500,000,000	-
1091116100 Eldoret Town Bypass Road.	Total Funding	505,900,000	-	-	1,500,000,000	-
1091116101 Eldoret Town Bypass Road		505,900,000	-	-	1,500,000,000	-
1091120000 Changamwe-Magongo - Kwa Jomvu (A109L) Road dualling.	Total Funding	53,200,000	1,000,000,000	-	-	-
1091120001 Changamwe-Magongo - Kwa Jomvu (A109L) Road dualling		53,200,000	1,000,000,000	-	-	-
1091123200 Eu Missing Links (Eu Funded 67% & 33% GOK).	Total Funding	300,000,000	70,000,000	-	-	-
1091123201 Eu Missing Links (Eu Funded 67% & 33% GOK)	505057 Nairobi Missing Link Roads and Non-Motorised Transport Facillities	300,000,000	70,000,000	-	-	-
1091123300 Nairobi Outering Roads.	Total Funding	420,000,000	-	20,000,000	1,480,000,000	-

1091123301 Nairobi Outering Roads	510048 Nairobi Outer Ring Road Improvement Project	420,000,000	-	20,000,000	1,480,000,000	-
1091128100 Gilgil - Machinery.	Total Funding	150,000,000	-	-	80,000,000	-
1091128101 Gilgil - Machinery	512022 Gilgil - Machinery Road Project	150,000,000	-	-	80,000,000	-
1091132000 Roads 2000.	Total Funding	383,948,651	584,900,000	-	100,000,000	650,000,000
1091132001 Improvement of Roads In Western Province(R2000)	014039 Roads 2000 (Road maintenance II) Western Province	80,000,000	-	-	50,000,000	200,000,000
1091132002 Improvement of Roads in Central Province(AFD)	016015 Roads 2000 Phase II	220,000,000	-	-	50,000,000	450,000,000
1091132004 EU Eastern Province PH 3	505027 Rural Road Rehabilitation (EC Roads 2000)	83,948,651	584,900,000	-	-	
1091136800 NETIP.	Total Funding	12,000,000	-	-	550,000,000	430,000,000
NETIP- Lot 1 Isiolo - Kula Mawe	501133 North Eastern Transport Improvement Project (NETI)	2,000,000	-	-	70,000,000	80,000,000
1091136802 NETIP- Lot 2 Kula Mawe - Modogashe	501133 North Eastern Transport Improvement Project (NETI)	2,000,000	-	-	100,000,000	70,000,000
1091136803 NETIP- Lot 3 Modogashe - Samatar	501133 North Eastern Transport Improvement Project (NETI)	2,000,000	-	-	100,000,000	70,000,000
1091136804 NETIP- Lot 4 Wajir - Wargetut	501133 North Eastern Transport Improvement Project (NETI)	2,000,000	-	-	100,000,000	70,000,000
1091136805 NETIP- Lot 6 Wargetut - Elwak	501133 North Eastern Transport Improvement Project (NETI)	2,000,000	-	-	80,000,000	70,000,000
1091136806 NETIP- Lot 7 Elwak - Rhamu	501133 North Eastern Transport Improvement Project (NETI)	2,000,000	-	-	100,000,000	70,000,000
1091140200 Mpard Package 3 - Mteza ? Kibundani Section.	Total Funding	200,000,000	-	-	3,800,000,000	200,000,000
1091140201 Mpard Package 3 - Mteza ? Kibundani Section	021073 Mombasa Port Area Roads Development project	200,000,000	-	-	3,800,000,000	200,000,000
1091141900 Kitale-Morpus (KFW).	Total Funding	1,000,000	200,000,000	150,000,000	200,000,000	100,000,000
1091141901 Kitale-Morpus (KFW)	014067 Kenya-South Sudan Link Road: Kitale-Morpus Section	1,000,000	200,000,000	150,000,000	200,000,000	100,000,000
1091142300 EXIM: Nairobi Western Bypass.	Total Funding	150,053,300	-	-	2,500,000,000	
1091142301 EXIM: Nairobi Western Bypass		150,053,300	-	-	2,500,000,000	
1091146100 Rural Roads in Arid and Semi Arid Lands (AFD).	Total Funding	-	35,100,000	-	-	
1091146101 Rural Roads in Arid and Semi Arid Lands (AFD)		-	35,100,000	-	-	
1092 State Department for Transport						

1092100100 Mombasa Port Development						
project.	Total Funding	-	-	-	7,200,000,000	-
1092100101 Headquarters	021064 Mombasa Port Development project	-	-	-	7,200,000,000	-
1092100500 Kenya Transport Sector Support Programme.	Total Funding	30,000,000	-	-	340,000,000	81,000,000
1092100501 Headquarters	501076 Kenya Transport Sector Support Programme	30,000,000	-	-	300,000,000	21,000,000
1092100502 Kenya Civil Aviation Authority	501076 Kenya Transport Sector Support Programme	-	-	-	40,000,000	60,000,000
1092104100 Development of Nairobi to Naivasha Standard Gauge Railway.	Total Funding	-	-	-	38,190,000,000	-
1092104101 Development of Nairobi to Naivasha Standard Gauge Railway	025035 Development of Nairobi to Naivasha Standard Gauge Railway	-	-	-	38,190,000,000	-
1094 State Department for Housing & Urban						
Development						
1094100400 Kisumu Urban Project.	Total Funding	-	-	-	-	779,000,000
1094100401 Headquarters	016016 Kisumu Urban Project	-	-	-	-	779,000,000
1094100600 Kenya Informal Settlements Improvement Project.	Total Funding	210,000,000	-	-	-	1,850,000,000
1094100601 Headquarters		210,000,000	-	-	-	1,850,000,000
1094101800 Nairobi Metropolitan Services Improvement Project (NAMSIP).	Total Funding	300,000,000	-	-	2,480,000,000	370,000,000
1094101801 Nairobi Metropolitan Services Improvement Project (NAMSIP)	501075 Nairobi Metropolitan Service Improvement Project (PPF)	300,000,000	-	-	2,480,000,000	370,000,000
1094105000 Kenya Uban Programme (KenUP).	Total Funding	100,000,000	-	-	-	11,861,000,000
1094105001 Kenya Uban Programme (KenUP)	501121 Kenya Urban Programme (KenUP)	100,000,000	-	-	-	11,861,000,000
1107 Ministry of Water and Sanitation						
1107100100 Kisii Water Supply And Sanitation Project (Bunyunyu Dam).	Total Funding	20,000,000	50,000,000	-	-	-
1107100101 Headquarters	003009 - Kisii Water Supply And Sanitation Project (Bunyunyu Dam)	20,000,000	50,000,000		-	_
1107100200 Water & Sanitation Programme.	Total Funding	-	-	65,000,000	-	_

1107100201 Headquarters	004006 Water & Sanitation Programme	-	-	65,000,000	-	-
1107100600 Rehabilitation of Water and Sanitation - Kirandich.	Total Funding	20,000,000	-	-	100,000,000	-
1107100601 Headquarters	011085 Rehabilitation of Water and Sanitation - Kirandich	20,000,000	-	-	100,000,000	-
1107100800 Water Sector Development (Lake Victoria South).	Total Funding	65,000,000	-	-	800,000,000	-
1107100801 Headquarters	014006 Water Sector Development (Lake Victoria South)	65,000,000	-	-	800,000,000	-
1107101000 Nairobi Water Distribution Network.	Total Funding	80,000,000	-	-	800,000,000	-
1107101001 Headquarters	014053 - Nairobi Water Distribution Network	80,000,000	-	-	800,000,000	-
1107101100 Nairobi Satellite Towns Water and Sanitation Program.	Total Funding	100,000,000	-	-	500,000,000	-
1107101101 Headquarters	014058 Nairobi Satelite Towns Water and Sanitation Program	100,000,000	-	-	500,000,000	-
1107101300 Extension Of Nairobi Water Supply (Northern Collector).	Total Funding	931,300,000	-	-	1,100,000,000	600,000,000
1107101301 Headquarters	016034 Extension Of Nairobi Water Supply (Northern Collector)	931,300,000	-	-	1,100,000,000	600,000,000
1107101400 The Project For Management Of NonRevenue Water In Kenya.	Total Funding	70,000,000	25,000,000	-	-	-
1107101401 Headquarters	021086 The Project For Management Of NonRevenue Water In Kenya	70,000,000	25,000,000	-	-	-
1107101500 The Project On Capacity Development For Effective Flood Management.	Total Funding	-	30,000,000	-	-	-
1107101501 Headquarters	021087 The Project On Capacity Development For Effective Flood Management In FI	-	30,000,000	-	-	-
1107101600 Water & Sanitation Services & Improvement Project (Athi WSB).	Total Funding	270,000,000	-	-	1,050,000,000	855,000,000
1107101601 Athi Water Services Board	501067 Water & Sanitation Services & Improvement Project (Athi WSB)	150,000,000	-	-	1,050,000,000	725,000,000
1107101602 Lake Victoria North Water Services Board	501067 Water & Sanitation Services & Improvement Project (Athi WSB)	60,000,000	-	-	-	30,000,000

1107101603 Coastal Water Services Board	501067 Water & Sanitation Services & Improvement Project (Athi WSB)	60,000,000	-	-	-	100,000,000
1107101700 Water Security and Climate Resilience (Project Advanced).	Total Funding	1,350,000,000	160,000,000	113,350,000	2,500,000,000	1,500,000,000
1107101702 Kenya Water Security Climate Resilience Project (KWSCRP)	014061 Kenya Water Security & Climate Resilience Project (KWSCRP)	700,000,000	160,000,000	113,350,000	1,200,000,000	600,000,000
1107101703 Coastal Region Water Security & Climate Resilience Project (CRWSCRP)	501123 Kenya Coastal Water Security and Climate Resilience Project (KCWSCRP)	650,000,000	-	-	1,300,000,000	900,000,000
1107101900 Kenya Urban Water And Sanitation OBA Project.	Total Funding	80,000,000	-	800,000,000	-	-
1107101901 Headquarters	501102 Kenya Urban Water And Sanitation OBA Project	80,000,000	-	800,000,000	-	-
1107102400 Rehabilitation Of Water Supply And Sewerage For Oloitokitok Town.	Total Funding	38,000,000	-	-	200,000,000	-
1107102401 Headquarters	512019 REHABILITATION OF WATER SUPPLY AND SEWERAGE FOR OLOITOKITOK TOWN	38,000,000	-	-	200,000,000	-
1107102600 Upper Tana Natural Resources Management Project.	Total Funding	250,000,000	-	-	100,000,000	700,000,000
1107102601 Headquarters	526009 Upper Tana Natural Resources Management Project	250,000,000	-	-	100,000,000	700,000,000
1107102700 Itare Dam Water Project.	Total Funding	-	-	-	100,000,000	-
1107102701 Itare Dam Water Project - Headquarters	011133 Itare Dam Project	-	-	-	100,000,000	-
1107102800 Kajiado Rural Water Supply.	Total Funding	-	-	-	105,000,000	-
1107102801 Kajiado Rural Water Supply - Headquarters	007017 KAJIADO RURAL WATER SUPPLY PROJECT	-	-	-	105,000,000	-
1107103300 Migori- Homa bay Wastewater (Trilateral Program).	Total Funding	10,000,000	50,000,000	-	-	-
1107103301 Migori- Homa bay Wastewater (Trilateral Program)		10,000,000	50,000,000	-	-	-
1107103400 Kisumu water supply LVWATSAN.	Total Funding	30,000,000	450,000,000	-	-	-
1107103401 Kisumu water supply	016038 Lake Victoria Water and Sanitation Project (LVWATSAN)	30,000,000	450,000,000	-	-	-

	T					
1107104400 Kiambere -Mwingi Water Supply and sanitation project.	Total Funding	5,000,000	-	-	50,000,000	-
1107104401 Kiambere -Mwingi Water Supply and sanitation project	011084 Rehabilitation of Water and Sanitation-Kiambere	5,000,000	-	-	50,000,000	-
1107104900 Up-scaling of Basic Sanitation for the Urban Poor (UBSUP).	Total Funding	20,000,000	-	70,000,000	-	-
1107104901 Up-scaling of Basic Sanitation for the Urban Poor (UBSUP)		20,000,000	-	70,000,000	-	-
1107105000 Water Supply and Sanitation for the Urban Poor.	Total Funding	85,000,000	250,000,000	-	-	-
1107105001 Water Supply and Sanitation for the Urban Poor	014012 Water Sector Trust Fund (Phase III)	85,000,000	250,000,000	-	-	-
1107105100 Support to Equitable Access to quality water.	Total Funding	50,000,000	-	10,000,000	-	-
1107105101 Support to Equitable Access to quality water	006009 Water and Sanitation Programme	50,000,000	-	10,000,000	-	-
1107105200 Green Growth and Employment Creation-Access to and Management of the.	Total Funding	80,000,000	-	730,000,000	-	-
1107105201 Green Growth and Employment Creation-Access to and Management of the	001021 Green Growth and Employment Programme	80,000,000	-	730,000,000	-	-
1107105300 Vihiga Cluster Project-Belgium funding .	Total Funding	20,000,000	-	-	150,000,000	-
1107105301 Vihiga Cluster Project-Belgium funding	007020 Vihiga Cluster Water Supply Project	20,000,000	-	-	150,000,000	-
1107107100 Nairobi Metro Area Bulk Water Sources- Ruiru II Dam.	Total Funding	50,000,000	-	-	4,300,000,000	-
1107107101Nairobi Metro Area Bulk Water Sources- Ruiru II Dam	016037 Ruiru II Dam Water Supply Project	50,000,000	-	-	4,300,000,000	-
1107107400 Mavoko Water Supply.	Total Funding	105,000,000	-	-	650,000,000	•
1107107401Mavoko Water Supply	007021 Mavoko Water Supply	105,000,000	-	-	650,000,000	-
1107107800 Kenya Towns Sustainable Water Supply and Sanitation Programme- Rift .	Total Funding	450,000,000	-	-	1,500,000,000	-
1107107801Kenya Towns Sustainable Water Supply and Sanitation Programme- Rift V	510068 Kenya Towns Water and Sanitation Program	450,000,000	-	-	1,500,000,000	-

	1					
1107107900 Kenya Towns Sustainable Water Supply and Sanitation Programme-Tana.	Total Funding	900,000,000	-	-	1,700,000,000	-
1107107901Kenya Towns Sustainable Water Supply and Sanitation Programme-Tana	510068 Kenya Towns Water and Sanitation Program	900,000,000	-	-	1,700,000,000	-
1107108100 Thika & Githunguri Water and Sanitation Project.	Total Funding	10,000,000	23,000,000	-	-	-
1107108101Thika & Githunguri Water and Sanitation Project	001023 Feasibility & Design Study for Thika & Githunguri Water & Sanitation	10,000,000	23,000,000	-	-	-
1107109900 Ithanga Water Supply.	Total Funding	28,000,000	-	-	800,000,000	-
1107109901 Ithanga Water Supply	007019 Ithanga Water Supply Project	28,000,000	-	-	200,000,000	-
	007023 Ithanga Water Supply Project Phase II	-	-	-	600,000,000	-
1107111400 Kenya Towns Sustainable Water Supply & Sanitation Programme - Athi.	Total Funding	350,000,000	-	-	1,800,000,000	-
1107111401 Kenya Towns Sustainable Water Supply & Sanitation Programme - Athi	510068 Kenya Towns Water and Sanitation Program	350,000,000	-	-	1,800,000,000	-
1107111700 Karimenu II Dam Water Supply Project.	Total Funding	1,000,000,000	-	-	2,000,000,000	-
1107111701 Karimenu II Dam Water Supply Project	025039 Karimenu II Dam	1,000,000,000	-	-	2,000,000,000	-
1107111800 Lake Nakuru Biodiversity Conservation Project.	Total Funding	50,000,000	150,000,000	-	-	-
1107111801 Lake Nakuru Biodiversity Conservation Project	014065 Lake Nakuru Biodiversity Conservation Project	50,000,000	150,000,000	-	-	-
1107112000 WASH Access and Utilisation	Total Funding		41,537,900	-	-	-
1107112001 WASH Access and Utilisation		-	41,537,900		-	
1107112300 Ending Drought Emergencies: Support To Drought Risk Management.	Total Funding	80,000,000	-	630,000,000	-	-
1107112301 Ending Drought Emergencies: Climate- Proofed Infrastructure	505065 Ending Drought Emergencies: Support to Drought Risk Management	80,000,000	-	630,000,000	-	-
1107112700 Water and Sanitation Development Project (WSDP).	Total Funding	58,700,000	-	-	1,450,000,000	2,400,000,000

1107112701 Water and Sanitation Development Project (WSDP)	501136 Water and Sanitation Development Project	58,700,000	-	-	1,450,000,000	2,400,000,000
1107113500 Homa Bay Water Supply Improvement Project.	Total Funding	20,000,000	-	-	200,000,000	-
1107113501 Homa Bay Water Supply Improvement Project	007022 Homabay Cluster Water Supply Project	20,000,000	-	-	200,000,000	-
1107114200 Saudi Water Fund for Development.	Total Funding	-	200,000,000	-	-	-
1107114201 Saudi Water Fund for Development		-	200,000,000	-	-	-
1107115200 Thwake MultiPurpose Water Development Program Phase I.	Total Funding	1,798,000,000	-	-	4,000,000,000	100,000,000
1107115201 Headquarters	510049 Thwake MultiPurpose Water Development Program Phase I	1,798,000,000	-	-	4,000,000,000	100,000,000
1107115600 Improvement of Drinking Water & Sanitation Systems in Mombasa.	Total Funding	30,000,000	-	-	50,000,000	20,000,000
1107115601 Improvement of Drinking Water & Sanitation Systems in Mombasa		30,000,000	-	-	50,000,000	20,000,000
1108 Ministry of Environment and Forestry						
1108100200 Lake Victoria Environment Management Project (LVEMP Phase 11).	Total Funding	26,000,000	-	-	-	100,000,000
1108100201 Headquarters		26,000,000	-	-	-	100,000,000
1108100500 Low Emission And Climate Resilient Development In Kenya.	Total Funding	-	100,000,000	-		-
1108100501 Headquarters		-	100,000,000	-	-	-
1108100600 Phasing out Ozone Depleting Substances Project Operationalized	Total Funding	1,000,000	-	15,000,000	-	-
1108100601 Headquarters	521009 Phasing out Ozone Depleting Substances Project Operationalized.	1,000,000	-	15,000,000	-	-
1108100700 Support to Kenya for the Revision of the NBSAPs and Development of F.	Total Funding	5,000,000	-	9,090,900	-	-
1108100701 Headquarters		5,000,000	-	9,090,900	-	-
1108102200 Green Growth & Employment.	Total Funding	33,000,000	-	201,000,000	-	-

1108102203 Green Growth - NEMA	001021 Green Growth and Employment Programme	11,000,000	-	201,000,000	-	-
1108102500 Sound Chemicals Management Mainstreaming & UPOPs Reduction in Kenya.	Total Funding	30,000,000	70,000,000	47,000,000	-	-
1108102501 Sound Chemicals Management Mainstreaming & UPOPs Reduction in Kenya	517107 Sound Chemicals Management Mainstreaming & UPOPs Reduction in Kenya	30,000,000	70,000,000	47,000,000	-	-
1108103300 National Action Plan for Artisanal Small-Scale Gold Mining	Total Funding	-	-	19,000,000	-	-
1108103301 National Action Plan for Artisanal Small- Scale Gold Mining	521015 National Action Plan on Artisanal and Small-Scale Gold Mining (ASGM)	-	-	19,000,000	-	-
1108103400 Development Of Drought Tolerant Trees for Adaptation to Climate Chan.	Total Funding	-	100,000,000	370,352,500	-	-
1108103401 Headqaurters		-	100,000,000	370,352,500	-	-
1108103600 Kenya's Water Tower Protection & Climate Change (WaTER) Programme.	Total Funding	30,000,000	1,279,000,000	-	-	-
1108103601 Kenya's Water Tower Protection & Climate Change (WaTER) Programme-HQ	505062 Water Tower Protection & Climate Change Mitigation & Adaptation (WATER)	30,000,000	1,279,000,000	-	-	-
1108105000 Capacity Development Project for Sustainable Forest Management.	Total Funding	89,000,000	335,000,000	-	-	-
1108105001 Capacity Development Project for Sustainable Forest Management - HQ	021110 Capacity Development Project For Sustainable Forest Management	89,000,000	335,000,000	-	-	-
1108106000 Implementation of the FCPF REDD+Readiness.	Total Funding	-	130,000,000	-	-	-
1108106001 Implementation of the FCPF REDD+Readiness		-	130,000,000	-	-	-
1108106200 National Report on the Convention on Biological Diversity (CBD).	Total Funding	-	-	10,000,000	-	_
1108106201 National Report on the Convention on Biological Diversity (CBD)		-	-	10,000,000	-	-

1108106300 Green Zones Development Support Project Phase II.	Total Funding	-	-	-	300,000,000	200,000,000
1108106301 Green Zones Development Support Project Phase II		-	-	-	300,000,000	200,000,000
1108106400 Capacity Building for Control of Movement of Hazardous Wastes & Chem.	Total Funding	-	-	15,000,000	-	-
1108106401 Capacity Building for Control of Movement of Hazardous Wastes & Chemi		-	-	15,000,000	-	-
1108106500 Strengthen National Institutions to Enhance Minamata and the Saicm.	Total Funding	-	-	9,000,000	-	-
1108106501 Strengthen National Institutions to Enhance Minamata and the Saicm		-	-	9,000,000	-	-
1122 State Department for Information						
Communication Technology						
1122100100 Supply and Installation of an Internet Based 4000 Network.	Total Funding	117,600,000	-	-	1,000,000,000	-
1122100101 Headquarters	007011 Supply and Installation of an Internet Based 4000 Network	117,600,000	-	-	1,000,000,000	-
1122100300 East African Trade and Transport Facilitation Project.	Total Funding	-	-	-	-	200,000,000
1122100301 East African Trade and Transport Facilitation Project - Headquarters	501103 - SOUTH SUDAN EASTERN AFRICA TRANSPORT, TRADE AND DEVELOPMENT FACILITATION	-	-	-	-	200,000,000
1122100400 NOFBI II.	Total Funding	100,585,886		-	261,000,000	-
1122100401 NOFBI II - Headquarters	025021 NOFBI AND E-Government Expansion Project	100,585,886	-	-	261,000,000	-
1122100500 NOFBI Phase II Expansion.	Total Funding	84,000,000	-	-	3,800,000,000	-
1122100501 NOFBI Phase II Expansion - Headquarters	025034 NOFBI Phase II Expansion Project	84,000,000	-	-	3,800,000,000	-
1122101400 Konza ECPF.	Total Funding	-	-	-	7,200,000,000	-
1122101401 Konza ECPF	011138 Konza Technopolis City Project	-	-	-	7,200,000,000	-
1122101800 Konza data Center & Smart City Facilities.	Total Funding	80,000,000	-	-	5,000,000,000	-
1122101801 Konza data Center & Smart City Facilities	011138 Konza Technopolis City Project	80,000,000	-	-	5,000,000,000	-

1152 Ministry of Energy						
1152100200 Nanyuki-Isiolo-Meru.	Total Funding	1,000,000,000	-	-	255,000,000	-
1152100201 Headquarters	007010 Nanyuki-Isiolo-Meru	1,000,000,000	-	-	255,000,000	-
1152100300 SonduHomabay Ndhiwa Awendo Electrification Project.	Total Funding	600,000,000	-	-	500,000,000	-
1152100301 Headquarters	007014 SonduHomabay Ndhiwa Awendo Electrification Project	600,000,000	-	-	500,000,000	-
1152100500 Bogoria Silali Geothermal Project.	Total Funding	500,000,000	-	-	1,500,000,000	-
1152100501 Headquarters	014052 Bogoria Silali Geothermal Project	500,000,000	-	-	1,500,000,000	-
1152100800 Olkaria I and IV.	Total Funding	-	-	-	-	3,000,000,000
1152100801 Headquarters	506001 Olkaria I and IV Project (GDC)	-	-	-	-	3,000,000,000
1152101000 Nairobi 220KV Ring.	Total Funding	125,000,000	-	-	2,439,000,000	-
1152101001 Headquarters	016021 Nairobi 220KV Ring	125,000,000	-	-	2,439,000,000	-
1152101100 The Scaling - Up Access To Energy Project.	Total Funding	-	-	-	300,000,000	-
1152101101 Headquarters	016033 The Scaling - Up Access To Energy Project	-	-	-	300,000,000	-
1152101300 Olkaria Lessos Kisumu Power Lines Construction Project.	Total Funding	1,800,000,000		-	664,000,000	642,000,000
1152101301 Headquarters	021068 Olkaria Lessos Kisumu Power Lines Construction Project	1,800,000,000	-	-	664,000,000	642,000,000
1152101600 Nairobi 132kv And 66kv Network Upgrade And Reinforcement.	Total Funding	-	-	-	950,000,000	-
1152101601 Headquarters	025029 Nairobi 132kv And 66kv Network Ugrade And Reinforcement	-	-	-	950,000,000	-
1152101800 Eastern Electricity Highway Project (Ethiopia- Kenya Interconnector).	Total Funding	437,000,000	-	-	21,250,000,000	-
1152101801 Headquarters		437,000,000	-	-	21,250,000,000	-
	016035 Eastern Electricity Highway Project (Ea Interconnector EthiopiaKenya)	-	-	-	506,000,000	-

	501093 Eastern Electricity Highway Project (Ethiopia- Kenya				10,740,000,000	
	Interconnector)	-	-	-	10,740,000,000	-
	510038 Eastern Africa Inter- connector (Ethiopa-Kenya)	-	-	-	677,000,000	-
1152102700 Last Mile Electricity Connectivity.	Total Funding	2,000,000,000	-	-	3,380,000,000	120,000,000
1152102701 Headquarters	510053 Last Mile Electricity Connectivity 510067 Last Mile Connectivity -	2,000,000,000	-	-	1,000,000,000	-
	Phase II	-	-	-	2,380,000,000	120,000,000
1152103000 Kenya Development of Solar Power Plants (Garissa).	Total Funding	-	-	-	380,000,000	-
1152103001 Garissa 50MW Project Headquarters	025033 Kenya Development of Solar Power Plant in Garissa Project 50MW	-	-	-	380,000,000	-
1152103100 Multi-National Kenya-TZ Power Interconnection Project.	Total Funding	720,000,000	-	-	1,000,000,000	-
1152103101 Kenya Component - Headquarters	510062 MULTINATIONAL KENYA TANZANIA POWER INTERCONNECTION PROJECT (KENYA COMPONE	720,000,000	-	-	1,000,000,000	-
1152103200 Kenya Electricity Modernization Project.	Total Funding	8,000,000	-	-	1,218,000,000	5,450,000,000
1152103201 Kenya Electricity Modernization Project - HQ	501114 Kenya Electricity Modernisation Project	8,000,000	-	-	-	113,000,000
1152103202 Kenya Power and Lighting Company	501114 Kenya Electricity Modernisation Project	-	-	-	868,000,000	5,337,000,000
1152103203 Rural Electrification Agency (REA)	501114 Kenya Electricity Modernisation Project	-	-	-	350,000,000	-
1152104000 Machakos - Konza - Kajiado - Namanga.	Total Funding	250,000,000	-	-	69,000,000	-
1152104001 Machakos - Konza - Kajiado - Namanga	023001 KETRACO Transmission Lines	250,000,000	-	-	69,000,000	-
1152104400 Electrification of Public Facilities.	Total Funding	46,000,000	-	-	920,000,000	-
1152104401 Electrification of Public Facilities	019004 Rural Electrification Project	46,000,000	-	-	230,000,000	-
	020002 Rural Electrification Project	-	-	-	230,000,000	-
	512018 Rural Electrification Project	-	-	-	230,000,000	-
	513010 Rural Electrification Project	-	-	-	230,000,000	-

		I	ı			
1152104800 Olkaria V (Geothermal).	Total Funding	-	-	-	719,000,000	-
1152104801 Olkaria V (Geothermal)	021108 Olkaria V Geothermal Power Development Project	-	-	-	719,000,000	-
E1152107100 Nairobi City Centre E.H.V & 66KV Network Upgrade & Reinforcement.	Total Funding	-	-	-	2,500,000,000	-
E1152107101 Nairobi City Centre E.H.V & 66KV Network Upgrade & Reinforcement	025036 Nairobi City Centre E.H.V and 66KV Network Upgrade and Reinforcement	-	-	-	2,500,000,000	-
1152107200 Retrofitting of Mini Grids.	Total Funding	•	-	-	191,000,000	-
1152107201 Retrofitting of Mini Grids	016036 Retrofitting of Mini Grids	-	-	-	191,000,000	-
1152107800 Kenya Power Distribution System Modernization & Strengthening Project	Total Funding	50,000,000	-	-	76,000,000	-
1152107801 Kenya Power Distribution System Modernization & Strengthening Project		50,000,000	-	-	76,000,000	-
1152108700 Rabai - Kilifi Transmission Line.	Total Funding	-	-	-	400,000,000	-
1152108701 Rabai - Kilifi Transmission Line		-	-	-	400,000,000	-
1162 State Department for Livestock.						
1162100100 Regional Pastoral Livelihood Resilience project.	Total Funding	180,000,000	_			
		,,		-	271,200,000	805,567,474
1162100101 Headquarters	501094 Regional Pastoral Livelihood Resilience project	180,000,000	-	-	271,200,000 271,200,000	
1162100101 Headquarters 1162100400 Smallholders Dairy Commercialization Programme.			-	2,200,000	, ,	805,567,474
1162100400 Smallholders Dairy	Resilience project	180,000,000	- - -	2,200,000 2,200,000	271,200,000	805,567,474 280,194,864
1162100400 Smallholders Dairy Commercialization Programme.	Resilience project Total Funding 526005 Smallholders Dairy	180,000,000 82,000,000	- - -	, ,	271,200,000 304,037,662	805,567,474 280,194,864
1162100400 Smallholders Dairy Commercialization Programme. 1162100401 Headquarters 1162100500 Livestock Value Chain Support	Total Funding 526005 Smallholders Dairy Commecialization Pogramme	180,000,000 82,000,000 82,000,000	- - - -	, ,	271,200,000 304,037,662 304,037,662	280,194,864
1162100400 Smallholders Dairy Commercialization Programme. 1162100401 Headquarters 1162100500 Livestock Value Chain Support Project.	Resilience project Total Funding 526005 Smallholders Dairy Commecialization Pogramme Total Funding 043002 Modernization of Agriculture	180,000,000 82,000,000 82,000,000	- - - - 100,000,000	, ,	271,200,000 304,037,662 304,037,662 555,000,000	805,567,474 280,194,864
1162100400 Smallholders Dairy Commercialization Programme. 1162100401 Headquarters 1162100500 Livestock Value Chain Support Project. 1162100501 Livestock Value Chain Support Project 1162104300 Livestock Programming for	Resilience project Total Funding 526005 Smallholders Dairy Commecialization Pogramme Total Funding 043002 Modernization of Agriculture in Kenya	180,000,000 82,000,000 82,000,000	- - - - 100,000,000	, ,	271,200,000 304,037,662 304,037,662 555,000,000	805,567,474 805,567,474 280,194,864 280,194,864

1165100600 Support To Improvement Of	Total Funding	_	-	38,000,000	_	-
Added Value To Coffee. 1165100601 Headquarters	016026 SUPPORT TO IMPROVEMENT OF ADDED VALUE TO COFFEE	1	-	38,000,000	-	-
1165102400 Drought Resilience and Sustainable Livelihood Programme in Horn of A	Total Funding	60,034,000	-	-	892,476,016	160,570,900
1165102401 Headquarters	510042 Drought Resilience and Sustainable Livelihood Programme in Horn of Africa	60,034,000	-	-	892,476,016	160,570,900
1165102900 Kenya Cereal Enhancement Programme (KCEP).	Total Funding	20,000,000	27,970,662	546,214,000	345,455,455	1,213,786,000
1165102901 Headquarters	526011 KCEP II Climate Resilient Agricultural Livelihoods (CRAL)	20,000,000	27,970,662	546,214,000	345,455,455	1,213,786,000
1165104700 Rice Based Marketing Agriculture Promotion Project (RICEMAP).	Total Funding	14,736,850	65,000,250	-	-	-
1165104701 Rice Based Marketing Agriculture Promotion Project (RICEMAP)		14,736,850	65,000,250	-	-	-
1165105000 Smallholder Horticulture Empowerment Project (SHEP Plus).	Total Funding	17,250,000	45,000,000	-	-	-
1165105001 Smallholder Horticulture Empowerment Project (SHEP Plus)	021026 Small holder horticultural empowerment project	17,250,000	45,000,000	-	-	-
1165105100 Small Scale Irrigation and Value Addition Project.	Total Funding	34,302,200	532,961,979	94,052,109	721,408,210	76,609,730
1165105101 Small Scale Irrigation and Value Addition Project	510063 Small Scale Irrigation and Value Addition Project (SIVAP)	34,302,200	532,961,979	94,052,109	721,408,210	76,609,730
1165105300 Kenya Climate Smart Agriculture Project (KCSAP).	Total Funding	45,126,812	-	-	58,640,789	2,796,324,478
1165105301 Kenya Climate Smart Agriculture Project (KCSAP)	501124 Kenya Climate Smart Agriculture Project (KCSAP)	45,126,812	-	-	58,640,789	2,796,324,478
1165106200 National Agricultural & Rural Inclusivity Project (NARIGP).	Total Funding	49,148,988	-	-	100,000,000	3,630,328,422
1165106201 National Agricultural & Rural Inclusivity Project (NARIGP)	501112 National Agriculture and Rural Inclusive growth Project (NARIGP)	49,148,988	-	-	100,000,000	3,630,328,422

1165106300 Agricultural Sector Development Support Programme II (ASDSP II).	Total Funding	228,051,150	-	1,190,000,000	-	-
1165106301 Agricultural Sector Development Support Programme II (ASDSP II)	004020 Agricultural Sector Development Support Programme (ASDSP) Phase II	228,051,150	-	1,190,000,000	-	-
1165106800 Rural Livelihoods Adaptation to Climate Change (RLACC).	Total Funding	-	60,001,000	74,000,000	-	-
1165106801 Rural Livelihoods Adaptation to Climate Change (RLACC)		-	60,001,000	74,000,000	-	-
1165106900 Enable Youth Kenya Programme.	Total Funding	30,000,000	-	-	250,000,000	51,100,000
1165106901 Enable Youth Kenya Programme - HQ		30,000,000	-	-	250,000,000	51,100,000
1166 State Department for Fisheries, Aquaculture & the Blue Economy						
1166101300 Aquaculture Business Development Project (ABDP).	Total Funding	205,973,260	25,000,000	-	146,673,103	156,203,852
1166101301 Aquaculture Business Development Project (ABDP)		205,973,260	25,000,000	-	146,673,103	156,203,852
1166101400 Kenya Marine Fisheries & Socio- Economic Development Project.	Total Funding	60,000,000	-	-	-	70,000,000
1166101401 Kenya Marine Fisheries & Socio-Economic Development Project	501135 Kenya Marine Fisheries and Socio-Economic Development	60,000,000	-	-	-	70,000,000
1167 State Department for Irrigation						
1167100200 Small Holder Irrigation Programme.	Total Funding	20,000,000	200,000,000	-	150,000,000	-
1167100202 Smallholder Irrigation Programme Mt. Kenya Region Phase IV		20,000,000	200,000,000	-	150,000,000	-
1167100400 Bura Irrigation Scheme.	Total Funding	650,000,000	-	-	100,000,000	-
1167100401 Bura Irrigation Headquarters	018001 Bura Irrigation Scheme	650,000,000	-	-	100,000,000	-
1167100900 Mwea Irrigation Development project (Thiba Dam and Irrigation Area).	Total Funding	200,000,000	-	-	882,556,674	905,000,000
1167100901 Mwea Irrigation Development project (Thiba Dam and Irrigation Area)	021066 Mwea Irrigation Development Project	200,000,000	-	-	882,556,674	905,000,000
1167101000 Rwabura Irrigation Development Project.	Total Funding	40,000,000	-	-	530,000,000	-

1167101001 Rwabura Irrigation Development Project		40,000,000	-	-	530,000,000	-
1168 State Department for Agricultural Research						
1168100100 Science and Technology Research Programme Support (SATREPS).	Total Funding	4,500,000	45,000,000	-	-	
1168100101 Science and Technology Research Programme Support (SATREPS)		4,500,000	45,000,000	-	-	-
1168100500 Climate Smart Agricultural Productivity Project (CS-APP).	Total Funding	28,500,000	-	250,000,000	-	-
1168100501 Climate Smart Agricultural Productivity Project (CS-APP)		28,500,000	-	250,000,000	-	-
1175 State Department for Industrialization						
1175101100 Modernisation of RIVATEX.	Total Funding	300,000,000	-	-	604,000,000	-
1175101101 Modernisation of RIVATEX	023005 Upgrading of Rift Valley Textiles (RIVATEX) Factory Project	-	-	-	604,000,000	-
1175102500 Kenya Youth Empowerment and Opportunities Project.	Total Funding	-	-	-	-	604,000,000
1175102501 Kenya Youth Empowerment and Opportunities Project	501113 Kenya Youth Employment and Opportunities Project	-	-	-	-	604,000,000
1175102900 Kenya Industry and Entreprenuership Project.	Total Funding	50,000,000	-	-	-	180,000,000
1175102901 Kenya Industry and Entreprenuership Project		50,000,000	-	-	-	180,000,000
1175103000 Development of Various Small and Medium Enterprises (SMEs) in Kenya.	Total Funding	-	-	-	550,000,000	-
1175103001 Development of Various Small and Medium Enterprises (SMEs) in Kenya		-	-	-	550,000,000	-
1184 State Department for Labour						
1184100500 Establishment of National Labour Market Information System (LMIS).	Total Funding	38,400,000	-	-	-	300,000,000
1184100501 Establishment of National Labour Market Information System (LMIS)	501113 Kenya Youth Employment and Opportunities Project	38,400,000	-	-	-	300,000,000
1184101800 Kenya Youth Empowerment and Opportunities Project.	Total Funding	-	-	-	-	2,370,000,000
1184101801 Kenya Youth Empowerment and Opportunities Project	501113 Kenya Youth Employment and Opportunities Project	-	-	-	-	2,370,000,000

						1
1184102600 Capacity Devlp't of the National Industrial Training Authority (NITA.	Total Funding	19,000,000	200,000,000	-	-	-
1184102601 Capacity Devlp't of the National Industrial Training Authority (NITA)		19,000,000	200,000,000	-	-	-
1185 State Department for Social Protection, P	ensions & Senior Citizens Affairs	5				
1185100200 Integrated Protective Services.	Total Funding	-	74,000,000	6,000,000	-	-
1185100201 Headquarters		-	74,000,000	6,000,000	-	-
1185104000 Kenya Social and Economic Inclusion Project.	Total Funding	-	365,569,200		-	1,789,000,000
1185104001 Kenya Social and Economic Inclusion Project		-	365,569,200	-	-	1,789,000,000
1193 State Department for Petroleum						
1193100100 Kenya Petroleum Technical Assistance Project (KEPTAP).	Total Funding	-	164,232,000	165,500,000	1,079,821,100	384,549,800
1193100101 Headquarters	501099 Kenya Petroleum Technical Assistance Project (KEPTAP)	-	164,232,000	165,500,000	1,079,821,100	384,549,800
1203 State Department for Wildlife						
1203100400 Conservation of Biodiversity in Northern Kenya - FRANCE.	Total Funding	82,000,000	269,000,000	-	-	
1203100401 Conservation of Biodiversity in Northern Kenya - FRANCE - HQ		82,000,000	269,000,000	-	-	-
1212 State Department for Gender						
1212100600 Enhancing Gender Mainstreaming & Women Empowerment.	Total Funding	-	37,652,764	-	-	-
1212100601 Enhancing Gender Mainstreaming & Women Empowerment		-	37,652,764	-	-	-
1212100700 Gender Based Violence & Reproductive Health Rights.	Total Funding	2,400,000	-	12,000,000	-	-
1212100701 Gender Based Violence & Reproductive Health Rights		2,400,000	-	12,000,000	-	-
1212100800 Child Protection, Legal and Policy Reforms.	Total Funding	-	2,000,000	-	-	-
1212100801 Child Protection, Legal and Policy Reforms		-	2,000,000	-	-	-

1214 State Department for Youth						
1214100100 Kenya Youth Empowerment.	Total Funding	-	-	-	-	2,387,240,000
1214100101 Headquarters		-	-	-	-	2,387,240,000
1214100900 Youth Empowerment.	Total Funding	-	-	7,000,000	-	-
1214100901 Youth Empowerment		-	-	7,000,000	-	-
1222 State Department for Regional and Northe	ern Corridor Development					
1222100800 Arror Multi-Purpose Dam Project.	Total Funding	45,850,000	-	-	100,000,000	-
1222100801 Arror Multi-Purpose Dam Project - Headquarters	011140 Arror Multipurpose Dam	45,850,000	-	-	100,000,000	-
1252 State Law Office and Department of Justi	се					
1252102100 Child Protection Legal and Policy Reform.	Total Funding	-	4,000,000	-	-	-
1252102101 Child Protection Legal and Policy Reform		-	4,000,000	-	-	-
1261 The Judiciary						
1261100100 Judiciary Performance Improvement (PPF).	Total Funding	-	-	-	1,500,000,000	1,095,000,000
1261100101 Headquarters	501064 Judiciary Performance Improvement (PPF)	-	-	-	1,500,000,000	1,095,000,000
1291 Office of the Director of Public Prosecution	ns					
1291101000 UNFPA 8th Country Programme on FGM.	Total Funding	-	-	3,615,000	-	-
1291101001 UNFPA 8th Country Programme on FGM		-	-	3,615,000	-	-
1291101400 Child Protection and Legal Policy Reform.	Total Funding	-	3,500,000	-	-	-
1291101401 Child Protection and Legal Policy Reform		-	3,500,000	-	-	-
Grand Total External Resources (Loans and Grants	Kshs)	34,537,381,200.00	9,171,731,755.00	13,297,112,323.00	193,617,943,207.00	60,489,218,046.00

2.6 Summary of External Funding by MTEF Sector

During 2019/20 Financial Year, the External Resources were allocated to all Medium Term Expenditure Framework budget sectors as per the agreements amounting to Kshs. 294,480,376,204. Energy, Infrastructure and ICT sector has the highest share of the resources amounting to Kshs. 173,340,702,900 where Kshs. 169,700,970,900 was loans and Kshs. 3,639,732,000 was grants. This represents 58% of the total External Resources while the second sector is Environment Protection, Water and Natural resources. The sector with least allocation of external resources allocation is General Economic and Commercial Affairs with 0.6% of the total external resources.

Table VI: Summary of External Funding by MTEF Sector 2019/2020

MTEF Sector	Vote	Appropriations	s in Aid	Revenue		Vote Total	Percentage
		GRANTS	LOANS	GRANTS	LOANS		
0100000 Agriculture, Rural & Urban Development	1162 State Department for Livestock.	100,000,000	1,130,237,662	2,200,000	1,085,762,338	2,318,200,000	5.427
	1165 State Department for Crop Development	730,933,891	2,367,980,470	1,942,266,109	7,928,719,530	12,969,900,000	
	1166 State Department for Fisheries, Aquaculture & the Blue Economy	25,000,000	146,673,103	-	226,203,852	397,876,955	
	1168 State Department for Agricultural Research	45,000,000	-	250,000,000	-	295,000,000	
	Sector Total	900,933,891	3,644,891,235	2,194,466,109	9,240,685,720	15,980,976,955	
0200000 Energy, Infrastructure And ICT	1091 State Department for Infrastructure	2,940,000,000	34,372,170,821	370,000,000	5,259,429,179	42,941,600,000	58.863
	1092 State Department for Transport	-	45,730,000,000	-	81,000,000	45,811,000,000	
	1093 State Department for Shipping and Maritime	-	68,000,000	-	2,000,000	70,000,000	
	1094 State Department for Housing & Urban Development	-	2,480,000,000	-	14,860,000,000	17,340,000,000	
	1122 State Department for Information Communication Technology	-	17,261,000,000	-	200,000,000	17,461,000,000	
	1152 Ministry of Energy	-	38,711,000,000	-	9,212,000,000	47,923,000,000	1
	1193 State Department for Petroleum	164,232,000	1,079,821,100	165,500,000	384,549,800	1,794,102,900	
	Sector Total	3,104,232,000	139,701,991,921	535,500,000	29,998,978,979	173,340,702,900]
0300000 General Economic and Commercial Affairs	1175 State Department for Industrialization	-	1,154,000,000	-	784,000,000	1,938,000,000	0.658
	Sector Total	-	1,154,000,000	-	784,000,000	1,938,000,000	
0400000 Health	1081 Ministry of Health	2,789,700,500	2,618,757,500	5,580,524,535	4,259,697,507	15,248,680,042	5.178

MTEF Sector	Vote	Appropriations	s in Aid	Revenue		Vote Total	Percentage
		GRANTS	LOANS	GRANTS	LOANS		
	Sector Total	2,789,700,500	2,618,757,500	5,580,524,535	4,259,697,507	15,248,680,042	-
0500000 Education	1064 State Department for Vocational and Technical Training	-	4,600,000,000	9,600,000	-	4,609,600,000	2.939
	1065 State Department for University Education	2,000,000	700,000,000	6,000,000	450,000,000	1,158,000,000	
	1066 State Department for Early Learning & Basic Education	17,211,640	45,000,000	12,000,000	2,811,669,353	2,885,880,993	
	Sector Total	19,211,640	5,345,000,000	27,600,000	3,261,669,353	8,653,480,993	
0600000 Governance, Justice, Law and Order	1021 State Department for Interior	50,000,000	-	-	-	50,000,000	0.903
	1252 State Law Office and Department of Justice	4,000,000	-	-	-	4,000,000	
	1261 The Judiciary	-	1,500,000,000	-	1,095,000,000	2,595,000,000	
	1291 Office of the Director of Public Prosecutions	3,500,000	-	3,615,000	-	7,115,000	
	2141 National Gender and Equality Commission	-	-	4,000,000	-	4,000,000	
	Sector Total	57,500,000	1,500,000,000	7,615,000	1,095,000,000	2,660,115,000	
0700000 Public Administration And International Relations	1011 The Presidency	97,096,000	-	677,755,996	500,000,000	1,274,851,996	5.450
	1032 State Department for Devolution	-	-	541,999,933	-	541,999,933	
	1035 State Department for Development of the ASAL	98,000,000	-	719,013,570	269,609,000	1,086,622,570	
	1071 The National Treasury	7,566,896,850	336,696,277	830,857,208	1,612,004,516	10,346,454,851	
	1072 State Department for Planning	84,401,010	-	220,690,416	-	305,091,426	
	1214 State Department for Youth	-	-	7,000,000	2,387,240,000	2,394,240,000	
	1222 State Department for Regional and Northern Corridor Development	-	100,000,000	-	-	100,000,000	
	Sector Total	7,846,393,860	436,696,277	2,997,317,123	4,768,853,516	16,049,260,776]

MTEF Sector	Vote	Appropriations	in Aid	Revenue		Vote Total	Percentage
		GRANTS	LOANS	GRANTS	LOANS		
0800000 National Security	1041 Ministry of Defence	-	13,079,049,600	-	-	13,079,049,600	4.441
	Sector Total	-	13,079,049,600	-	-	13,079,049,600	
0900000 Social Protection, Culture	1184 State Department for Labour	200,000,000	-	-	2,670,000,000	2,870,000,000	1.751
and Recreation							
	1185 State Department for Social	439,569,200	-	6,000,000	1,789,000,000	2,234,569,200	
	Protection, Pensions & Senior						
	Citizens Affairs						
	1212 State Department for Gender	39,652,764	-	12,000,000	-	51,652,764	
	Sector Total	679,221,964	-	18,000,000	4,459,000,000	5,156,221,964	
1000000 Environment Protection,	1107 Ministry of Water and	1,429,537,900	26,005,000,000	2,418,350,000	6,175,000,000	36,027,887,900	14.389
Water And Natural Resources	Sanitation						
	1108 Ministry of Environment and	2,014,000,000	300,000,000	695,443,400	300,000,000	3,309,443,400	
	Forestry						
	1167 State Department for	200,000,000	1,662,556,674	-	905,000,000	2,767,556,674	
	Irrigation						
	1203 State Department for Wildlife	269,000,000	-	-	-	269,000,000	
	Sector Total	3,912,537,900	27,967,556,674	3,113,793,400	7,380,000,000	42,373,887,974	
Total Programmes		19,309,731,755	195,447,943,207	14,474,816,167	65,247,885,075	294,480,376,204	-

Figure IX: Total Financing per Sector 2019/20

The figure below shows total external financing per sector for FY 2019/20. Energy, Infrastructure and ICT sector has the largest allocation amounting to Kshs. 173.34 Billion representing 58.86 percent. General Economic and Commercial Affairs was allocated the least amounting to Kshs. 1.94 Billion which is 0.66 percent of the total external financing.

Figure X: Loans Per sector 2019/20

In the FY 2019/20, Energy, Infrastructure and ICT sector account for 65.01% (Kshs 169.7 Billion) loans as compared to other MTEF sectors while General Economic and commercial Affairs has the least loans amounting to Kshs. 1.94 Billion which is 0.74 percent of the total external loans.

Figure XI: Grants Per Sector 2019/20

The Figure below shows that Public Administration and International relations Sector has the largest share of grants amounting to Kshs. 19.8 Billion which translates to 32.1 percent of the total grants while Education sector has the least grants amounting to Kshs. 46.8 million which is 0.14 percent of the total grants.

Figure IX: Total Financing per Sector

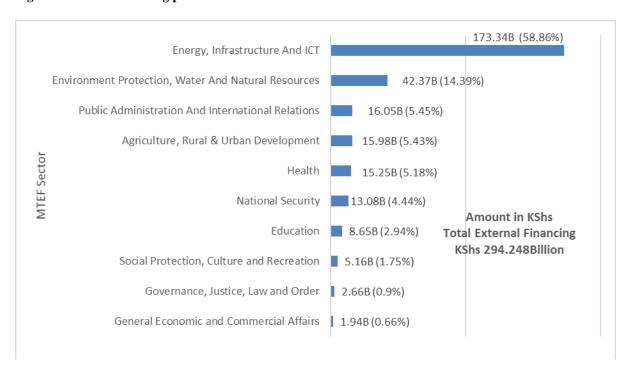


Figure X: Loans Per Sector

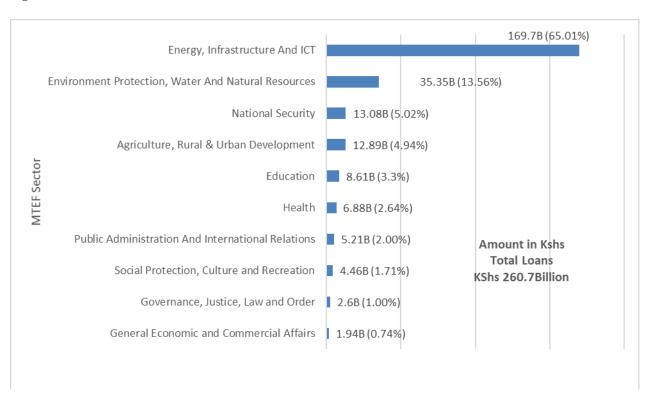
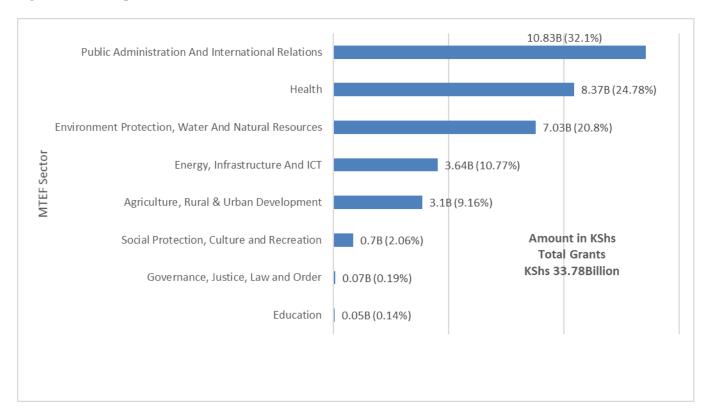


Figure XI: Grants per Sector



2.7 Details of External Funding for Projects

The table VII below provides details of external funding for projects for the FY 2019/2020

Table VII: Details of External Funding for Projects Financial Year 2019/2020

			EXTERNAL RESOURCES FY 2019/2020				
			GRA	NTS	LO	ANS	
Vote Code/Name	Donor Facility/Agreement/ Project	Program and Sub-Program	AIA	REVENUE	AIA	REVENUE	
GOVERNMENT	OF DENMARK						
1071-The National	001009 Support for Public Financial Management (PFM-R)	1071100100 Support to Public Financial Management (PFM-R).		93,000,000	-	-	
Treasury		1071100101 Headquarters	-	93,000,000	-	-	
1081- Ministry of Health	001022 Support To Universal Health Care In The Devolved System In Kenya	1081110200 Support to Universal Health Care in the Devolved System in Kenya. 1081110201 Support to Universal Health Care in the Devolved System in	-	1,072,833,544 1,072,833,544	-	-	
4407 Ministra	001021 Green Growth and Employment	Kenya 1107105200 Green Growth and Employment Creation-Access to and Management of the.	-	730,000,000	-	-	
1107-Ministry of Water and Sanitation	Programme	1107105201 Green Growth and Employment Creation-Access to and Management of the	-	730,000,000	-	-	
	001023 Feasibility & Design Study for Thika	1107108100 Thika & Githunguri Water and Sanitation Project.	23,000,000		-	-	

			EX	TERNAL RESOUR	RCES FY 2019/20	20
			GRA	NTS	LOANS	
Vote Code/Name	Donor Facility/Agreement/ Project	Program and Sub-Program	AIA	REVENUE	AIA	REVENUE
	& Githunguri Water & Sanitation	1107108101Thika & Githunguri Water and Sanitation Project	23,000,000	-	-	-
1108-Ministry of Environment	001021 Green Growth and Employment	1108102200 Green Growth & Employment.	-	201,000,000	-	-
and Forestry	Programme	1108102203 Green Growth - NEMA	-	201,000,000	-	-
TOTAL FUNDS I	FOR DENMARK IN KSHS	S	23,000,000	2,096,833,544	-	-
	OF NETHERLANDS	,				
1041- Ministry of Defence	003019 Modernization Programmes	1041100300 Modernization Programme.	-	-	648,249,600	-
		1041100301 Modernization Programme	-	-	648,249,600	-
1107 - Ministry of Water and	003009 - Kisii Water Supply And Sanitation	1107100100 Kisii Water Supply And Sanitation Project (Bunyunyu Dam).	50,000,000	-	-	-
Sanitation	Project (Bunyunyu Dam)	1107100101 Headquarters	50,000,000	-	-	-
TOTAL FUNDS I	FOR NETHERLANDS IN	KSHS	50,000,000	-	648,249,600	-
GOVERNMENT	OF SWEDEN					
1032 - State	004018 Kenya	1032101100 Kenya Symbiocity Programme.	-	20,300,000	-	-
Department for Devolution	Symbiocity Programme	1032101101 Kenya Symbiocity Programme - Headquarters	-	20,300,000	-	-
1107 - Ministry of Water and	004006 Water & Sanitation Programme	1107100200 Water & Sanitation Programme.	-	65,000,000	-	-
Sanitation		1107100201 Headquarters	-	65,000,000	-	-

			EX	RCES FY 2019/20	-Y 2019/2020	
			GRA	NTS	LO	ANS
Vote Code/Name	Donor Facility/Agreement/ Project	Program and Sub-Program	AIA	REVENUE	AIA	REVENUE
1165 - State Department for	004020 Agricultural Sector Development	1165106300 Agricultural Sector Development Support Programme II (ASDSP II).	-	1,190,000,000	-	-
Crop Development	Support Programme (ASDSP) Phase II	1165106301 Agricultural Sector Development Support Programme II (ASDSP II)	-	1,190,000,000	-	-
TOTAL FUNDS F	OR SWEDEN IN KSHS.		-	1,275,300,000	-	-
GOVERNMENT (OF FINLAND					
1107-Ministry of Water and	006009 Water and Sanitation Programme	1107105100 Support to Equitable Access to quality water.	-	10,000,000		-
Sanitation		1107105101 Support to Equitable Access to quality water	-	10,000,000	-	-
TOTAL FUNDS F	OR FINLAND IN KSHS.		-	10,000,000	-	-
GOVERNMENT (OF BELGIUM					
	007015 Clinical Waste	1081103700 Clinical Waste Disposal System Project.	-	-	113,000,000	-
1081 - Ministry	Disposal System Project	1081103701 Clinical Waste Disposal System Project	-	-	113,000,000	-
of Health	007016 Clinical Laboratory and	1081104000 Clinical Laboratory And Radiology Services Improvement.	-	-	243,000,000	-
	Radiology Services Improvement Project	1081104001 Clinical Laboratory And Radiology Services Head-Quarters	-	-	243,000,000	-

	EXTERNAL RESOURCES FY 2019/2					
			GRA	NTS	LOANS	
Vote Code/Name	Donor Facility/Agreement/ Project	Program and Sub-Program	AIA	REVENUE	AIA	REVENUE
	007017Kajiado Rural	1107102800 Kajiado Rural Water Supply.	-	-	105,000,000	-
	Water Supply Project	1107102801 Kajiado Rural Water Supply - Headquarters	-	-	105,000,000	-
	007019 Ithanga Water	1107109900 Ithanga Water Supply.	-	-	200,000,000	-
	Supply Project	1107109901 Ithanga Water Supply	-	-	200,000,000	-
	007020 Vihiga Cluster Water Supply Project	1107105300 Vihiga Cluster Project- Belgium funding .	-	-	150,000,000	-
1107 - Ministry of Water and		1107105301 Vihiga Cluster Project- Belgium funding	-	-	150,000,000	-
Sanitation	007021 Mavoko Water	1107107400 Mavoko Water Supply.	-	•	650,000,000	-
	Supply	1107107401Mavoko Water Supply	-	-	650,000,000	-
	007022 Homabay Cluster Water Supply	1107113500 Homa Bay Water Supply Improvement Project.	-	-	200,000,000	-
	Project	1107113501 Homa Bay Water Supply Improvement Project	-	-	200,000,000	-
	007023 Ithanga Water	1107109900 Ithanga Water Supply.	-	-	600,000,000	-
	Supply Project Phase	1107109901 Ithanga Water Supply	-	-	600,000,000	-
1122 - State Department for Information	007011 Supply and Installation of an	1122100100 Supply and Installation of an Internet Based 4000 Network.	-	-	1,000,000,000	-
Communication Technology	Internet Based 4000 Network	1122100101 Headquarters	-	-	1,000,000,000	-

			EXTERNAL RESOURCES FY 2019/2020				
			GRA	GRANTS		ANS	
Vote Code/Name	Donor Facility/Agreement/ Project	Program and Sub-Program	AIA	REVENUE	AIA	REVENUE	
	007010 Nanyuki- Isiolo-Meru	1152100200 Nanyuki-Isiolo-Meru.	-	-	255,000,000	-	
1152 - Ministry		1152100201 Headquarters	-	-	255,000,000	-	
of Energy	007014 SonduHomabay Ndhiwa Awendo Electrification Project	1152100300 SonduHomabay Ndhiwa Awendo Electrification Project.	-	-	500,000,000	-	
	-	1152100301 Headquarters	-	-	500,000,000	-	
TOTAL FUNDS I	FOR BELGIUM IN KSHS.		-	-	4,016,000,000	-	
GOVERNMENT	OF ITALY						
1041- Ministry of Defence	011141 Modernisation Programmes	1041100300 Modernization Programme.	-	-	12,430,800,000	-	
of Defence	i logialiilles	1041100301 Modernization Programme	-	-	12,430,800,000	-	
	011099 Mbaa-Ini Youth Polytechnic	1064100100 Mbaa-Ini Youth Polytechnic.	-	1,200,000	-	-	
1064 - State	routh Polytechnic	1064100101 Headquarters	-	1,200,000	-	-	
Department for Vocational and	011118 Nyagwethe Youth Polytechnic	1064100500 Nyagwethe Youth Polytechnic (Debt Swap).	-	4,200,000	-	-	
Technical	(Debt Swap)	1064100501 Headquarters	-	4,200,000	-	-	
Training	011121 Mfangano Youth Polytechnic	1064100800 Mfangano Youth Polytechnic (Debt Swap).	-	4,200,000	-	-	
	(Debt Swap)	1064100801 Headquarters	-	4,200,000	-	-	

			EXTERNAL RESOURCES FY 2019/2020				
	GRANTS		NTS	LOANS			
Vote Code/Name	Donor Facility/Agreement/ Project	Program and Sub-Program	AIA	REVENUE	AIA	REVENUE	
	011084 Rehabilitation of Water and	1107104400 Kiambere -Mwingi Water Supply and sanitation project.	-	-	50,000,000	-	
4407 M: 1	Sanitation-Kiambere	1107104401 Kiambere -Mwingi Water Supply and sanitation project	-	-	50,000,000	-	
1107-Ministry of Water and Sanitation	011085 Rehabilitation of Water and	1107100600 Rehabilitation of Water and Sanitation - Kirandich.	-		100,000,000	-	
Camation	Sanitation - Kirandich	1107100601 Headquarters	-	-	100,000,000	-	
	011133 Itare Dam Project	1107102700 Itare Dam Water Project.	-	-	100,000,000	-	
		1107102701 Itare Dam Water Project - Headquarters	-	-	100,000,000	-	
	011138 Konza Technopolis City Project	1122101400 Konza ECPF.	-		7,200,000,000	-	
		1122101401 Konza ECPF	-	-	7,200,000,000	-	
1122 State Department for		1122101800 Konza data Center & Smart City Facilities.	-		5,000,000,000	-	
Information Communication	011140 Arror	1122101801 Konza data Center & Smart City Facilities	-	-	5,000,000,000	-	
Technology	Multipurpose Dam	1222100800 Arror Multi-Purpose Dam Project.	-	-	100,000,000	-	
		1222100801 Arror Multi-Purpose Dam Project - Headquarters	-	-	100,000,000	-	
TOTAL FUNDS F	FOR ITALY IN KSHS		-	9,600,000	24,980,800,000	-	

			EX	TERNAL RESOUI	RCES FY 2019/20	CES FY 2019/2020	
			GRA	GRANTS		ANS	
Vote Code/Name	Donor Facility/Agreement/ Project	Program and Sub-Program	AIA	REVENUE	AIA	REVENUE	
GOVERNMENT	OF SPAIN						
1152 - State Department for Energy	012013 - Rabai - Kilifi Transmission Line Project	115210100 Rabai - Kilifi Transmission Line Project	-	-	400,000,000	-	
1167 - State Department for Irrigation (MoA)	012012 - Rwabura Irrigation Development Project	116700100 Rwabura Irrigation Development Project	•	-	530,000,000	•	
TOTAL FUNDS FOR SPAIN IN KSHS			-	-	930,000,000	•	
GOVERNMENT	OF AUSTRIA						
1081 - Ministry of Health	013002 - Upgrading Maternal and New Born Care Units in West Pokot, Elgeyo- Marakwet and Makueni Counties	1081100100 Upgrading Maternal and New Born Care Units in West Pokot, Elgeyo- Marakwet and Makueni Counties	-	-	300,000,000	-	
TOTAL FUNDS I	OR AUSTRIA IN KSHS.		-	-	300,000,000		
GOVERNMENT	OF GERMANY (KFW-GE	RMANY)					
	014039 Roads 2000 (Road maintenance II)	1091132000 Roads 2000.	-	-	50,000,000	200,000,000	
1091 - State Department for	Western Province	1091132001 Improvement of Roads In Western Province(R2000)	-	-	50,000,000	200,000,000	
Infrastructure	014067 Kenya-South Sudan Link Road:	1091141900 Kitale-Morpus (KFW).	200,000,000	150,000,000	200,000,000	100,000,000	
	Kitale-Morpus Section	1091141901 Kitale-Morpus (KFW)	200,000,000	150,000,000	200,000,000	100,000,000	

			EXTERNAL RESOURCES FY 2019/2020			
			GRANTS		LOANS	
Vote Code/Name	Donor Facility/Agreement/ Project	Program and Sub-Program	AIA	REVENUE	AIA	REVENUE
	014068 Regional Mombasa Port Access	1091102600 Mombasa Mariakani Highway Project.	400,000,000	200,000,000	510,140,253	230,502,905
	Road - Mombasa- Mariakani Road	1091102603Dualling of Mombasa - Mariakani Road (Lot 2: Kwa Jomvu - Mariakani)	400,000,000	200,000,000	510,140,253	230,502,905
	014006 Water Sector Development (Lake	1107100800 Water Sector Development (Lake Victoria South).	-	-	800,000,000	-
	Victoria South)	1107100801 Headquarters	-	-	800,000,000	-
	014012 Water Sector Trust Fund (Phase III)	1107105000 Water Supply and Sanitation for the Urban Poor.	250,000,000	-	-	-
		1107105001 Water Supply and Sanitation for the Urban Poor	250,000,000	-	-	-
1107 - Ministry	014053 - Nairobi Water Distribution	1107101000 Nairobi Water Distribution Network.	-	-	800,000,000	-
of Water and Sanitation	Network	1107101001 Headquarters	-	-	800,000,000	-
Samalon	014058 Nairobi Satelite Towns Water	1107101100 Nairobi Satellite Towns Water and Sanitation Program.	-	-	500,000,000	-
	and Sanitation Program	1107101101 Headquarters	-	-	500,000,000	-
	014061 Kenya Water Security & Climate Resilience Project (KWSCRP)	1107101700 Water Security and Climate Resilience (Project Advanced).	50,000,000	23,350,000	400,000,000	-
		1107101702 Kenya Water Security Climate Resilience Project (KWSCRP)	50,000,000	23,350,000	400,000,000	-

			EX	TERNAL RESOU	RCES FY 2019/20)20
			GRANTS		LOANS	
Vote Code/Name	Donor Facility/Agreement/ Project	Program and Sub-Program	AIA	REVENUE	AIA	REVENUE
	014065 Lake Nakuru Biodiversity Conservation Project	1107111800 Lake Nakuru Biodiversity Conservation Project.	150,000,000	-	-	-
		1107111801 Lake Nakuru Biodiversity Conservation Project	150,000,000	-	-	-
	014066 Protection of L. Victoria from Urban	1107103300 Migori- Homa bay Wastewater (Trilateral Program).	50,000,000	-		-
	Waste Discharges in Migori & Homabay	1107103301 Migori- Homa bay Wastewater (Trilateral Program)	50,000,000	-	-	-
	014069 Up-Scaling of Basic Sanitation for	1107104900 Up-scaling of Basic Sanitation for the Urban Poor (UBSUP).	-	70,000,000	-	-
	the Urban Poor	1107104901 Up-scaling of Basic Sanitation for the Urban Poor (UBSUP)	-	70,000,000	-	-
1152 - Ministry	014052 Bogoria Silali	1152100500 Bogoria Silali Geothermal Project.	-	-	1,500,000,000	-
of Energy	Geothermal Project	1152100501 Headquarters	-	-	1,500,000,000	-
1167 - State	014022 Small Holder	1167100200 Small Holder Irrigation Programme.	200,000,000	-	150,000,000	-
Department for Irrigation	Irrigation Programme in Mt. Kenya	1167100202 Smallholder Irrigation Programme Mt. Kenya Region Phase IV	200,000,000	-	150,000,000	-
TOTAL FUNDS I	TOTAL FUNDS FOR GERMANY IN KSHS			443,350,000	4,910,140,253	530,502,905
GOVERNMENT	OF FRANCE (AFD-FRAN	ICE)				

			EXTERNAL RESOURCES FY 2019/2020			
			GRAI	NTS	LOA	ANS
Vote Code/Name	Donor Facility/Agreement/ Project	Program and Sub-Program	AIA	REVENUE	AIA	REVENUE
1071 The National	016001 Study and Capacity Building III	1071100400 Study and Capacity Building III.	10,000,000	-	-	
Treasury	Odpacity Building III	1071100401 Headquarters	10,000,000	-	-	-
		1091146100 Rural Roads in Arid and Semi-Arid Lands (AFD).	35,100,000	-	-	-
1091 - State Department for	016015 Roads 2000 Phase II	1091146101 Rural Roads in Arid and Semi-Arid Lands (AFD)	35,100,000	-	-	-
Infrastructure		1091132000 Roads 2000.	-	-	50,000,000	450,000,000
		1091132002 Improvement of Roads in Central Province(AFD)	-	-	50,000,000	450,000,000
1094 - State		1094100400 Kisumu Urban Project.	-	-	-	779,000,000
Department for Housing & Urban Development	016016 Kisumu Urban Project	1094100401 Headquarters	1	-	-	779,000,000
	016034 Extension Of Nairobi Water Supply	1107101300 Extension Of Nairobi Water Supply (Northern Collector).	-	-	1,100,000,000	600,000,000
1107 - Ministry	(Northern Collector)	1107101301 Headquarters	-	-	1,100,000,000	600,000,000
of Water and Sanitation	016037 Ruiru II Dam Water Supply Project	1107107100 Nairobi Metro Area Bulk Water Sources- Ruiru II Dam.	-	-	4,300,000,000	-
		1107107101Nairobi Metro Area Bulk Water Sources- Ruiru II Dam	-	-	4,300,000,000	-

			EX	TERNAL RESOU	EXTERNAL RESOURCES FY 2019/2020			
			GRAI	NTS	LO	ANS		
Vote Code/Name	Donor Facility/Agreement/ Project	Program and Sub-Program	AIA	REVENUE	AIA	REVENUE		
	016038 Lake Victoria Water and Sanitation	1107103400 Kisumu water supply LVWATSAN.	450,000,000	-	-	-		
	Project (LVWATSAN)	1107103401 Kisumu water supply	450,000,000	-	-	-		
	016040 Improvement of Drinking Water & Sanitation Sys in	1107115600 Improvement of Drinking Water & Sanitation Systems in Mombasa.	-	-	50,000,000	20,000,000		
	Mombasa: Mwache Project	1107115601 Improvement of Drinking Water & Sanitation Systems in Mombasa	-	-	50,000,000	20,000,000		
	016021 Nairobi 220KV	1152101000 Nairobi 220KV Ring.	-	-	2,439,000,000	-		
	Ring	1152101001 Headquarters	-	-	2,439,000,000	-		
	016033 The Scaling - Up Access To Energy	1152101100 The Scaling - Up Access To Energy Project.	-	-	300,000,000	-		
1152 - Ministry of Energy	Project	1152101101 Headquarters	-	-	300,000,000	-		
or Energy	016035 Eastern Electricity Highway Project (Ea	1152101800 Eastern Electricity Highway Project (Ethiopia- Kenya Interconnector).	-	-	506,000,000			
	Interconnector EthiopiaKenya)	1152101801 Headquarters	-	-	506,000,000	-		
	016036 Retrofitting of Mini Grids	1152107200 Retrofitting of Mini Grids.	-	-	191,000,000	-		

			EXTERNAL RESOURCES FY 2019/2020				
			GRAI	NTS	LOANS		
Vote Code/Name	Donor Facility/Agreement/ Project	Program and Sub-Program	AIA	REVENUE	AIA	REVENUE	
		1152107201 Retrofitting of Mini Grids	-	-	191,000,000	-	
1165 - State Department for Crop Development	016026 Support to Improvement of Added Value to Coffee	1165100600 Support To Improvement Of Added Value To Coffee. 1165100601 Headquarters	-	38,000,000 38,000,000	-	-	
1203 - State Department for	016028 Conservation of Biodiversity in	1203100400 Conservation of Biodiversity in Northern Kenya - FRANCE. 1203100401 Conservation of	269,000,000	-	-	-	
Wildlife	Northern Kenya	Biodiversity in Northern Kenya - FRANCE - HQ	269,000,000	-	-		
TOTAL FUNDS F	FOR FRANCE IN KSHS		764,100,000	38,000,000	8,936,000,000	1,849,000,000	
KUWAIT FUND F	FOR ARAB DEVELOPME	ENT (KUWAIT)					
1081 - Ministry	018002 - Wajir District	108100100 Wajir Distict Hospital Construction	-	-	80,000,000	-	
of Health	Hospital	108100101 Wajir Distict Hospital Construction	-	-	80,000,000	-	
1091 - State Department for	018003 Nuno-	1091100300 Nuno-Modogashi Road.	-	-	300,880,000	-	
Infrastructure	Modogashe Road	1091100301 Headquarters	-	-	300,880,000	-	
1166 - State Department for	018004 School Infrastructure in North	1066100100 School Infrastructure in North Nyamira/ Borabu.	-	-	45,000,000		
Fisheries, Aquaculture &	Nyamira/ Borabu	1066100101 Headquarters	-	-	45,000,000	-	

			EX	TERNAL RESOUI	RCES FY 2019/20)20
			GRANTS		LOANS	
Vote Code/Name	Donor Facility/Agreement/ Project	Program and Sub-Program	AIA	REVENUE	AIA	REVENUE
the Blue Economy						
1167 - State Department for Irrigation	018001 Bura Irrigation Scheme	1167100400 Bura Irrigation Scheme. 1167100401 Bura Irrigation Headquarters	-	-	100,000,000 100,000,000	-
TOTAL FUNDS I	TOTAL FUNDS FOR KUWAIT IN KSHS			-	525,880,000	
SAUDI FUND FO	OR ARAB DEVELOPMEN	IT .			· · ·	
	019003 Kenyatta National Hospital	1081101700 KNH Burns and Paediatrics Center.	-	-	148,000,000	-
1081 - Ministry of Health		1081101701 Saudi Fund Contribution	-	-	148,000,000	-
or ricular	019006 Cancer Centre in Kisii Hospital Project	1081001000 Cancer Centre in Kisii Hospital Project	-	-	200,000,000	-
1091 - State Department for	019005 Nuno-	1091100300 Nuno-Modogashi Road.	-	-	300,880,000	-
Infrastructure	Modogashe Road	1091100301 Headquarters	-	-	300,880,000	-
1107 - Ministry of Water and Sanitation	019007 - The Saudi Programme for Drilling of Wells and Rural Development in Africa	1107001000 The Saudi Programme for Drilling of Wells and Rural Development in Africa	200,000,000		•	-
1152 - Ministry of Energy	019004 Rural Electrification Project	1152104400 Electrification of Public Facilities.	-	-	230,000,000	-

			EX	TERNAL RESOU	RCES FY 2019/20)20
			GRA	NTS	LOANS	
Vote Code/Name	Donor Facility/Agreement/ Project	Program and Sub-Program	AIA	REVENUE	AIA	REVENUE
		1152104401 Electrification of Public Facilities	-	-	230,000,000	-
TOTAL FUNDS I	FOR SAUDI FUND IN KS	HS	200,000,000	-	878,880,000	-
ABU DHABI FUN	ND	·	<u>.</u>			
1091 - State Department for	020001 Nuno-	1091100300 Nuno-Modogashi Road.	-	-	300,880,000	-
Infrastructure	Modogashi Road	1091100301 Headquarters	-	-	300,880,000	-
1152 - Ministry of Energy	020002 Rural Electrification Project	1152104400 Electrification of Public Facilities. 1152104401 Electrification of Public	-	-	230,000,000	-
or Energy	Lioumication rojoct	Facilities	-	-	230,000,000	-
TOTAL FUNDS I	FOR ABU DHABI FUND I	N KSHS	-	-	530,880,000	-
GOVERNMENT	OF JAPAN	·	<u>.</u>			
1035 - State Department for	021116 Project on Enhancing Community	1035101200 Enhancing Community Resilience Against Drought (ECORAD II).	98,000,000	-	-	-
Development of the ASAL	Resilience Against Drought(II)- ECORAD(II)	1035101201 Enhancing Community Resilience Against Drought (ECORAD II)	98,000,000	-	-	-
1081 - Ministry of Health	021107 - Health Sector Support Program For Universal Health Coverage	108100100 Health Sector Support Program For Universal Health Coverage	-	-	-	500,000,000

			EXTERNAL RESOURCES FY 2019/2020				
			GRA	GRANTS		ANS	
Vote Code/Name	Donor Facility/Agreement/ Project	Program and Sub-Program	AIA	REVENUE	AIA	REVENUE	
	021073 Mombasa Port Area Roads	1091140200 Mpard Package 3 - Mteza ? Kibundani Section.	-	-	3,800,000,000	200,000,000	
1091 - State Department for	Development project	1091140201 Mpard Package 3 - Mteza ? Kibundani Section	-	-	3,800,000,000	200,000,000	
Infrastructure	021118 Dualling of Nairobi - Dagoretti	1091100500 Dual-ling Of Nairobi- Dagoretti Corner Road Phase 1.	300,000,000	-	-	-	
	Corner Road (Phase 2)	1091100501 Headquarters	300,000,000	-	-	-	
1092 - State Department for	021064 Mombasa Port Development project	1092100100 Mombasa Port Development project.	-	-	7,200,000,000	-	
Transport	Development project	1092100101 Headquarters	-	-	7,200,000,000	ı	
	021086 The Project For Management Of NonRevenue Water In	1107101400 The Project For Management Of NonRevenue Water In Kenya.	25,000,000	-	-	-	
1107 - Ministry	Kenya	1107101401 Headquarters	25,000,000	-	-	-	
of Water and Sanitation	021087 The Project On Capacity Development For Effective Flood	1107101500 The Project On Capacity Development For Effective Flood Management.	30,000,000	-	-	-	
	Management In Flood Prone Area	1107101501 Headquarters	30,000,000	-	1	1	
1108 - Ministry of Environment and Forestry	021101 Development Of Drought Tolerant	1108103400 Development Of Drought Tolerant Trees for Adaptation to Climate Chan.	100,000,000	-	-	-	

			EXTERNAL RESOURCES FY 2019/2020			
		Program and Sub-Program	GRANTS		LOANS	
Vote Code/Name	Donor Facility/Agreement/ Project		AIA	REVENUE	AIA	REVENUE
	Trees for Adaptation to Climate Change In	1108103401 Headqaurters	100,000,000	-	1	-
	021110 Capacity Development Project For Sustainable Forest	1108105000 Capacity Development Project for Sustainable Forest Management. 1108105001 Capacity Development	335,000,000	-		-
	Management	Project for Sustainable Forest Management - HQ	335,000,000	-	-	-
	021068 Olkaria Lessos Kisumu Power	1152101300 Olkaria Lessos Kisumu Power Lines Construction Project.	-	-	664,000,000	642,000,000
1152- Ministry	Lines Construction Project	1152101301 Headquarters	-	-	664,000,000	642,000,000
of Energy	021108 Olkaria V	1152104800 Olkaria V (Geothermal).	-	-	719,000,000	-
	Geothermal Power Development Project	1152104801 Olkaria V (Geothermal)	-	-	719,000,000	-
	021026 Small holder horticultural	1165105000 Smallholder Horticulture Empowerment Project (SHEP Plus).	45,000,000	-		-
1165 - State Department for	empowerment project	1165105001 Smallholder Horticulture Empowerment Project (SHEP Plus)	45,000,000	-		-
Crop Development	021115 - Rice-Based and Market Oriented Market Promotion Project II (RICEMAPP II)	1165100100 Rice-Based and Market Oriented Market Promotion Project II (RICEMAPP II)	65,000,250	-	-	-

			EXTERNAL RESOURCES FY 2019/2020			
			GRANTS		LOANS	
Vote Code/Name	Donor Facility/Agreement/ Project	Program and Sub-Program	AIA	REVENUE	AIA	REVENUE
1167 - State Department for	021066 Mwea Irrigation Development	1167100900 Mwea Irrigation Development project (Thiba Dam and Irrigation Area). 1167100901 Mwea Irrigation	-	-	882,556,674	905,000,000
Irrigation	Project	Development project (Thiba Dam and Irrigation Area)	-	-	882,556,674	905,000,000
1168 - State Department for Agricultural Research	021122 - Science and Technology Research Programme Support (SATREPS)	1168100100 Science and Technology Research Programme Support (SATREPS)	45,000,000	•	-	
TOTAL FUNDS F	FOR JAPAN IN KSHS		1,043,000,250	-	13,265,556,674	2,247,000,000
GOVERNMENT	OF INDIA		,			
1152 Ministry of	023001 KETRACO	1152104000 Machakos - Konza - Kajiado - Namanga.	-	-	69,000,000	
Energy	Transmission Lines	1152104001 Machakos - Konza - Kajiado - Namanga	-	-	69,000,000	-
	023005 Upgrading of Rift Valley Textiles	1175101100 Modernization of RIVATEX.	-	-	604,000,000	-
1175 State Department for	(RIVATEX) Factory Project	1175101101 Modernization of RIVATEX	-	-	604,000,000	-
Industrialization	023007 - Development of Various Small and	1175100100 Development of Various Small and Medium Enterprises (SMEs) in Kenya	-	-	550,000,000	-

			EX	RCES FY 2019/20)20	
			GRA	NTS	LOA	ANS
Vote Code/Name	Donor Facility/Agreement/ Project	Program and Sub-Program	AIA	REVENUE	AIA	REVENUE
	Medium Enterprises (SMEs) in Kenya	1175103001 Development of Various Small and Medium Enterprises (SMEs) in Kenya	-	-	550,000,000	-
TOTAL FUNDS I	FOR INDIA IN KSHS		-	-	1,223,000,000	-
GOVERNMENT	OF SOUTH KOREA					
1184 - State Department for	024009 Capacity Development of National Industrial	1184102600 Capacity Development of the National Industrial Training Authority (NITA.	200,000,000	-	-	-
Labour	Training Authority Project	1184102601 Capacity Development of the National Industrial Training Authority (NITA)	200,000,000	-	-	-
1065 - State Department for	024010 Establishment of Kenya Advanced	1065104100 Commission for University Education.	-	-	500,000,000	-
University Education	Institute of Science & Technology	1065104102 Construction of KAIST at Konza Technopolis	-	-	500,000,000	-
TOTAL FUNDS I	FOR SOUTH KOREA IN I	KSHS	200,000,000	-	500,000,000	-
GOVERNMENT						
1064 - State Department for	025040 - Technical And Vocational	1064108500 GoK - China Phase II 134 TTIs Equipping.	-	-	3,000,000,000	-
Vocational and Technical Training	Training Laboratories Project (TIVET Phase II)	1064108501 GoK - China Phase II 134 TTIs Equipping	-	-	3,000,000,000	-
		1091114500 Kibwezi - Mutomo - Kitui Road (B7).	-	-	4,000,000,000	-

			EXTERNAL RESOURCES FY 2019/2020				
			GRANTS		LOANS		
Vote Code/Name	Donor Facility/Agreement/ Project	Program and Sub-Program	AIA	REVENUE	AIA	REVENUE	
1091 - State Department for	025041 Upgrading of Kibwezi - Mutomo - Kitui Road	1091114501 Kibwezi - Mutomo - Kitui Road (B7)		-	4,000,000,000	-	
Infrastructure	025048 - Construction of Nairobi Western Bypass	1091100100 Construction of Nairobi Western Bypass	-	-	2,500,000,000	-	
1092 - State Department for	025035 Development of Nairobi to Naivasha Standard Gauge Railway	1092104100 Development of Nairobi to Naivasha Standard Gauge Railway.	-	-	38,190,000,000	-	
Transport		1092104101 Development of Nairobi to Naivasha Standard Gauge Railway	-	-	38,190,000,000	-	
1107 - Ministry of Water and	025039 Karimenu II	1107111700 Karimenu II Dam Water Supply Project.	-	-	2,000,000,000	1	
Sanitation	Dam	1107111701 Karimenu II Dam Water Supply Project	-	-	2,000,000,000	-	
1122 - State	025021 NOFBI AND E-Government Expansion Project	1122100400 NOFBI II.	-	-	261,000,000	-	
Department for		1122100401 NOFBI II - Headquarters	-	-	261,000,000	-	
Information Communication Technology	025034 NOFBI Phase II Expansion Project	1122100500 NOFBI Phase II Expansion.	-	-	3,800,000,000	-	
recimiology		1122100501 NOFBI Phase II Expansion - Headquarters	-	-	3,800,000,000	-	

EXTERNAL RESOURCES FY 201					RCES FY 2019/20)20
			GRANTS		LOANS	
Vote Code/Name	Donor Facility/Agreement/ Project	Program and Sub-Program	AIA	REVENUE	AIA	REVENUE
	025029 Nairobi 132kv And 66kv Network Upgrade And	1152101600 Nairobi 132kv And 66kv Network Upgrade And Reinforcement.	-		950,000,000	
	Reinforcement	1152101601 Headquarters	-	-	950,000,000	-
	025033 Kenya Development of Solar	1152103000 Kenya Development of Solar Power Plants (Garissa).	-	-	380,000,000	-
	Power Plant in Garissa Project 50MW	1152103001 Garissa 50MW Project Headquarters	-	-	380,000,000	-
1152 - Ministry of Energy	025036 Nairobi City Centre E.H.V and 66KV Network	E1152107100 Nairobi City Centre E.H.V & 66KV Network Upgrade & Reinforcement.	-		2,500,000,000	
	Upgrade and Reinforcement	E1152107101 Nairobi City Centre E.H.V & 66KV Network Upgrade & Reinforcement	-	-	2,500,000,000	-
	025038 - Kenya Power Distribution System Modernization and Strengthening Project Phase II (Lot2)	1152100100 Kenya Power Distribution System Modernization and Strengthening Project Phase II (Lot2)	-		76,000,000	
TOTAL FUNDS	FOR CHINA IN KSHS		-	-	57,657,000,000	-
UNITED KINGDO	OM DFID (UK)					
1091 - State	040034 Mombasa West Integrated Urban	1091120000 Changamwe-Magongo - Kwa Jomvu (A109L) Road dualling.	1,000,000,000	-	-	-
Department of Infrastructure	Roads Network- Magongo & Kipevu	1091120001 Changamwe-Magongo - Kwa Jomvu (A109L) Road dualling				

			EXTERNAL RESOURCES FY 2019/2020			
			GRANTS		LOANS	
Vote Code/Name	Donor Facility/Agreement/ Project	Program and Sub-Program	AIA	REVENUE	AIA	REVENUE
TOTAL FUNDS F	OR UNITED KINGDOM	IN KSHS	1,000,000,000	-	-	-
GOVERNMENT (OF POLAND					
1162 - State Department for	043002 Modernization	1162100500 Livestock Value Chain Support Project.	-	-	555,000,000	-
Livestock	of Agriculture in Kenya	1162100501 Livestock Value Chain Support Project	-	-	555,000,000	-
TOTAL FUNDS F	TOTAL FUNDS FOR POLAND IN KSHS			-	555,000,000	-
INTERNATIONA	L DEVELOPMENT ASSO	CIATION (WORLD BANK/IMF)				
1011 - The	501132 Kenya Development Response to Displacement Impacts	1011101500 Kenya Development Response to Displacement Impact.	-	500,000,000	-	500,000,000
Presidency		1011101501 Kenya Development Response to Displacement Impact	-	500,000,000	-	500,000,000
1035 - State Department for	501143 Kenya Social	1035101400 Kenya Social and Economic Inclusion Project.	-	-	-	269,609,000
Development of the ASAL	and Economic Inclusion Project	1035101401 Kenya Social and Economic Inclusion Project	-	-	-	269,609,000
1065 - State Department for	501131 Eastern and	1065104100 Commission for University Education.	-	-		450,000,000
University Education	Southern Africa Centers of Excellence	1065104103 Construction of Centers of Excellence	-	-	-	450,000,000
1066 - State Department for Early Learning	501125 Kenya Secondary Education	1066103900 Kenya Secondary Education Quality Improvement Project.	-	-	-	2,811,669,353

			EXTERNAL RESOURCES FY 2019/2020			
		Program and Sub-Program	GRA	NTS	LOANS	
Vote Code/Name	Donor Facility/Agreement/ Project		AIA	REVENUE	AIA	REVENUE
& Basic Education	Quality Improvement Project	1066103901 Kenya Secondary Education Quality Improvement Project	-	-	-	2,811,669,353
	501137 Infrastructure Finance and Public Private Partnership Project 2 (IFPPP2)	1071107900 Infrastructure Finance and Public Private Partnership Project 2. 1071107901 Infrastructure Finance and Public Private Partnership Project 2	-	-	110,793,875 110,793,875	332,381,625 332,381,625
1071 - The National Treasury	501090 Infrastructure Finance And Public Private Partnership Project (IF-PPP)	1071100700 Infrastructure Finance And Public Private Partnership Project (IF-PP 1071100701 Headquarters	-	-	80,778,533 80,778,533	242,335,599 242,335,599
	501106 FINANCIAL SECTOR SUPPORT PROJECT	1071101700 Financial Sector Support Project (FSSP). 1071101701 Headquarters	-	-	145,123,869	721,287,292
	501071 East Africa Public Laboratory	1081102100 East Africa Public Laboratory Networking Project.	-	-	145,123,869	721,287,292 203,030,478
1081 - Ministry	Networking Project	1081102101 East Africa Public Laboratory Networking Project	-	-	-	203,030,478
of Health	501120 Transforming health systems for universal care project	1081110300 Transforming Health Systems for Universal Care Project.	138,000,000	1,173,703,844	162,000,000	3,446,667,029
		1081110301 Transforming Health Systems for Universal Care Project	138,000,000	1,173,703,844	162,000,000	3,446,667,029

			EXTERNAL RESOURCES FY 2019/2020				
			GRA	GRANTS		ANS	
Vote Code/Name	Donor Facility/Agreement/ Project	Program and Sub-Program	AIA	REVENUE	AIA	REVENUE	
	501141 - PHGF- Case Study on Integrated	1081111900 PHG-Case Study on Integrated Delivery of Selected NCD.	-	150,000,000	-	-	
	Delivery of Selected NCD	1081111901 PHG-Case Study on Integrated Delivery of Selected NCD	-	150,000,000	-	-	
		1091136800 NETIP.	-	-	550,000,000	430,000,000	
		NETIP- Lot 1 Isiolo - Kula Mawe	-	-	70,000,000	80,000,000	
		1091136802 NETIP- Lot 2 Kula Mawe - Modogashe	-	-	100,000,000	70,000,000	
	501133 North Eastern Transport	1091136803 NETIP- Lot 3 Modogashe - Samatar	-	-	100,000,000	70,000,000	
	Improvement Project (NETI)	1091136804 NETIP- Lot 4 Wajir - Wargetut	-	-	100,000,000	70,000,000	
1091 - State Department for		1091136805 NETIP- Lot 6 Wargetut - Elwak	-	-	80,000,000	70,000,000	
Infrastructure		1091136806 NETIP- Lot 7 Elwak - Rhamu	-	-	100,000,000	70,000,000	
	501076 Kenya Transport Sector	1091101200 Kenya Transport Sector Support Programme.	-		200,000,000	100,000,000	
	Support Programme	1091101201 Headquarters	-	-	200,000,000	100,000,000	
	501103 - South Sudan Eastern Africa Transport, Trade and	1091101400 South Sudan Eastern Africa Transport, Trade & Development Facilitation	-	-	12,047,368,000	2,944,832,000	

			EXTERNAL RESOURCES FY 2019/2020				
			GRANTS		LOANS		
Vote Code/Name	Donor Facility/Agreement/ Project	Program and Sub-Program	AIA	REVENUE	AIA	REVENUE	
	Development Facilitation	1091101401 Headquarters	-	1	300,000,000	600,000,000	
		1091101406 SS-EARTTDFP- Upgrade of Kalobeiyei River?Nadapal (88 km) road 1091101407 SS-EARTTDFP- Upgrade	-		3,455,200,000	342,800,000	
		of Lokitaung Junction - Kalobeiyei River 80 km	-	-	3,178,759,680	461,192,320	
		1091101408 SS-EARTTDFP- Upgrading of Lokitaung Junction to Lodwar (80 km) road	-	-	1,449,200,000	460,800,000	
		1091101409 SS-EARTTDFP- Replacement of Kainuk Bridge	-	-	933,008,320	321,639,680	
		1091101410 SS-EARTTDFP- Upgrading of Lodwar-Loichangamatak (50 km) road section	-	-	1,215,600,000	334,000,000	
		1091101411 SS-EARTTDFP- Upgrading of Loichangamatak - Lokichar (40 km) road	-	-	1,215,600,000	224,400,000	
		1091101412 SS-EARTTDFP Capacity building and Technical Assistance Programme	-	-	300,000,000	200,000,000	
		1092100500 Kenya Transport Sector Support Programme.	-	-	340,000,000	81,000,000	

			EX	TERNAL RESOU	RCES FY 2019/20)20
		Program and Sub-Program	GRANTS		LOANS	
Vote Code/Name	Donor Facility/Agreement/ Project		AIA	REVENUE	AIA	REVENUE
1092 - State Department for	501076 Kenya Transport Sector	1092100501 Headquarters	-	-	300,000,000	21,000,000
Transport	Support Programme	1092100502 Kenya Civil Aviation Authority	-	-	40,000,000	60,000,000
	501069 Kenya Informal Settlements	1094100600 Kenya Informal Settlements Improvement Project.	-	•		1,850,000,000
	Improvement Project	1094100601 Headquarters	-	-	-	1,850,000,000
1094 - State Department for	501075 Nairobi Metropolitan Service Improvement Project (PPF)	1094101800 Nairobi Metropolitan Services Improvement Project (NAMSIP).	-	-	2,480,000,000	370,000,000
Housing & Urban Development		1094101801 Nairobi Metropolitan Services Improvement Project (NAMSIP)	-	-	2,480,000,000	370,000,000
	501121 Kenya Urban	1094105000 Kenya Uban Programme (KenUP).	-	-	-	11,861,000,000
	Programme (KenUP)	1094105001 Kenya Uban Programme (KenUP)	-	-	-	11,861,000,000
1107 - Ministry of Water and	501077 Water Security and Climate	1107101700 Water Security and Climate Resilience (Project Advanced).	110,000,000	90,000,000	800,000,000	600,000,000
Sanitation	Resilience (Project Advanced)	1107101702 Kenya Water Security Climate Resilience Project (KWSCRP)	110,000,000	90,000,000	800,000,000	600,000,000

			EXTERNAL RESOURCES FY 2019/2020			
		Program and Sub-Program	GRANTS		LOANS	
Vote Code/Name	Donor Facility/Agreement/ Project		AIA	REVENUE	AIA	REVENUE
	501067 Water &	1107101600 Water & Sanitation Services & Improvement Project (Athi WSB).	-	-	1,050,000,000	855,000,000
	Sanitation Services &	1107101601 Athi Water Services Board	-	-	1,050,000,000	725,000,000
	Improvement Project (Athi WSB)	1107101602 Lake Victoria North Water Services Board	-	-	-	30,000,000
		1107101603 Coastal Water Services Board	-	-	-	100,000,000
	501102 Kenya Urban Water And Sanitation	1107101900 Kenya Urban Water And Sanitation OBA Project.	-	800,000,000	-	-
	OBA Project	1107101901 Headquarters	-	800,000,000	-	-
	501123 Kenya Coastal Water Security and	1107101700 Water Security and Climate Resilience (Project Advanced).	-	-	1,300,000,000	900,000,000
	Climate Resilience Project (KCWSCRP)	1107101703 Coastal Region Water Security & Climate Resilience Project (CRWSCRP)	-	-	1,300,000,000	900,000,000
	501136 Water and Sanitation	1107112700 Water and Sanitation Development Project (WSDP).	-	-	1,450,000,000	2,400,000,000
	Development Project	1107112701 Water and Sanitation Development Project (WSDP)	-	-	1,450,000,000	2,400,000,000
1108 - Ministry of Environment and Forestry	501115 Integrated Programme to Build	1108103400 Development Of Drought Tolerant Trees for Adaptation to Climate Chan.	-	370,352,500	-	

			EX.	RCES FY 2019/2020		
		Program and Sub-Program	GRA	NTS	LOANS	
Vote Code/Name	Donor Facility/Agreement/ Project		AIA	REVENUE	AIA	REVENUE
	Resilience to Climate Change & Adaptive Ca	1108103401 Headqaurters	-	370,352,500	-	-
	501139 Lake Victoria Environmental Management Project	1108100200 Lake Victoria Environment Management Project (LVEMP Phase 11).	-	-	-	100,000,000
	Phase Three (LVEMP 3)	1108100201 Headquarters	-	-	-	100,000,000
1122 - State Department for	501103 - South Sudan Eastern Africa	1122100300 East African Trade and Transport Facilitation Project.	-	-	-	200,000,000
Information Communication Technology	Transport, Trade and Development Facilitation	1122100301 East African Trade and Transport Facilitation Project - Headquarters	-	-	-	200,000,000
	501093 Eastern Electricity Highway Project (Ethiopia-	1152101800 Eastern Electricity Highway Project (Ethiopia- Kenya Interconnector).	-		10,740,000,000	-
1152 - Ministry	Kenya Interconnector) 501138 Eastern Electricity Highway	1152101801 Headquarters 1152101800 Eastern Electricity Highway Project (Ethiopia- Kenya	-	<u> </u>	9,327,000,000	-
of Energy	Reinforcement	Interconnector). 1152101801 Headquarters	-	-	9,327,000,000	-
	501114 Kenya Electricity	1152103200 Kenya Electricity Modernization Project.	-	-	1,218,000,000	5,450,000,000
	Modernization Project	1152103201 Kenya Electricity Modernization Project - HQ	-	-	-	113,000,000

			EXTERNAL RESOURCES FY 2019/2020				
		Program and Sub-Program	GRANTS		LOANS		
Vote Code/Name	Donor Facility/Agreement/ Project		AIA	REVENUE	AIA	REVENUE	
		1152103202 Kenya Power and Lighting Company	-	-	868,000,000	5,337,000,000	
		1152103203 Rural Electrification Agency (REA)	-	-	350,000,000	-	
1162 - State Department for	501094 Regional Pastoral Livelihood	1162100100 Regional Pastoral Livelihood Resilience project.	-	-	271,200,000	805,567,474	
Livestock	Resilience project	1162100101 Headquarters	-	-	271,200,000	805,567,474	
	501112 National Agriculture and Rural	1165106200 National Agricultural & Rural Inclusivity Project (NARIGP).	-	-	100,000,000	3,630,328,422	
1165 - State Department for	Inclusive growth Project (NARIGP)	1165106201 National Agricultural & Rural Inclusivity Project (NARIGP)	-	-	100,000,000	3,630,328,422	
Crop Development	501124 Kenya Climate	1165105300 Kenya Climate Smart Agriculture Project (KCSAP).	-	-	58,640,789	2,796,324,478	
	Smart Agriculture Project (KCSAP)	1165105301 Kenya Climate Smart Agriculture Project (KCSAP)	-	-	58,640,789	2,796,324,478	
1166 - State Department for Fisheries,	501135 Kenya Marine Fisheries and Socio-	1166101400 Kenya Marine Fisheries & Socio-Economic Development Project.	-	-	-	70,000,000	
Aquaculture & the Blue Economy	Economic Development	1166101401 Kenya Marine Fisheries & Socio-Economic Development Project	-	-	-	70,000,000	
	501142 Kenya Industry and	1175102900 Kenya Industry and Entrepreneurship Project.	-	-	-	180,000,000	

			EXTERNAL RESOURCES FY 2019/2020			
			GRA	GRANTS		ANS
Vote Code/Name	Donor Facility/Agreement/ Project	Program and Sub-Program	AIA	REVENUE	AIA	REVENUE
	Entrepreneurship Project (KIEP)	1175102901 Kenya Industry and Entrepreneurship Project	-	-	-	180,000,000
1175 - State Department for Industrialization	501113 Kenya Youth	1175102500 Kenya Youth Empowerment and Opportunities Project.		-	•	604,000,000
muddinanzation	Employment and Opportunities Project	1175102501 Kenya Youth Empowerment and Opportunities Project	-	1	1	604,000,000
	501113 Kenya Youth Employment and Opportunities Project	1184100500 Establishment of National Labour Market Information System (LMIS).	-		-	300,000,000
1184 - State		1184100501 Establishment of National Labour Market Information System (LMIS)	-	-	-	300,000,000
Department for Labour		1184101800 Kenya Youth Empowerment and Opportunities Project.	-			2,370,000,000
		1184101801 Kenya Youth Empowerment and Opportunities Project	-	-	-	2,370,000,000
1185 - State Department for	Department for 501143 Kenya Social	1185104000 Kenya Social and Economic Inclusion Project.	365,569,200	-	-	1,789,000,000
Social and Economic Inclusion Proje Pensions &	Inclusion Project	1185104001 Kenya Social and Economic Inclusion Project	365,569,200	-	-	1,789,000,000

			EXTERNAL RESOURCES FY 2019/2020				
			GRA	NTS	LOANS		
Vote Code/Name	Donor Facility/Agreement/ Project	Program and Sub-Program	AIA	REVENUE	AIA	REVENUE	
Senior Citizens Affairs							
1193 - State Department for	501099 Kenya Petroleum Technical Assistance Project	1193100100 Kenya Petroleum Technical Assistance Project (KEPTAP).	164,232,000	165,500,000	1,079,821,100	384,549,800	
Petroleum	(KEPTAP)	1193100101 Headquarters	164,232,000	165,500,000	1,079,821,100	384,549,800	
1214 - State Department for	501113 Kenya Youth Employment and	1214100100 Kenya Youth Empowerment.	-	-	-	2,387,240,000	
Youth	Opportunities Project	1214100101 Headquarters	-	-	-	2,387,240,000	
1261 - The	501064 Judiciary Performance	1261100100 Judiciary Performance Improvement (PPF).	-	-	1,500,000,000	1,095,000,000	
Judiciary	Improvement (PPF)	1261100101 Headquarters	-	-	1,500,000,000	1,095,000,000	
TOTAL FUNDS I	FOR WORLD BANK IN K	SHS	777,801,200	3,249,556,344	45,010,726,166	53,530,822,550	
GLOBAL FUND							
	503010 Special Global Fund HIV Grant-KEN-	1071107700 Special Global Fund - HIV-AIDS Grant - KEN-H.	5,193,450,365	363,138,521	-	-	
1071 - The National	H-TNT	1071107701 Special Global Fund - HIV-AIDS Grant - KEN-H	5,193,450,365	363,138,521	-	-	
Treasury	503011 Special Global Fund Malaria Grant- KEN-M-TNT	1071107600 Special Global Fund - Malaria Grant - KEN-M.	1,771,201,219	65,814,599		-	
		1071107601 Special Global Fund - Malaria Grant - KEN-M	1,771,201,219	65,814,599	-	-	

			EXTERNAL RESOURCES FY 2019/2020				
			GRA	NTS	LOANS		
Vote Code/Name	Donor Facility/Agreement/ Project	Program and Sub-Program	AIA	REVENUE	AIA	REVENUE	
		1071107800 Special Global Fund - TB Grant - KEN-T.	591,245,266	22,904,088	-	-	
	T-TNT	1071107801 Special Global Fund - TB Grant - KEN-T	591,245,266	22,904,088	-	1	
	E02010 Charial Clabal	1081111300 Special Global Fund HIV Grant KEN-H-TNT.	-	1,450,000,000	-	-	
	503010 Special Global Fund HIV Grant-KEN- H-TNT	1081111301 Special Global Fund HIV Grant KEN-H-TNT	-	1,150,000,000	-	-	
		1081111302 National Aids Control Council	-	300,000,000	-	-	
1081 - Ministry of Health	503011 Special Global Fund Malaria Grant-	1081111400 Special Global Fund Malaria Grant KEN-M-TNT.	-	1,150,000,000	-	-	
	KEN-M-TNT	1081111401 Special Global Fund Malaria Grant KEN-M-TNT	-	1,150,000,000	-	-	
	503012 Special Global	1081111500 Special Global Fund TB Grant KEN-T-TNT.	-	583,987,147	-	-	
	Fund TB Grant-KEN- T-TNT	1081111501 Special Global Fund TB Grant KEN-T-TNT	-	583,987,147	-	-	
TOTAL FUNDS	FOR GLOBAL FUND IN F	(SHS	7,555,896,850	3,635,844,355	-	-	
EUROPEAN DE	VELOPMENT FUND (EDI	F/EEC)					
1011 - The Presidency	505072 Partnership for the Impl. of Natl.	1011101600 Kenya - EU Partnership on National Strategy to Counter Terrorism.	-	164,980,996	-	-	

			EXTERNAL RESOURCES FY 2019/2020				
			GRA	NTS	LOANS		
Vote Code/Name	Donor Facility/Agreement/ Project	Program and Sub-Program	AIA	REVENUE	AIA	REVENUE	
	Strategy to Counter Violent Extremism	1011101601 Kenya - EU Partnership on National Strategy to Counter Terrorism	-	164,980,996	-	-	
1032 - State	505063 Instruments for Devolution Advice	1032101800 IDEAS-Instrument for Devolution Advice and support .	-	521,699,933	-	-	
Department for Devolution	and Support (IDEAS)	1032101801 IDEAS-Instrument for Devolution Advice and support - HQ	-	521,699,933	-	-	
		1035101000 Ending Drought Emergencies: Support to Resilient Livelihood.	-	440,000,000		-	
1035 - State Department for	505065 Ending Drought Emergencies:	1035101001 Ending Drought Emergencies: Support to Resilient Livelihood	-	440,000,000	-	-	
Development of the ASAL	Support to Drought Risk Management	1035101600 Ending Drought Emergencies: Support to Resilient Livelihood II.	-	279,013,570		-	
		1035101601 Ending Drought Emergencies: Support to Resilient Livelihood II	-	279,013,570	-	-	
1071 - The National Treasury	505060 Regional integration implementation program	1071101400 Regional integration implementation program.	-	250,000,000	-	-	
,		1071101401 Headquarters	-	250,000,000	-	-	

			EXTERNAL RESOURCES FY 2019/2020			
		Program and Sub-Program	GRANTS		LOANS	
Vote Code/Name	Donor Facility/Agreement/ Project		AIA	REVENUE	AIA	REVENUE
	505048 Technical Support Programme	1071101300 Technical Support Programme (ERD).	-	20,000,000	-	-
	(ERD)	1071101301 Headquarters	-	20,000,000	-	-
1072 - State	505068 National Information Platform	1072108500 National Food and Nutrition Project - KNBS.	-	90,000,000		-
Department for Planning	for Food and Nutrition in Kenya	1072108501 National Food and Nutrition Project - KNBS	-	90,000,000		-
	505027 Rural Road	1091132000 Roads 2000.	584,900,000	-	-	-
	Rehabilitation (EC Roads 2000)	1091132004 EU Eastern Province PH 3	584,900,000	-	-	-
	505035 Transport Infrastructure for Regional Integration	1091101700 Transport Infrastructure for Regional Integration (Merille River-Mar	250,000,000	-	-	-
1091 - State	(Merille River-Marsabit	1091101701 Headquarters	250,000,000	-	-	-
Department for Infrastructure	505057 Nairobi Missing Link Roads	1091123200 Eu Missing Links (Eu Funded 67% & 33% GOK).	70,000,000	-		-
	and Non-Motorised Transport Facillities	1091123201 Eu Missing Links (Eu Funded 67% & 33% GOK)	70,000,000	-		-
	505058 Support to Road Sector: Capacity Building Component	1091102000 Support to Road Sector: Capacity Building Component.	100,000,000	-	-	-
		1091102001 Headquarters	100,000,000	-		

			EX	TERNAL RESOU	RCES FY 2019/20	020
			GRA	GRANTS		ANS
Vote Code/Name	Donor Facility/Agreement/ Project	Program and Sub-Program	AIA	REVENUE	AIA	REVENUE
1168 - State Department for	505070 Climate SMART Agricultural	1168100500 Climate Smart Agricultural Productivity Project (CS-APP).	-	250,000,000		-
Agricultural Research	Productivity Project (KALRO)	1168100501 Climate Smart Agricultural Productivity Project (CS-APP)	-	250,000,000	-	-
1107 - Ministry of Water and	505065 Ending Drought Emergencies: Support to Drought Risk Management	1107112300 Ending Drought Emergencies: Support To Drought Risk Management.	-	630,000,000		-
Sanitation		1107112301 Ending Drought Emergencies: Climate-Proofed Infrastructure	-	630,000,000	-	-
1108 - Ministry of Environment	505062 Water Tower Protection & Climate	1108103600 Kenya's Water Tower Protection & Climate Change (WaTER) Programme.	1,279,000,000	-	-	-
and Forestry	Change Mitigation & Adaptation (WATER)	1108103601 Kenya's Water Tower Protection & Climate Change (WaTER) Programme-HQ	1,279,000,000	-	-	-
TOTAL FUNDS F	OR EUROPEAN DEVEL	OPMENT FUND IN KSHS	2,283,900,000	2,645,694,499	•	-
EUROPEAN INV	ESTMENT BANK (EIB)					
1091 - State	506008 Regional Mombasa Port Access	1091102600 Mombasa Mariakani Highway Project.	-	-	-	500,000,000
Department for Infrastructure	Road - Mombasa- Mariakani Road	1091102603Dualling of Mombasa - Mariakani Road (Lot 2: Kwa Jomvu - Mariakani)	-	-	-	500,000,000

			EXTERNAL RESOURCES FY 2019/2020				
			GRA	GRANTS		ANS	
Vote Code/Name	Donor Facility/Agreement/ Project	Program and Sub-Program	AIA	REVENUE	AIA	REVENUE	
1152 - Ministry	506001 Olkaria I and	1152100800 Olkaria I and IV.	•	-	-	3,000,000,000	
of Energy	IV Project (GDC)	1152100801 Headquarters	-	-	-	3,000,000,000	
TOTAL FUNDS F	FOR EUROPEAN INVES	TMENT BANK IN KSHS	-	•	-	3,500,000,000	
AFRICAN DEVE	LOPMENT BANK (ADB/	ADF)					
1011 - The	510074 Technical Assistance Fund For	1011101700 Support to the Office of the President & President's Delivery Unit.	97,096,000	12,775,000	-	-	
Presidency	Middle Income Countries - (PDU)	1011101701 Support to the Office of the President & President's Delivery Unit	97,096,000	12,775,000	-	-	
1064 - State Department for Vocational and	510061 Support To Technical Vocational Education and	1064101100 38 GOK-AfDB TTIs PHASE II.		-	1,600,000,000	-	
Technical Training	Training for Relevant	1064101139 GoK-AfDB TVET Phase II - Headquarters	-	-	1,600,000,000	-	
1065 - State Department for University	510043 Support to Enhancement of Quality and Relevance in Higher Education,	1065100100 Support To Enhancement Of Quality And Relevance In Higher Education.		-	200,000,000	-	
Education	Science and Technology	1065100101 Headquarters	-	-	200,000,000	-	
1081 - Ministry of Health	510054 East Africa's Centers of Excellence	1081102500 East Africa's Centres of Excellence for Skills & Tertiary Education.	-	-	800,000,000	100,000,000	

			EXTERNAL RESOURCES FY 2019/2020			
		Program and Sub-Program	GRANTS		LOANS	
Vote Code/Name	Donor Facility/Agreement/ Project		AIA	REVENUE	AIA	REVENUE
	for Skills and Tertiary Education in	1081102501 East Africa's Centres of Excellence for Skills & Tertiary Education	-	-	800,000,000	100,000,000
	510036 Kenya Ethiopia (Turbi- Moyale) Road Project	1091102300 Kenya Ethiopia (Turbi- Moyale) Road Project Phase III Corridor Ph II.	-	-	70,000,000	-
	Phase III Corridor Ph II (Turb	1091102301 Headquarters	-	-	70,000,000	-
	510048 Nairobi Outer	1091123300 Nairobi Outering Roads.	-	20,000,000	1,480,000,000	-
	Ring Road Improvement Project	1091123301 Nairobi Outering Roads	-	20,000,000	1,480,000,000	-
	510060 Mombasa-	1091102600 Mombasa Mariakani Highway Project.	-	•	1,600,000,000	-
1091 - State Department for Infrastructure	Mariakani Highway Project	1091102602Dualling of Mombasa - Mariakani Road (Lot 1: Msa - Kwa Jomvu)	-	-	1,600,000,000	-
	510065 Sirari Corridor Accessibility and Road Safety Improvement Project: Isebania	1091115400 Isebania - Mukuyu - Kisii - Ahero Road (A1) Lot 1 & 2.	-	-	2,730,262,568	104,094,274
		1091115401 Isebania - Mukuyu - Kisii - Ahero Road (A1) Lot 1 & 2	-	-	2,730,262,568	104,094,274
	510069 Multinational: Kapchorwa-Suam-	1091116000 Kitale -Endebes - Suam Road.	-	-	1,500,000,000	-
	Kitale and Eldoret Bypass Roads Project	1091116001 Kitale -Endebes - Suam Road	-	-	1,500,000,000	-

			EXTERNAL RESOURCES FY 2019/2020				
			GRA	NTS	LOANS		
Vote Code/Name	Donor Facility/Agreement/ Project	Program and Sub-Program	AIA	REVENUE	AIA	REVENUE	
		1091116100 Eldoret Town Bypass Road.	-		1,500,000,000	-	
		1091116101 Eldoret Town Bypass Road	-	-	1,500,000,000	-	
	510066 Multinational Lake Victoria Maritime	1093100300 Multinational Lake Victoria Maritime Communication& Transport Project.	-		68,000,000	2,000,000	
Shipping and Maritime	Communication and Transport	1093100301 Multinational Lake Victoria Maritime Communication& Transport Project	-	-	68,000,000	2,000,000	
		1107107800 Kenya Towns Sustainable Water Supply and Sanitation Programme- Rift .		-	1,500,000,000	-	
		1107107801Kenya Towns Sustainable Water Supply and Sanitation Programme- Rift V	-	-	1,500,000,000	-	
1107 - Ministry of Water and Sanitation	510068 Kenya Towns Water and Sanitation Program	1107107900 Kenya Towns Sustainable Water Supply and Sanitation Programme-Tana.	-	-	1,700,000,000	-	
		1107107901Kenya Towns Sustainable Water Supply and Sanitation Programme-Tana	-	-	1,700,000,000	-	
		1107111400 Kenya Towns Sustainable Water Supply & Sanitation Programme - Athi.	-	-	1,800,000,000	-	

			EXTERNAL RESOURCES FY 2019/2020				
			GRA	GRANTS		LOANS	
Vote Code/Name	Donor Facility/Agreement/ Project	Program and Sub-Program	AIA	REVENUE	AIA	REVENUE	
		1107111401 Kenya Towns Sustainable Water Supply & Sanitation Programme - Athi	-	-	1,800,000,000	-	
	510049 Thwake MultiPurpose Water Development Program	1107115200 Thwake MultiPurpose Water Development Program Phase I.	-	-	4,000,000,000	100,000,000	
	Phase I	1107115201 Headquarters	-	-	4,000,000,000	100,000,000	
1108 - Ministry of Environment	510075 Green Zones Development Support	1108106300 Green Zones Development Support Project Phase II.		-	300,000,000	200,000,000	
and Forestry	Project Phase II	1108106301 Green Zones Development Support Project Phase II	-	-	300,000,000	200,000,000	
	510038 Eastern Africa Inter-connector	1152101800 Eastern Electricity Highway Project (Ethiopia- Kenya Interconnector).	•	-	677,000,000	-	
	(Ethiopa-Kenya)	1152101801 Headquarters	-	-	677,000,000	-	
1152 - Ministry	510053 Last Mile Electricity Connectivity	1152102700 Last Mile Electricity Connectivity.	-	-	1,000,000,000	-	
of Energy	,	1152102701 Headquarters	-	-	1,000,000,000	-	
	510062 Multinational Kenya Tanzania	1152103100 Multi-National Kenya-TZ Power Interconnection Project.	-	-	1,000,000,000	-	
	Power Interconnection Project (Kenya Component)	1152103101 Kenya Component - Headquarters	-	-	1,000,000,000	-	

			EX	TERNAL RESOU	RCES FY 2019/20)20
			GRA	NTS	LOANS	
Vote Code/Name	Donor Facility/Agreement/ Project	Program and Sub-Program	AIA	REVENUE	AIA	REVENUE
	510067 Last Mile Connectivity - Phase II	1152102700 Last Mile Electricity Connectivity.	-	-	2,380,000,000	120,000,000
	,	1152102701 Headquarters	-	-	2,380,000,000	120,000,000
	510042 Drought Resilience and Sustainable Livelihood Programme in Horn of	1165102400 Drought Resilience and Sustainable Livelihood Programme in Horn of A	-	-	892,476,016	160,570,900
	Africa	1165102401 Headquarters	-	-	892,476,016	160,570,900
	510063 Small Scale Irrigation and Value	1165105100 Small Scale Irrigation and Value Addition Project.	532,961,979	94,052,109	721,408,210	76,609,730
1165 - State	Addition Project (SIVAP)	1165105101 Small Scale Irrigation and Value Addition Project	532,961,979	94,052,109	721,408,210	76,609,730
Department for Crop Development	510073 Empowering Novel Agri-Business	1165106900 Enable Youth Kenya Programme.	-	-	250,000,000	51,100,000
Вечеюринен	Led Employment (Enable) Youth Kenya Program	1165106901 Enable Youth Kenya Programme - HQ	-	-	250,000,000	51,100,000
	510076 Multinational: Rural Livelihoods'	1165106800 Rural Livelihoods Adaptation to Climate Change (RLACC).	60,001,000	74,000,000	-	-
	Adaptation to Climate Change (RLACC)	1165106801 Rural Livelihoods Adaptation to Climate Change (RLACC)	60,001,000	74,000,000	-	-
TOTAL FUNDS I	FOR AFRICAN DEVELO	PMENT BANK IN KSHS	690,058,979	200,827,109	27,769,146,794	914,374,904
ARAB BANK FO	R ECONOMIC DEVELOR	PMENT				

			EX	TERNAL RESOU	RCES FY 2019/20)20
			GRAI	NTS	LOA	ANS
Vote Code/Name	Donor Facility/Agreement/ Project	Program and Sub-Program	AIA	REVENUE	AIA	REVENUE
	512015 Kenyatta National Hospital	1081101700 KNH Burns and Pediatrics Center.	-	-	140,000,000	-
	Mational Hospital	1081101703 BADEA Contribution	-	-	140,000,000	-
4004 Ministra	512020 Rongai	1081102700 Rongai Hospital Project(Trauma Management Center).	-	-	50,757,500	-
1081 - Ministry of Health	Hospital Project	1081102701 Rongai Hospital Project(Trauma Management Center)	-	-	50,757,500	-
	512021 Cancer Centre in Kisii Hospital Project	1081109500 Construction of a Cancer Centre at Kisii Level 5 Hospital.	-	-	200,000,000	10,000,000
		1081109501 Construction of a Cancer Centre at Kisii Level 5 Hospital	-	-	200,000,000	10,000,000
	512017 Nuno-	1091100300 Nuno-Modogashi Road.	-	-	300,880,000	
1091 - State	Modogashe Road	1091100301 Headquarters	-	-	300,880,000	-
Department for	512022 Gilgil -	1091128100 Gilgil - Machinery.	-	-	80,000,000	-
Infrastructure	Machinery Road Project	1091128101 Gilgil - Machinery	-	-	80,000,000	-
1107 - Ministry of Water and Sanitation	512019 Rehabilitation of Water Supply and Sewerage for Oloitokitok Town	1107102400 Rehabilitation Of Water Supply And Sewerage For Oloitokitok Town. 1107102401 Headquarters	-	-	200,000,000 200,000,000	-
1152 - Ministry of Energy	512018 Rural Electrification Project	1152104400 Electrification of Public Facilities.	-	-	230,000,000	-

			EX	TERNAL RESOU	RCES FY 2019/20)20	
			GRA	NTS	LO	ANS	
Vote Code/Name	Donor Facility/Agreement/ Project	Program and Sub-Program	AIA	REVENUE	AIA	REVENUE	
		1152104401 Electrification of Public Facilities	-	-	230,000,000	-	
TOTAL FUNDS I	FOR ARAB BANK FOR E	ECONOMIC DEVELOPMENT IN KSHS	-	-			
ORGANIZATION	OF PETROLEUM EXPO	PRTING COUNTRIES (OPEC)					
1081 - Ministry of Health	513008 Kenyatta National Hospital	1081101700 KNH Burns and Paediatrics Center.	-	-	182,000,000	-	
		1081101702 OPEC Fund for International Development Contribution	-	-	182,000,000	-	
1091 - State	513009 Nuno-	1091100300 Nuno-Modogashi Road.	-	-	300,880,000	-	
Department for Infrastructure	Modogashe Road	1091100301 Headquarters	-	-	300,880,000	-	
1152 - Ministry	513010 Rural	1152104400 Electrification of Public Facilities.	-	-	230,000,000	-	
of Energy	Electrification Project	1152104401 Electrification of Public Facilities	-	-	230,000,000	-	
TOTAL FUNDS I	FOR OPEC IN KSHS		-	-	712,880,000	-	
UNITED NATION	IS DEVELOPMENT PRO	,					
1108 - Ministry of Environment	517100 - Low Emission and Climate	1108100500 Low Emission And Climate Resilient Development In Kenya.	100,000,000	-	-	-	
and Forestry	Resilient Development in Kenya	1108100501 Headquarters	100,000,000	-	-	-	

			EX	TERNAL RESOU	RCES FY 2019/20	020
			GRA	NTS	LO	ANS
Vote Code/Name	Donor Facility/Agreement/ Project	Program and Sub-Program	AIA	REVENUE	AIA	REVENUE
	517107 Sound Chemicals Management	1108102500 Sound Chemicals Management Mainstreaming & UPOPs Reduction in Kenya.	70,000,000	47,000,000	-	-
	Mainstreaming & UPOPs Reduction in Kenya	1108102501 Sound Chemicals Management Mainstreaming & UPOPs Reduction in Kenya	70,000,000	47,000,000	-	-
	517110 Implementation of the	1108106000 Implementation of the FCPF REDD+Readiness.	130,000,000	-	-	-
	FCPF REDD+ Rediness Project	1108106001 Implementation of the FCPF REDD+Readiness	130,000,000	-	-	-
TOTAL FUNDS I	FOR UNDP IN KSHS		300,000,000	47,000,000	-	-
	IS FUND FOR POPULAT	ION ACTIVITIES (UNFPA)				
1065 - State	519030 Generating	1065100400 University of Nairobi.	2,000,000	6,000,000	-	-
Department for University Education	Evidence for Population Dynamics	1065100408 Generating Evidence for Population Dynamics	2,000,000	6,000,000	-	-
1066 - State Department for	519037 Coordination and Impl. of Health	1066104600 Health and Life skills Education.	3,211,640	7,000,000	-	-
Early Learning & Basic Education	and Life Skills Education Programmes	1066104601 Health and Life skills Education	3,211,640	7,000,000	-	-
1072 - State Department for	519004 Data Collection and Data	1072100900 Data Collection and Data Base Development.	8,520,000	58,445,000		-
Planning	Base Development	1072100901 Headquarters	8,520,000	58,445,000	-	-

			EX	TERNAL RESOUR	RCES FY 2019/20)20
			GRA	NTS	LO	ANS
Vote Code/Name	Donor Facility/Agreement/ Project	Program and Sub-Program	AIA	REVENUE	AIA	REVENUE
	519017 M&E	1072101000 M&E Directorate.	1,768,000	5,000,000	-	-
	Directorate	1072101001 Headquarters	1,768,000	5,000,000	-	-
	519023 National Council for population Development	1072100800 Integration and Coordination with ICPD POA-NCAPD.	7,127,400	49,245,416	-	-
	Вотогоритоп	1072100801 Headquarters	7,127,400	49,245,416	-	-
1212 - State	519036 Gender Based Violence and	1212100700 Gender Based Violence & Reproductive Health Rights.	-	12,000,000	-	-
Department for Gender	Reproductive Health Rights	1212100701 Gender Based Violence & Reproductive Health Rights	-	12,000,000	-	-
1214 - State Department for	519039 Youth Empowerment	1214100900 Youth Empowerment.	-	7,000,000	-	-
Youth		1214100901 Youth Empowerment	-	7,000,000	-	-
2141 - National Gender and	519038 Prevention and Response to	2141100300 Prevention and Response to Gender-Based Violence.	-	4,000,000	-	-
Equality Commission	Gender Based violence	2141100301 Prevention and Response to Gender-Based Violence	-	4,000,000	-	-
1291 - Office of the Director of	519037 Coordination and Implementation of	1291101000 UNFPA 8th Country Programme on FGM.	-	3,615,000	-	-
Public Prosecutions	Health and Life Skills Education Programmes	1291101001 UNFPA 8th Country Programme on FGM	-	3,615,000	-	-
TOTAL FUNDS I	FOR UNFPA IN KSHS		22,627,040	152,305,416	-	-

			EX	TERNAL RESOU	RCES FY 2019/20	020
			GRA	NTS	LO	ANS
Vote Code/Name	Donor Facility/Agreement/ Project	Program and Sub-Program	AIA	REVENUE	AIA	REVENUE
UNITED NATION	NS ENVIRONMENTAL PR	ROGRAMME (UNEP)				
	521009 Phasing out Ozone Depleting Substances Project Operationalized.	1108100600 Phasing out Ozone Depleting Substances Project Operationalized 1108100601 Headquarters	-	15,000,000 15,000,000	-	-
	521010 Strengthening Capacity of Kenya to Control Transboundary Movements of Harz	1108106400 Capacity Building for Control of Movement of Hazardous Wastes & Chem.	-	15,000,000	-	-
1108 - Ministry		1108106401 Capacity Building for Control of Movement of Hazardous Wastes & Chemicals	-	15,000,000	-	-
of Environment and Forestry	521014 Support to Kenya for the Revision of the NBSAPs and	1108100700 Support to Kenya for the Revision of the NBSAPs and Development of Fifth.	-	9,090,900	-	-
	Development of Fifth	1108100701 Headquarters	-	9,090,900	-	-
	521015 National Action Plan on Artisanal and Small- Scale Gold Mining (ASGM)	1108103300 National Action Plan for Artisanal Small-Scale Gold Mining	-	19,000,000	-	-
		1108103301 National Action Plan for Artisanal Small-Scale Gold Mining	-	19,000,000	-	-

			EX	TERNAL RESOU	RCES FY 2019/20	020
			GRA	NTS	LO	ANS
Vote Code/Name	Donor Facility/Agreement/ Project	Program and Sub-Program	AIA	REVENUE	AIA	REVENUE
	521016 Support to Produce 6th Nat. report to the	1108106200 National Report on the Convention on Biological Diversity (CBD).	-	10,000,000		•
	Convention on Bio. Diversity	1108106201 National Report on the Convention on Biological Diversity (CBD)	-	10,000,000	-	-
	521017 Support Insti. Strength. at The Nat.	1108106500 Strengthen National Institutions to Enhance Minamata and the Saicm.	-	9,000,000	-	-
	Level to Enhance Minamata & Saicm	1108106501 Strengthen National Institutions to Enhance Minamata and the Saicm		9,000,000	-	-
TOTAL FUNDS I	FOR UNITED NATIONS E	ENVIRONMENTAL PROGRAMME IN	-	77,090,900	-	-
UNITED NATION	IS INTERNATIONAL CHI	LDREN EDUCATION FUND (UNICEF)				
1021 - State Department for	522124 Birth	1021101800 Maintenance & Roll-Out of Civil Registration & Vital Statistics Syst.	50,000,000	-	-	
Interior	Registration	1021101802 Digital Birth Registration System	50,000,000	-	-	-
1066 - State Department for	522023 Early Childhood	1066100500 Early Childhood Development.	10,000,000	5,000,000	-	•
Early Learning	Development	1066100501 Headquarters	10,000,000	5,000,000	-	-
& Basic Education	522033 WASH Access and Utilisation	1066104200 Wash Access and Utilization.	4,000,000	-	-	-

			EX	TERNAL RESOUR	CES FY 2019/20	2020	
			GRAI	NTS	LO	ANS	
Vote Code/Name	Donor Facility/Agreement/ Project	Program and Sub-Program	AIA	REVENUE	AIA	REVENUE	
		1066104201 Wash Access and Utilization	4,000,000	-	-	-	
1071 - The	522017 Social Policy	1071108000 Social Policy.	1,000,000	7,000,000	1	-	
National Treasury	(MOF)	1071108001 Social Policy	1,000,000	7,000,000	-	-	
,	522067 Social Policy	1072101200 Social Policy and Research.	6,000,000	6,000,000	-	-	
	and Research	1072101201 Headquarters	6,000,000	6,000,000	-	-	
	522084 Social Policy	1072101300 Social Policy (MED).	2,000,000	-		-	
1072 - State	(MED)	1072101301 Headquarters	2,000,000	-	-	-	
Department for Planning	522122 - Child Sensitive Budget Analysis (KIPPRA)	1072108600 Child Sensitive Budget Analysis.	-	5,000,000	-	-	
Fiailillig		1072108601 Child Sensitive Budget Analysis	-	5,000,000	-	-	
	522035 Social Policy	1072101100 Social Policy and Statistics (KNBS).	6,000,000	7,000,000	•	-	
	and Statistics (KNBS)	1072101101 Headquarters	6,000,000	7,000,000	-	-	
1081 - Ministry of Health	522060 Environmental Health Services	1081103300 Environmental Health Services.	37,400,500	-	-	-	
	nealli Services	1081103301 Headquarters	37,400,500		-	-	
1107 - Ministry of Water and	522033 WASH Access	1107112000 WASH Access and Utilization	41,537,900	-	-	-	
Sanitation	and Utilization	1107112001 WASH Access and Utilization	41,537,900	-	-	-	

			EX	TERNAL RESOU	RCES FY 2019/20	020
			GRA	NTS	LO	ANS
Vote Code/Name	Donor Facility/Agreement/ Project	Program and Sub-Program	AIA	REVENUE	AIA	REVENUE
1185 - State Department for Social Protection,		1185100200 Integrated Protective Services.	74,000,000	6,000,000	-	-
Pensions & Senior Citizens Affairs		1185100201 Headquarters	74,000,000	6,000,000	-	-
1212 - State	500050 OL 11	1212100800 Child Protection, Legal and Policy Reforms.	2,000,000	-		
Department for Gender	522052 Child Protection Legal and Policy Reform	1212100801 Child Protection, Legal and Policy Reforms	2,000,000	-	-	-
1252 - State Law Office and		1252102100 Child Protection Legal and Policy Reform.	4,000,000	-	-	-
Department of Justice		1252102101 Child Protection Legal and Policy Reform	4,000,000	-	-	-
1291 - Office of the Director of		1291101400 Child Protection and Legal Policy Reform.	3,500,000	-	-	-
Public Prosecutions		1291101401 Child Protection and Legal Policy Reform	3,500,000	-	-	-
TOTAL FUNDS FEDUCATION FU		NTERNATIONAL CHILDREN	241,438,400	36,000,000	-	-
GLOBAL ALLIA	NCE VACCINE INITIATIV	/E (GAVI)				
1081 - Ministry of Health	524001 Health System Management	1081103500 Health System Management.	2,600,000,000	-	-	-

			EX	TERNAL RESOU	RCES FY 2019/20)20		
			GRA	NTS	LO	ANS		
Vote Code/Name	Donor Facility/Agreement/ Project	Program and Sub-Program	AIA	REVENUE	AIA	REVENUE		
	-	1081103501 Health System Management (GAVI Vaccines)	2,600,000,000	-	-	-		
TOTAL FUNDS F	OR GAVI IN KSHS		2,600,000,000					
FOOD AND AGR	ICULTURAL ORGANIZA	ATION (FAO)						
1081 - Ministry	525047 Sup. Govt in Dev. & Impl. Of Nat.	1081117700 Development & Implementation of National Food-Based Dietary Guidelines.	14,300,000	-	-	1		
of Health	Food Based Dietary Guidelines (FBDGS)	1081117701 Development & Implementation of National Food-Based Dietary Guidelines	14,300,000	-	-	-		
1162 - State Department for	525044 Livestock Programming for Nutritional Improvement in Children Under 5 Yrs	1162104300 Livestock Programming for Nutritional Improvement in Children Under 5yrs.	100,000,000	-	-	-		
Livestock		1162104301 Livestock Programming for Nutritional Improvement. in Children Under 5yrs	100,000,000	-	-	-		
1166 - State Department for Fisheries,	525043 Aquaculture Business	1166101300 Aquaculture Business Development Project (ABDP).	25,000,000	-		-		
Aquaculture & the Blue Economy	Development Project For Kenya	1166101301 Aquaculture Business Development Project (ABDP)	25,000,000	-	-	-		
	FOR FOOD AND AGRICU	JLTURAL ORGANIZATION (FAO) IN	139,300,000	-	-	-		
INTERNATIONAL	L FUND FOR AGRICULT	URAL DEVELOPMENT (IFAD)						

			EX	TERNAL RESOUI	RCES FY 2019/20)20
			GRA	NTS	LOA	ANS
Vote Code/Name	Donor Facility/Agreement/ Project	Program and Sub-Program	AIA	REVENUE	AIA	REVENUE
1162 - State Department for	526005 Smallholders Dairy Commecialization	1162100400 Smallholders Dairy Commercialization Programme.	-	2,200,000	304,037,662	280,194,864
Livestock	Pogramme	1162100401 Headquarters	-	2,200,000	304,037,662	280,194,864
1165 - State Department for Crop	526011 KCEP II Climate Resilient Agricultural	1165102900 Kenya Cereal Enhancement Programme (KCEP).	27,970,662	546,214,000	345,455,455	1,213,786,000
Development	Livelihoods (CRAL)	1165102901 Headquarters	27,970,662	546,214,000	345,455,455	1,213,786,000
1166 - State Department for Fisheries, Aquaculture &	526012 Aquaculture Business Development Programme (ABDP)	1166101300 Aquaculture Business Development Project (ABDP).	-	-	146,673,103	156,203,852
the Blue Economy		1166101301 Aquaculture Business Development Project (ABDP)	-	-	146,673,103	156,203,852
1071 - The	526008 Profit	1071101600 Profit Programme.	-	9,000,000	-	316,000,000
National Treasury	Programme	1071101601 Headquarters	-	9,000,000	-	316,000,000
1107 - Ministry of Water and	526009 Upper Tana Natural Resources	1107102600 Upper Tana Natural Resources Management Project.	-	-	100,000,000	700,000,000
Sanitation Management Project 11071		1107102601 Headquarters	-	-	100,000,000	700,000,000
	TOTAL FUNDS FOR IFAD IN KSHS			557,414,000	896,166,220	2,666,184,716
UNITED NATION	IS WOMEN (UN WOMEN	, 				
	530010 Making every woman and girl count	1072108700 Making Every Woman and Girl Count.	52,985,610	-	-	-

			EX	TERNAL RESOU	IRCES FY 2019/20	020	
			GRA	NTS	LO	ANS	
Vote Code/Name	Donor Facility/Agreement/ Project	Program and Sub-Program	AIA	REVENUE	AIA	REVENUE	
1072 - State Department for Planning		1072108701 Making Every Woman and Girl Count	52,985,610	-	-	-	
1212 - State Department for	530004 Enhancing Gender Directorate's Role in Gender	1212100600 Enhancing Gender Mainstreaming & Women Empowerment.	37,652,764	-	-	-	
Gender	Mainstreaming & Women's Emp	1212100601 Enhancing Gender Mainstreaming & Women Empowerment	37,652,764	-	-	-	
TOTAL FUNDS F	OR UNITED NATIONS V	VOMEN IN KSHS	90,638,374	-	-	-	
TOTAL ESTIMATES FOR FINANCIAL YEAR 2019/2020 IN KSHS			19,309,731,755	14,474,816,167	195,447,943,207	65,247,885,075	
TOTAL LOANS AND GRANTS FOR FINANCIAL YEAR 2019/2020 IN KSHS			33,784,547,922 260,695,828				
GROSS TOTAL I	ESTIMATES FOR FINAN	CIAL YEAR 2019/2020 IN KSHS	294,480,376,204				

2.8 Trend in Donor Commitments Versus Disbursement

The table below shows trend analysis in development partner commitments versus disbursement. The analysis is from Financial Years 2015/2016 to 2019/2020

There was an increase in disbursements from Financial Year 2015/2016 to 2019/2020 as shown in Table VIII below:

Table VIII: Trend in Donor Commitments Versus Disbursement

FINANCIAL YEAR		PRINTED REVISED ESTIMATES					DISBURSEMENT DETAILS (FIGURES)				
	LOANS REVENUE	GRANTS REVENUE	LOANS AIA	GRANTS AIA	TOTALS PRINTED/ REVISED	LOANS REVENUE	GRANTS REVENUE	LOANS AIA	GRANTS AIA	DISBURSED TOTALS	
2014/2015	50,896,810,312	12,374,851,930	253,432,401,119	42,384,698,026	359,088,761,387	28,932,468,197.55	7,685,085,256.70	189,286,895,045.51	16,181,859,935.77	242,086,308,435.53	67.42
2015/2016	40,849,148,093	17,024,520,876	255,058,525,529	40,540,967,005	353,473,161,503	23,582,507,678	7,174,643,459	111,747,730,558	14,941,993,596	157,446,875,291.63	44.54
2016/2017	43,239,836,263	17,845,009,597	269,474,305,873	32,676,530,087	363,235,681,820	28,434,386,816	10,769,922,993	221,253,981,928	12,839,614,973	273,297,906,710	75.2
2017/2018	33,573,859,777	12,974,386,900	186,394,359,497	23,878,502,059	256,821,108,233	24,213,952,576	9,373,510,678	162,871,882,458	12,394,663,912	208,854,009,624	81%
2018/2019	54,219,788,207	13,448,954,794	205,285,109,398	15,010,295,821	287,964,148,220	41,686,665,290	7,554,823,787	191,673,192,164	6,889,943,511	247,804,624,752	86%

Figure XII: Composition of External Financing 2014 - 2019

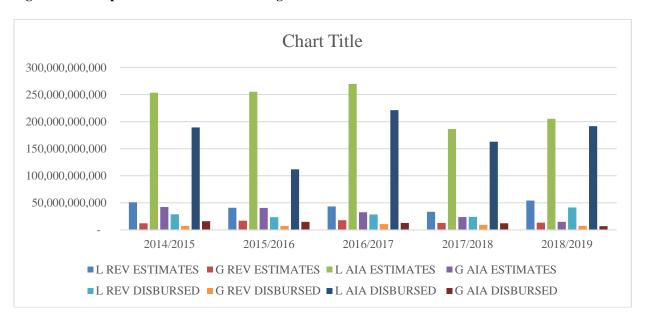
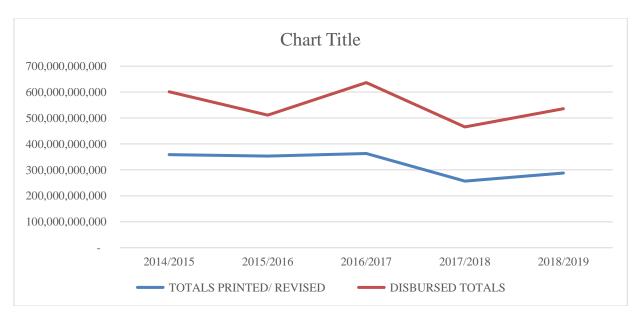


Figure XIII: External Financing Estimates and Disbursements 2015 - 2019



2.9	Bilateral Donor Revi	sed Estimates versu	s Disbursement a	ıs at 30 th	June,	2020
_,,		, c a = c (111110000) c 1010 (1			.,	

The Table below gives Bilateral Donor Revised Estimates versus Disbursement as at 30th June, 2020. During the financial year, South Korea had the highest disbursement at 106%, followed by Netherlands at 100% and China at 99%. The lowest disbursement was recorded in Finland at 0%, India at 9% and Belgium at 39%.

Under Multilateral Donors, African Development Bank/Fund had the highest disbursement at 93%, followed by Nordic Development Fund (NDF) at 89% and IDA at 87%. The lowest disbursement was recorded in European Investment Bank, UNICEF, GETF and WFP all at 0%

	ia: Details of	f Revised Estin				1010/2019						
OR	DONOR	REVISED II ESTIMATES 2018/2019				DISBURSEMENT AS AT 30th JUNE 2018					% DISBURSEI	
DONOR CODE	NAME		AIA		REVENUE	TOTAL	Al	Í A	REVE	ENUE	TOTAL	DISBURSEL
<u> </u>		GRANTS	LOANS	GRANTS	LOANS	REVISED II	GRANTS	LOANS	GRANTS	LOANS	REVISED II	
BILA	TERAL DO	NORS										
025	CHINA	-	93,712,711,802	-	-	93,712,711,802	-	92,293,995,500	-	-	92,293,995,500	98%
021	JAPAN	406,000,000	7,550,000,000	300,000,000	192,000,000	8,148,000,000	-	6,319,944,346	_	115,821,579	6,435,765,925	79%
016	AFD FRANCE	360,687,950	4,606,965,259	38,000,000	4,581,110,655	9,586,763,864	104,029,593	3,884,036,457	_	4,078,617,024	8,066,683,074	84%
011	ITALY	-	23,486,168,269	155,704,145	84,000,000	23,725,872,414		21,572,228,250		-	21,572,228,250	91%
014	KFW GERMANY	398,000,000	2,925,000,000	100,000,000	-	3,423,000,000	110,900,964	2,577,806,907	-	-	2,688,707,871	79%
023	INDIA	-	348,000,000	-	-	348,000,000		31,696,033	_	-	31,696,033	9%
001	DENMARK	10,000,000	-	1,720,500,000	-	1,730,500,000	_	_	1,528,902,067	-	1,528,902,067	88%
038	ISRAEL		-	-	-	0		_	_	-	-	0%
007	BELGIUM		3,110,000,000	-	-	3,110,000,000		2,530,601,172	_	-	2,530,601,172	81%
004	SWEDEN	-	-	1,403,037,478	-	1,403,037,478	-	_	545,484,580	-	545,484,580	39%
040	DFID (UK)	1,516,250,000	-	-	-	1,516,250,000	-	_	_	-	-	0%
012	SPAIN	-	396,765,590	-	-	396,765,590	-	-	-	-	-	0%
003	NETHERLAN DS	-	4,917,072,608	-	-	4,917,072,608	-	3,734,482,754	-	-	3,734,482,754	76%
020	ABU DHABI	-	416,000,000	-	-	416,000,000	_	479,497,521	-	-	479,497,521	115%
006	FINLAND	-	-	100,000,000	-	100,000,000	_	-	-	-	-	0%
018	KUWAIT	-	555,000,000	-	-	555,000,000		599,266,350	-	-	599,266,350	108%
015	GIZ GERMANY	-	-	-	_	0	_	_	_	-	-	0%
024	SOUTH KOREA	-	260,900,000	-	_	260,900,000	-	250,000,000	_	-	250,000,000	96%
031	USAID USA	660,000,000	-	-	-	660,000,000	-	_	_	-	-	0%
043	POLAND	-	600,000,000	-	-	600,000,000	_	589,745,000	-	=	589,745,000	98%

1						768,000,000						
013	AUSTRIA		768,000,000		•	870,614,903	1	_				0%
			, ,		-	58,717,525	-					
019	SAUDI Arabia		870,614,903					778,978,761			778,978,761	89%
034	FORD FOUN			58,717,525					20,500,000		20,500,000	35%
TOTA BILAT DONG	ERAL	3,350,937,950	144,523,198,431	3,575,959,148	4,857,110,655	156,307,206,184	214,930,557	135,642,279,051	2,094,886,647	4,194,438,603	142,146,534,858	91%
MUL	TILATERA	L DONORS		·		·						
501	IDA	737,500,000	33,183,134,037	4,530,530,462	47,276,690,357	85,727,854,856	597,318,865	31,530,595,442	2,543,555,974	35,658,891,140	70,330,361,421	82%
510	ADB/F	556,201,980	25,367,933,900	166,440,028	232,987,195	26,323,563,103	134,168,509	22,381,802,053	87,142,681	213,172,430	22,816,285,673	87%
503	GLOBAL Fund	5,643,883,891	-	3,646,485,755	-	9,290,369,646	5,043,334,937	-	2,133,407,578	-	7,176,742,515	77%
505	EDF	1,559,000,000	_	822,531,058	_	2,381,531,058	850,372,088	_	443,235,764	-	1,293,607,852	54%
526	IFAD	190,020,000	660,973,942	205,877,515	1,853,000,000	2,909,871,457	49,818,556	648,047,094	202,034,937	1,620,163,116	2,520,063,703	87%
513	OPEC	-	811,219,088	-	_	811,219,088		813,364,802	_	-	813,364,802	100%
512	BADEA	-	638,650,000	-	_	638,650,000		657,103,723		-	657,103,723	103%
523	WFP	-	_	-	_	-	_	_	_	-	-	0%
519	UNFPA	7,000,000	_	35,700,000	_	42,700,000	_	_	_	-	-	0%
502	GETF	-	_	-	_	-	_	_	_	-	-	0%
521	UNEP	-	_	34,000,000	_	34,000,000	_	_	16,774,102	-	16,774,102	49%
522	UNICEF	59,750,000	_	31,700,000	_	91,450,000	_	_	2,868,000	-	2,868,000	3%
506	EIB	-	_	-	_	-	_	_	_	-	-	0%
517	UNDP	306,002,000	_	97,000,000	_	403,002,000	_	_	30,311,504	-	30,311,504	8%
527	NDF	-	_	-	_	-	_	_	_	-	-	0%
520	UNIDO	-				-	_	_	_	-	-	0%
524	GAVI	2,600,000,000				2,600,000,000	_				-	0%
531	AGRA	-	_	1,530,828	_	1,530,828	_	-	_	-	-	0%
535	UN- HABITAT			1,200,000		1,200,000			606,600		606,600	51%
TOTA MULT DONO	ILATERAL	11,659,357,871	60,661,910,967	9,572,995,646	49,362,677,552	131,256,942,036	6,675,012,955	56,030,913,114	5,459,937,140	37,492,226,686	105,658,089,895	80%
GRAN	D TOTAL	15,010,295,821	205,185,109,398	13,148,954,794	54,219,788,207	287,564,148,220	6,889,943,512	191,673,192,165	7,554,823,787	41,686,665,289	247,804,624,753	86%

2.10 Summary of Grants and Loans Disbursement Status – cumulative FY 2019/2020

The table below gives a Summary of Grants and Loans Disbursement Status – cumulative FY 2019/2020. The table shows disbursement being highest under Loans AIA at 94% and lowest under Grants Revenue at 64%.

The overall disbursement for the financial year was at 89%.

Table X: Summary of Grants and Loans Disbursement Status – cumulative FY 2019/2020

Summary of Grants and Loans Disbursement Status - Cumulative FY 2018/2019										
	FOR THE PERIOD ENDING 30 JUNE 2019									
FUNDING TYPE	PRINTED REVISED ESTIMATES ESTIMATES 1 2017/2018 2017/2018		REVISED ESTIMATES 11 2017/2018	TOTAL REVISED ESTIMATES 2017/2018	CUMMULATIVE DISBURSEMENT	% Achieved against Revised Estimates				
LOANS REVENUE	55,294,901,363	-	(1,075,113,156)	54,219,788,207	41,686,665,290	77%				
GRANTS REVENUE	12,920,454,556	1	528,500,238	13,448,954,794	7,554,823,787	56%				
LOANS AIA	191,522,379,388	-	13,762,730,010	205,285,109,398	191,673,192,164	93%				
GRANTS AIA	27,066,532,447	1	(12,056,236,626)	15,010,295,821	6,889,943,511	46%				
TOTALS	286,804,267,754	-	1,159,880,466	287,964,148,220	247,804,624,752	86%				

ANNEX I: RESOURCE MOBILIZATION DEPARTMENT TECHNICAL TEAM

The External Handbook was developed by a team of officers from the Resource Mobilization Department listed below:

- 1. Moses K. Kanagi
- 2. Naomi Matheri
- 3. Kenrick Ayot
- 4. Patrick Macharia
- 5. Penninah Mukami
- 6. Warui Maina
- 7. Grace Bruno
- 8. Elizabeth Chepkemboi
- 9. Kizito Kiguta
- 10. Michael Mukanzi
- 11. Wachuka Gakuo
- 12. Douglas Manyara
- 13. Timothy M. Ndekere
- 14. Anthony Mukira
- 15. Caroline Mweni
- 16. Grace Wanderi

ANNEX II LIST OF MTEF SECTORS AND MINISTRIES

SECTOR	MINISTRY/ STATE DEPARTMENT
0100000 Agriculture, Rural & Urban	1112 Ministry of Lands and Physical Planning
Development	1162 State Department for Livestock.
Development	*
	1165 State Department for Crop Development
	1166 State Department for Fisheries, Aquaculture & the Blue Economy
	1168 State Department for Agricultural Research
	2021 National Land Commission
0200000 Energy, Infrastructure And	1091 State Department for Infrastructure
ICT	1092 State Department for Transport
	1093 State Department for Shipping and Maritime
	1094 State Department for Housing & Urban Development
	1094 State Department for Public Works
	1122 State Department for Information Communications and Technology & Innovation
	1123 State Department for Broadcasting & Telecommunications
	1152 State Department for Energy
0200000 C 1E : 1	1193 State Department for Petroleum
0300000 General Economic and Commercial Affairs	1173 State Department for Cooperatives
Commercial Attairs	1174 State Department for Trade
	1175 State Department for Industrialization
	1202 State Department for Tourism
0400000 11 1/1	1221 State Department for East African Community
0400000 Health	1081 Ministry of Health
0500000 Education	1064 State Department for Vocational and Technical Training
	1065 State Department for University Education
	1066 State Department for Early Learning & Basic Education
	1068 State Department for Post Training and Skills Development
	2091 Teachers Service Commission
0600000 Governance, Justice, Law	1021 State Department for Interior
and Order	1023 State Department for Correctional Services
	1024 State Department for Immigration and Citizen Services
	1252 State Law Office and Department of Justice
	1271 Ethics and Anti-Corruption Commission
	1291 Office of the Director of Public Prosecutions
	1311 Office of the Registrar of Political Parties
	1321 Witness Protection Agency
	2011 Kenya National Commission on Human Rights

SECTOR	MINISTRY/ STATE DEPARTMENT
	2031 Independent Electoral and Boundaries Commission
	2101 National Police Service Commission
	2141 National Gender and Equality Commission
	2151 Independent Policing Oversight Authority
0700000 Public Administration And	1011 The Presidency
International Relations	1032 State Department for Devolution
	1035 State Department for Development of the ASAL
	1052 Ministry of Foreign Affairs
	1071 The National Treasury
	1072 State Department for Planning
	1213 State Department for Public Service
	1214 State Department for Youth
	1222 State Department for Regional and Northern Corridor
	Development
	2061 The Commission on Revenue Allocation
	2071 Public Service Commission
	2081 Salaries and Remuneration Commission
	2111 Auditor General
	2121 Controller of Budget
	2131 The Commission on Administrative Justice
0800000 National Security	1041 Ministry of Defence
	1281 National Intelligence Service
0900000 Social Protection, Culture	1132 State Department for Sports
and Recreation	1134 State Department for Heritage
	1184 State Department for Labour
	1185 State Department for Social Protection
	1212 State Department for Gender
1000000 Environment Protection,	1107 Ministry of Water and Sanitation
Water And Natural Resources	1108 Ministry of Environment and Forestry
	1167 State Department for Irrigation
	1192 State Department for Mining
	1172 State Department for Willing